

Where is the European household sector in the deleveraging cycle? Angelo Fiorante¹ ECRI Commentary No. 10, 11 May 2012

One of many uncertainties still hanging over Europe's economic recovery in the hostile post-crisis economic environment is how the household sector will cope with the debt reduction being sought. As a decade-long trend of generous credit expansion goes into reverse, deleveraging in the household sector moves forward, but the trend is far from homogeneous across nations. It is expected that household deleveraging will take time and that it will require continued policy support to prevent an abrupt retrenchment from debt, which could obstruct countries' recovery.

In retrospect, we have seen how excessive credit growth can be a powerful predictor of financial crises, even though in most major economic downturns it has been ignored or reacted to too late. Misaligned credit volume increases created either by over-extended monetary policy or by a loose augmentation of credit by the credit multiplier – usually through sophisticated financial innovations – can easily create asset bubbles. Only when the boom turns to bust, which usually starts with a sudden market correction in one or more asset classes, the comprehension of the situation becomes real and the rectification of the highly leveraged economy begins – a process that is far from instantaneous. Europe's debt crisis is just one of many examples of how toxic the consequences can be when countries have too much debt and far too little growth.

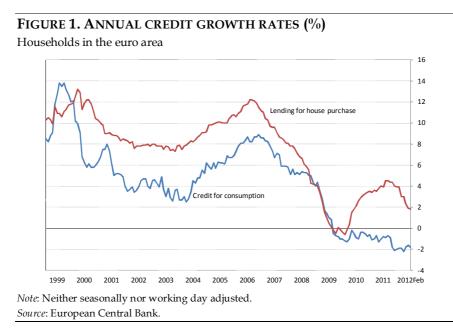
Although financial innovation has increased access to credit, it has also made the credit cycle more volatile. Many observers have traced the emergence of the eurozone debt crisis back to historically low interest rates, declining savings rates and credit bubbles caused by a rapid accumulation of both public and private debt. Latest ECB data show that retail credit growth in the euro area has reversed drastically from pre-crisis levels

¹ ECRI Commentaries provide short analyses of ongoing developments with regard to credit markets in Europe. ECRI researchers as well as external experts contribute to the series. External experts are invited to suggest topics of interest for ECRI Commentaries.

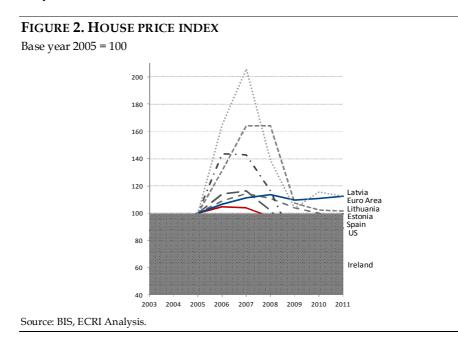
Angelo Fiorante, Research Assistant at the European Credit Research Institute within CEPS in Brussels, gratefully acknowledges comments given by Karel Lannoo, CEO of CEPS and Director of ECRI, and Elina Pyykkö, Researcher at CEPS/ECRI.

Available for free downloading from the ECRI website (http://www.ecri.eu) © ECRI 2011

(Figure 1). At peak level, the annual growth rate of credit for mortgages and consumption stood at 12% and 8%, respectively. Mortgage and consumer credit has been considered as the main drivers of household sector indebtedness.

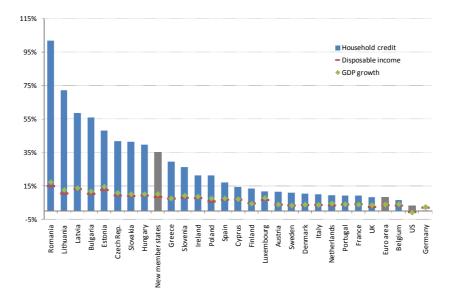


Rising asset prices in the pre-crisis period allowed borrowers to add debt without increasing leverage. However, declines in asset values, such as property prices, has propagated the risk associated with elevated household leverage in the aftermath of the crisis (Figure 2). The borrowing capacity of many households has become significantly constrained by the value declines in collaterals.



There are, however, differences between EU member states to be mentioned when it comes to the build-up of debt. In the run-up to the crisis, the fast-paced growing economies from the Eastern European bloc had double-digit credit growth figures, which allowed them to catch up with Western European countries. Although mature economies from Western Europe had less momentum in growth rates, the retail credit sector still grew a lot faster than the real economy in the run-up to the crisis. The way credit growth has outpaced income and GDP growth has been staggering (Figure 3). In recent years, the effect from the crisis and the abrupt reversal of the credit cycle has made households more prone to improve their balance sheet.

FIGURE 3. CREDIT TO HOUSEHOLDS, DISPOSABLE INCOME AND GDP GROWTH



Compound average growth rate (CAGR) 2000-07 - Nominal terms

Note: Credit to households correspond to the aggregate amount (stock) of consumer credit, housing loans and other loans at the end of the year granted by the resident MFI sector to resident households and NPISHs for housing and consumption purposes. *Source:* European Credit Research Institute (ECRI), 2011 Statistical Package "Lending to households in Europe", Brussels 2011.

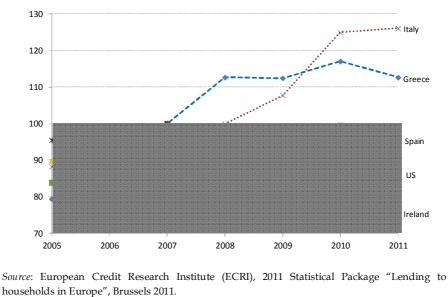
The debt-to-income ratio of households in Ireland has come down from 161% in 2007 to 122% in 2011. Marginal declines are present in Spain and Greece, while Italy continues to sustain its debt-to-income ratio at around 60% (Figure 4). US households have so far responded to the crisis in a more significant manner. The first default-wave of underwater mortgages surely helped to reduce the aggregate debt level of US households, but also ambitious policy measures such as refinancing options and write-downs have played a key role in bringing down the debt level in a more ordinary fashion.

	2005	2006	2007	2008	2009	2010	2011
Greece	49%	57%	61%	69%	69%	72%	69%
Spain	105%	119%	125%	123%	121%	125%	119%
Ireland	145%	158%	161%	144%	150%	146%	122%
Italy	42%	45%	48%	48%	52%	60%	61%
US	121%	125%	127%	120%	120%	114%	109%

FIGURE 4. DEBT-TO-INCOME RATIO

Credit to households relative to disposable income (%)

muex 2007-100	Index	2007	'=100
---------------	-------	------	-------



In Europe, one can observe that the process of household deleveraging has started, albeit hesitantly, in EU member states worst hit by the crisis. Deleveraging is occurring either by an increasing amount of defaulting loans or by debt retirement. Also banks' reluctance to extend credit under these stressed market conditions is contributing to the process. The IMF's Global Financial Stability Report² forecasts a mild recession for the euro area in 2012 as growth continues to be anaemic. If the economic recovery is prolonged, it is only likely that deleveraging will accelerate in the years to come.

Household debt relative to GDP demonstrates a heterogeneous trend in household deleveraging (Figure 5). For example, countries such as Ireland, Iceland, Latvia and Lithuania, whose households accumulated a great part of their outstanding debt during the boom period, have witnessed a pronounced debt retrenchment where deleveraging is being clearly manifested. On the other hand, deleveraging by households in southern

² Global Financial Stability Report, IMF, April 2012

⁽http://www.imf.org/External/Pubs/FT/GFSR/2012/01/index.htm).

European countries, such as Spain, Italy, Portugal and Greece, continues to be sluggish. However, on a standalone basis, it is hard to find consensus regarding how much debt is considered to be sustainable for a single country. Sweden and the Netherlands are a prime example of two countries where deleveraging is still non-existent, despite high levels of household debt. Nonetheless, concern over household over-indebtedness is still relevant. In fact, policy-makers in Sweden imposed an 85% loan-to-value cap on mortgages in October 2010, as a response to its buoyant property market, which has been one of the few where house prices did not adjust downwards during the crisis.

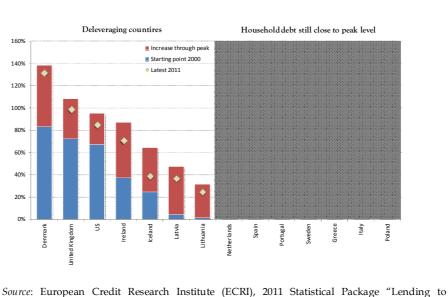


FIGURE 5. HOUSEHOLD DELEVERAGING

Household debt relative to GDP (%)

households in Europe", Brussels 2011.

Historical experience suggests that deleveraging is indeed a slow process and more is likely to come before balance sheets are fully repaired across the household sector in Europe. If debt levels of the household sector would need to come down, opting for an orderly debt reduction that minimises adverse effects to the economy is preferable. Here the Swedish approach for resolving its banking crisis of 1991-93, where household over-indebtedness was central, has been portrayed as a successes story in crisis management, but the exportability of the model is nevertheless questionable.³

The dilemma facing many countries today is that they are in need of economic growth but at the same time they are being weighed down by high debt burdens across numerous sectors. When great parts of the economy are forced into a savage multisector deleveraging process, which is the case for southern European countries, no one

³ Lars Jonung (2009, The Swedish model for resolving the banking crisis of 1991-93. Seven reasons why it was successful. DG ECFIN, European Commission, Brussels (http://ec.europa.eu/economy_finance/publications/publication14098_en.pdf).

is left that can temporarily assume more debt to sustain the economy, as was done in Sweden, where aggressive monetary policy and large government spending supported the economy from a hard landing. It remains clear, however, that the global magnitude of the present financial crisis dictates different rules within a more complex macroeconomic and financial setting compared to the situation when Sweden designed its bank resolution policies. EU policy-makers are therefore facing greater challenges today in restructuring and supporting a global and interlinked financial system. However, much is still to be accomplished politically before a smooth deleveraging process can be ensured across the sectors of the economy. In Europe it is expected that household deleveraging will be a multi-year process that is part of the wider public and financial sector deleveraging, and it will require continued liquidity and policy support to prevent an excessively rough debt retrenchment that could obstruct the recovery path.

European Credit Research Institute

The **EUROPEAN CREDIT RESEARCH INSTITUTE** (ECRI) is an independent research institution devoted to the study of banking and credit. It focuses on institutional, economic and political aspects related to retail finance and credit reporting in Europe but also in non-European countries. ECRI provides expert analysis and academic research for a better understanding of the economic and social impact of credit. We monitor markets and regulatory changes as well as their impact on the national and international level. ECRI was founded in 1999 by the **CENTRE FOR EUROPEAN POLICY STUDIES** (CEPS) together with a consortium of European credit institutions. The institute is a legal entity of CEPS and receives funds from different sources. For further information, visit the website: www.ecri.eu.

ECRI Commentary Series

ECRI Commentaries provide short analyses of ongoing developments with regard to credit markets in Europe. ECRI researchers as well as external experts contribute to the series. External experts are invited to suggest topics of interest for ECRI Commentaries.

ECRI Statistical Package

Since 2003, ECRI has published a highly authoritative, widely cited and complete set of statistics on consumer credit in Europe. This valuable research tool allows users to make meaningful comparisons among all 27 EU member states and with a number of selected non-EU countries, including the US and Canada. For further information, visit the website: www.ecri.eu or contact info@ecri.eu.

The Author

Angelo Fiorante is Research Assistant at the European Credit Research Institute within CEPS in Brussels. He holds a M.Sc. in Finance and a B.Sc. in Business Administration & Economics, both from the Stockholm University School of Business. At ECRI he follows the credit developments in Europe and is also in charge of collecting the statistics for ECRI's flagship publication, the Statistical Package on consumer credit and lending to households.



European Credit Research Institute (ECRI) Place du Congrés 1 B-1000 Brussels, Belgium Tel.: +32-2-2293911 Fax: +32-2-2194151 Email: info@ecri.be Web: www.ecri.eu



Disclaimer: The European Credit Research Institute is a sub-institute of the Centre for European Policy Studies (CEPS). The views expressed in this commentary do not necessarily reflect those of ECRI or CEPS' members.