EUROPEAN COMMISSION DIRECTORATE-GENERAL FOR AGRICULTURE

VI-B-II.1

Legislation relating to crop products and animal nutrition

Document 1663/VI/94 Rev 8 22 April 1998

Guidelines and Criteria for the Preparation and Presentation of Complete Dossiers and of Summary Dossiers for the Inclusion of Active Substances in Annex I of Directive 91/414/EEC (Article 5.3 and 8.2)

(PLANT PROTECTION PRODUCTS)

! . • • • ,

FOREWORD

These guidelines are intended to provide guidance as to the format and presentation of the documentation to be submitted, to applicants wishing to have active substances included in Annex I to Directive 91/414/EEC, as well as to other interested parties wishing to have other information taken into account by the relevant regulatory authorities. The summaries of data and information included in the appendices to these guidelines are intended to be illustrative of the approach to be taken in the preparation of the comprehensive summaries required. The appendices concerned have not been critically examined for their technical content.

The current draft of the guidelines was prepared by the Commission with the benefit of the comments made on earlier drafts, by experts from the competent authorities of the Member States during the course of the European Commission Pilot Project meetings (ECPPM) and the first two rounds of the European Commission Co-ordination (ECCO) meetings organized by the Biologische Bundesanstalt für Land- und Forstwirtschaft (BBA) and the Pesticides Safety Directorate (PSD). In preparing this current draft, the Commission also had the benefit of the comments provided in the context of the Joint EU-OECD Meeting on guidance documents for industry data submissions (dossiers) and country data review reports (monographs), which was held in Dublin on 25 and 26 September 1997. Finally, the Commission had available to it comments provided by ECPA and by GCPF.

In preparing this draft of the guidelines, the current texts of the revised versions of the various chapters of both Annex II and Annex III of the Directive, whether existing in adopted or in draft form, were relied upon¹.

Commission Directive 95/36/EC of 14 July 1995 amending Council Directive 91/414/EEC concerning the placing of plant protection products on the market. OJ No L 172, 22. 7. 1995, p 8

Commission Directive 96/12/EC of 8 March 1996 amending Council Directive 91/414/EEC concerning the placing of plant protection products on the market. OJ No L 65, 15 March 1996, p 20

Commission Directive 96/46/EC of 16 July 1996 amending Council Directive 91/414/EEC concerning the placing of plant protection products on the market. OJ No L 214, 23 August 1996, p 18

Commission Directive 96/68/EC of 21 October 1996 amending Council Directive 91/414/EEC concerning the placing of plant protection products on the market. OJ No L 277, 21 October 1996, p 25

Commission Document 7017/VI/95 - rev 4, 10 June 1996 - Guideline developed within the Standing Committee on Plant Health with regard to the acceptability of data, whether or not performed in accordance with the principles of Good Laboratory Practice (GLP)

Commission Document 7028/VI/95 - rev 2 of 6 January 1997 - Appendix A, Metabolism and distribution in plants

Commission Document 7029/VI/95 - rev 4 of 21 January 1997 - Appendix B, General Recommendations for the design, preparation and realization of residue trials

Commission Document 7030/VI/95 - rev 2 of 6 January 1997 - Appendix F, Metabolism and distribution in domestic animals

Commission Document 7031/VI/95 - rev 3 of 4 March 1996 - Appendix G, Livestock feeding studies

Commission Document 7032/VI/95 - rev 4 of 7 January 1997 - Appendix H, Storage stability of residue samples

Commission Document 7039/VI/95 - of 22 July 1997 - Appendix I, Calculation of maximum residue levels and safety intervals

¹ Commission Directive 93/71/EEC of 27 July 1993 amending Council Directive 91/414/EEC concerning the placing of plant protection products on the market. OJ No L 221, 31. 8. 1993, p 27

Corrigendum to Commission Directive 93/71/EEC of 27 July 1993 amending Council Directive 91/414/EEC concerning the placing of plant protection products on the market. OJ No L 4, 6. 1. 1996, p 16

Commission Directive 94/37/EC of 22 July 1994 amending Council Directive 91/414/EEC concerning the placing of plant protection products on the market. OJ No L 194, 29. 7. 1994, p 65

Commission Directive 94/79/EC of 21 December 1994 amending Council Directive 91/414/EEC concerning the placing of plant protection products on the market. OJ No L 354, 31. 12. 1994, p 16

Corrigendum to Commission Directive 94/79/EC of 21 December 1994 amending Council Directive 91/414/EEC concerning the placing of plant protection products on the market. OJ No L 280, 23. 11. 1995, p 58

Commission Directive 95/35/EC of 14 July 1995 amending Council Directive 91/414/EEC concerning the placing of plant protection products on the market. OJ No L 172, 22. 7. 1995, p 6

Commission Document 7109/VI/94 - rev 6, 14 July 1995 - Guideline developed within the Standing Committee on Plant Health with regard to the applicability of Good Laboratory Practice to data requirements according to Annexes II, Part A, and III, Part A, of Council Directive 91/414/EEC

Commission Document 1607/VI/97 - rev 1 of 22 July 1997 - Guidelines for the generation of data concerning residues as provided in Annex II part A, section 6 and Annex III, part A, section 8 of Directive 91/414/EEC concerning the placing of plant protection products on the market

Commission Document 7524/VI/95 - rev 1 of 7 January 1997 - Appendix C, Testing of plant protection products in rotational crops Commission Document 7525/VI/95 - rev 1 of 16 January 1997 - Appendix D, Comparability, extrapolation, group tolerances and data requirements

Commission Document 7035/VI/95 - rev 4 of 7 January 1997 - Appendix E, Processing studies

Where on particular points of detail, additional or more detailed guidance is required, applicants and other interested parties are advised to contact the designated authority of the Member State to which the documentation is to be submitted. The names and addresses of the designated authorities of the Member States, the contact points in each Member State for the application of Directive 91/414/EEC, the contact points in each designated authority and the Commission to which dossiers for new active substances should be sent and the contact points in each designated authority and the Commission to which dossiers for active substances included in the re-evaluation programme should be sent, are listed in Commission document $1606/VI/95^2$, a document which is updated on a regular basis. The requirements of the various designated authorities with respect to the number of complete and summary dossiers to be submitted for both new and existing active substances are also listed in that document.

These guidelines have been conceived as an opinion of the Commission Services and were elaborated in cooperation with the Member States. Being guidelines, they are not intended to have legally binding effects. Given its nature, this document does not prejudice any measures taken by a Member State or by the Commission in the implementation of the measures concerned, nor any case law produced by the European Court of Justice.

² Commission Document 1606/VI/95, rev 15 of 10 December 1997, Working document - contact points for the application of Directive 91/414/EEC, for the re-evaluation programme for existing active substances, for the evaluation of new active substances, and for the exchange of information according to Article 12

TABLE OF CONTENTS

FOREWORD				i,
1	GENERAL INT	RODUCTION		1
2	DOCUMENTA	TION REQUIRED		4
2.1	Introduction			4
2.2	Individual Docu	ments Required		4
	Document A	(Statement of the context in which the dossier is submitted)		4
	Document B	(Collective dossiers - claim concerning steps taken and documentation)		5
	Document C	(Labels)		5
	Document D-1	(Details of intended uses and conditions of use in the EU)		5
	Document D-2	(List of authorized uses in the EU and actual uses)		5
	Document D-3	(Details_of intended uses and conditions of use for which import tolerances are required)		5 [.]
	Document E-1	(Listing of EU and Member State MRLs)		5
	Document E-2	(Listing of MRLs established in exporting countries and in non-EU OECD countries)		5
	Document F	(Article 8 (2) Notifications)	1	6
	Document G	(Regulatory position (Community legislation) for formulants)		6
	Document H	(Directive 67/548/EEC Safety Data Sheets for formulants)		6
	Document I	(Other available toxicological data on formulants)		6
	Document J	(Confidential information)		6
	Documents K	(Individual test and study reports)		6
	Documents L	(<i>Tier I</i> quality checks for individual tests and studies and reference lists)	-	7
	Documents M	(<i>Tier II</i> summaries and assessments of individual tests and studies and groups of tests and studies)		7

page number

.

••	Documents N	(<i>Tier III</i> overall summary and assessment, conclusions and proposed decision)	9
	Document O	(Completed forms for the checking of dossiers for completeness)	9
2.3	Samples and An	alytical Standards	9
3		MARIES AND OVERALL ASSESSMENTS EQUIREMENTS	10
3.1	Annex II dossier		10
3.1.1	<i>Tier I</i> Quality Cl studies - Annex I	necks - Document L-II (for individual tests and II)	10
3.1.2	<i>Tier II</i> Summary of the Annex II d	- Document M-II (Summary of separate sections lossier)	15
3.2	Annex III dossie	r	17
3.2.1	<i>Tier I</i> Quality Ch studies - Annex I	ecks - Document L-III (for individual tests and II)	17
3.2.2	<i>Tier II</i> Summary of the Annex III	- Document M-III (Summary of separate sections dossier)	22
3.3	<i>Tier III</i> Overall S Dossiers) - Docur	ummary and Assessment (Annex II and III ment N	25
4	CHECKING OF	DOSSIERS FOR COMPLETENESS	. 28
4.1	Introduction		28
4.2	Suggested Approx	ach	28
Figure 1	Dossier structure	and content	8
Table 1	Order in which th by the applicant a	e reasoned statement of the conclusions reached re to be presented	26

.

Appendix 1	Standa	ard terms and Ab	breviations	31
	Part 1	Technical term	ns	31
	Part 2	Organisations	and publications	39
Appendix 2	Prepar	ation (formulatic	on) types and codes	43
Appendix 3	Part 1	Form for use in information)	n reporting details of intended uses (GAP	47
	Part 2	Form for use in	n reporting authorized uses and actual uses	48
	Part 3	Form for use in	n reporting maximum residue limits (MRLs)	49
Appendix 4	Format	for compilation	of Tier I quality checks	51
	Part 1		rt - appropriate for studies conducted in th the test guidelines currently specified	51
		Example 1	acute toxicity - dermal	51
		Example 2	acute toxicity - inhalation	51
		Example 3	sub-chronic toxicity in rats	52
	•	Example 4	sub-chronic toxicity - dogs	52
		Example 5	short-term toxicity to birds	53
		Example 6	effects on soil non-target micro-organisms	53
	Part 2	Detailed report accordance wit	- appropriate for studies not conducted in h the test guidelines currently specified	55
,		Example 1	acute toxicity - percutancous	. 55
		Example 2	short term oral toxicity - 90 day	58
		Example 3	metabolism, distribution and expression of residue in plants	62
		Example 4	aged residue column leaching study	65
Appendix 5	Part 1	Form for use in trials in summa	reporting residues date from individual supervised ry form	69
	Part 2		reporting individual soil dissipation studies n summary form	70

Table of contents

Appendix 6	Format for the listing of test and study reports and other documentation	71
·	Part 1 Listing by Annex II and Annex III point	7,1
	Part 2 Listing by author	79
	Part 3 Listing of test and study reports and published papers not submitted	87
Appendix 7	Format for the compilation of <i>Tier II</i> summaries - Annex II	91
	Part 1 Section 1 : Identity of the Active Substance; Physical and Chemical Properties of the Active Substance; Further Information on the Active Substance; Proposals including Justification of the Proposals for the Classification and Labelling of the Active Substance (Annex II, points 1 to 3 and 10)	91
	Part 2 Section 2 : Analytical methods (Annex II point 4.1 and 4.2)	95
	Part 3 Section 3 : Toxicological and metabolism studies on the active substance (Annex II, point 5)	99
	Part 4 Section 4 : Format for the presentation of residue data in summary form (Annex II, point 6)	127
	Part 5 Section 5 : Fate and behaviour in the environment (Annex II, point 7)	131
Appendix 8	Format for the compilation of <i>Tier II</i> summaries - Annex III	145
	Part 1 Section 1: Identity of the plant protection product; physical, chemical and technical properties of the plant protection product; data on application; further information on the plant protection product; proposals including justification of the proposals for the classification and labelling of the plant protection product; proposals for risk and safety phrases in accordance with Article 16 (1) (g) and (h) and the proposed label	
	(Annex III, points 1 to 4 and 12)	145
	Part 2 Section 3 : Toxicological studies (Annex III, point 7)	157
	Part 3 Section 6 : Ecotoxicological studies (Annex III, point 10)	167
Appendix 9	Format for the listing of end points to be included in the <i>Tier III</i> overall summary and assessment	181
Appendix 10	Format for the compilation of <i>Tier III</i> summaries and overall assessments	197

Table of contents

Appendix 11	Forms	for use in checking dossiers for completeness	213
	Part 1	Evaluation Form 1 - for use in checking that the required supporting documentation has been provided	213
	Part 2	Evaluation Form 2 - for use in checking that the required Annex II and Annex III dossier summaries and an overall assessment, have been provided	215
	Part 3	Evaluation Form 3 - for use in checking that all test and study reports required in accordance with Annex IIA have been provided	217
	Part 4	Evaluation Form 4 - for use in checking that all test and study reports required in accordance with Annex IIIA have been provided	259
	Part 5	Evaluation Form 5 - for use in checking that the <i>Tier I</i> quality checks for individual test and studies are of acceptable quality	309
	Part 6	Listing of the test guidelines specified and the requirements relating to compliance with GLP and GEP for individual Annex IIA tests and studies	313
	Part 7	Listing of the test guidelines specified and the requirements relating to compliance with GLP and GEP for individual Annex IIIA tests and studies	323

· · •

GENERAL INTRODUCTION

The guidance provided and criteria specified, apply to the preparation of complete dossiers and summary dossiers, whether submitted in support of applications for inclusion of active substances in Annex I, or in the context of the review or renewal of any such inclusion.

While requiring standardization in general lay out, subject matter, terminology and units of measurement, applicants nevertheless are required to use expert judgement in preparing the documentation concerned. Within the constraints imposed by the provisions of the Directive, which require the submission of separate Annex II and Annex III dossiers, applicants nevertheless should treat these guidelines as providing a degree of flexibility.

These guidelines and criteria apply to documentation submitted for consideration, whether submitted by applicants, or by other interested parties wishing to submit technical or scientific information, with regard to the potentially dangerous effects of active substances, plant protection products, or their residues, on human or animal health or the environment.

The objective is to achieve standardization, to the extent that is practicable and feasible, of the format and presentation of documentation submitted, with a view to:

- ensuring the quality and consistency of the documentation submitted;
- facilitating efficiency and economy in the use of resources necessary for the preparation of that documentation;
- facilitating applicants in checking the completeness and quality of the documentation prior to its submission;
- facilitating the use of electronic media for the submission, archiving and retrieval of the documentation submitted; and
- facilitating efficiency and economy in the use of resources necessary for its . evaluation.

Notwithstanding the clear need for evaluators, whether toxicologists, chemists or biologists, to assess original study reports and supporting data and information, summaries of the data base submitted are also required (dossier summaries), to facilitate:

- checking for completeness by applicants and by the designated authorities of the Member States;
- evaluation and assessment of the documentation concerned by the Rapporteur Member State concerned;
- evaluation and assessment of the documentation concerned by the committees established or convened by the Commission for that purpose; and
- decision making by the Commission.

Accordingly, those wishing to submit data and information in support of proposals for the inclusion of active substances in Annex I of the Directive, are themselves required to summarize, evaluate and assess the data concerned in the light of the relevant evaluative and decision making criteria. They are also required to make proposals for the decision to be made in the light of their assessment of the data and information concerned, proposals which should be supported with statements as to the rationale used.

1.5

1

1.1

1.2

1.3

1.4

1.6

General Introduction

1

1.7

1.8

1.9

The tiered approach specified for the preparation of dossier summaries in these guidelines is designed to facilitate efficiency in the use of evaluative resources and to facilitate decision making. The approach specified further serves to facilitate efficiency in the use of resources necessary for the preparation of summary dossiers since summaries relating to preparations, when supplemented with relevant efficacy data and information, will also be suitable for submission to the Competent Authorities of the Member States in support of applications for the authorization of the plant protection products concerned.

- 2 -

Forms, developed to facilitate checks to be carried out to ensure that all the necessary information, data and summaries have been included in dossiers submitted and which are to be completed and submitted by applicants, are also intended to be of benefit to applicants for the purposes of checking that all the necessary information, data and summaries have been included in dossiers being prepared for submission.

Standard Units, Terms and Abbreviations:

- Standard Units
- Standard Terms and Standard Abbreviations

the English language version of Standard International Units must be used in reporting and summarizing tests and studies, although other units, if desired or considered relevant, may be used in parentheses ³,

- in the interest of avoiding confusion, standard technical terms and abbreviations as specified in Appendices 1 and 2, must be used - these Appendices will be further developed as required. Where terms and abbreviations not listed are used, a concise explanation of each such term or abbreviation should be provided in the text when it is used for the first time. In addition, a listing of all such additional terms and abbreviations should be provided as an Annex to each relevant summary document.

1.10

Hard copies of complete and summary dossiers, should be submitted. In addition, applicants should provide information in a suitable electronic form in accordance with the requirements of the relevant designated authority - applicants are advised to discuss the approach they propose using with the designated authority of the Member State to which they propose making application. A number of options are available for the electronic submission of information. Of the two options described here under, the first is the minimum considered acceptable, the second option being the preferred approach:

- Option 1 the summary dossier, which contains the summary and assessment information and supporting documentation, but not the test and study reports, should be provided in a suitable word processor, and where appropriate, spreadsheet format, saved on disc;
- Option 2 the entire dossier, including test and study reports, individual animal data, historical control data, other relevant data and information, as well as the summary and assessment information and supporting documentation, should be provided using the CADDY electronic dossier interchange and archiving format,

³ Particular attention is drawn to the requirement to use metric units - *e.g.* in the case of application rates, kg active substance/ha; content of active substance in formulations, g/kg or g/l; content of residues, mg/kg; doses in feeding studies, mg/kg body weight.

1

which utilizes CD-ROM technology. The CADDY system allows submission of study reports as image files and has provision for the summary dossier to be included on the CD-ROM in the form of word processor/spreadsheet files, as appropriate. Further information on CADDY can be obtained from -

Dr Jürgen Wenzelburger Geschäftsbereich Pflanzenschut Entwicklung Registrierstrategie Landwirtschaftszentrum Monheim Alfred-Nobel Straβe 50 D-51368 Leverkusen Germany Telefax number: +.49.2173.38 33 23 email: hans.juergen.wenzelburger@bayer-ag.de

and by means of the GCPF server at the following internet address -

http://www.gcpf.org/

Through the use of CADDY, savings in the costs of assembling, transporting, handling and storing complete dossiers will accrue to both applicants and the designated authorities of the Member States.

Regardless of the option chosen, applicants are encouraged, where possible, to present information in tabular form (*e.g.* GAP Tables (Documents D1 and D2), MRL lists (Documents E1 and E2), reference lists). Separate items of information such as the names of authors should be allocated to separate cell columns. A row should be allocated to each entry. Alternatively a spreadsheet format can be used. The recommended approach is intended to facilitate the subsequent manipulation of the information provided by the designated authority of the Member State to which application is made.

1.11

The requirements of the various designated authorities with respect to the number of complete and summary dossiers to be submitted for both new and existing active substances are listed in Commission document $1606/VI/95^2$. Since that document is subject to regular updating, applicants are advised to ensure that they consult the currently valid version.

2 **DOCUMENTATION REQUIRED**

2.1 Introduction

- 2.1.1 The summary documentation to be prepared and submitted, should allow a comprehensive understanding of the application and facilitate evaluation and decision making with respect to:
 - the criteria specified in Articles 4 and 5 of the Directive 91/414/EEC, as appropriate;
 - the criteria and guidelines for evaluation and decision making with respect to the inclusion of active substances in Annex I, where they exist; and
 - to the extent that they are relevant, the evaluative and decision making criteria specified in Annex VI;

notwithstanding the clear need for reference to the individual study reports and the detailed data (*e.g.* data on relevant variables for individual animals), during the course of evaluating the data base concerned.

2.1.2 Whether the application involves a proposal for the inclusion of an active substance in Annex I, or to vary the conditions of any such inclusion, or relates to the renewal of any such inclusion, the applicant's objective should be to produce summaries and assessments which, accurately reflect the conclusions that can be derived from the data and information submitted and includes a proposal, prepared by the applicant, for the decision to be taken by the Commission on the advice of the Standing Committee on Plant Health, in accordance with Article 6 of the Directive of 1991.

2.2 Individual Documents Required

The documentation required comprises a number of separate elements and should include, in the following order:

Document A a statement of the context in which the dossier is submitted -

- first inclusion of a new active substance in Annex I,
- first inclusion of an existing active substance in Annex I,
- modification or removal of conditions or restrictions associated with the inclusion of an active substance included in Annex I,
- special review of the inclusion of an active substance in Annex I, where indications exist suggesting that the conditions of inclusion are no longer satisfied, or
- routine review anticipating expiry of the period for which the active substance was included in Annex I (*i.e.* following expiry of the period of inclusion in Annex I);

2.2 Documentation Required - Individual Documents Required

- **Document B** where in the context of Article 8 (2) of Directive 91/414/EEC and Commission Regulations made pursuant to that Article, there is an obligation on notifiers of particular existing active substances to *take all reasonable steps to present collectively the dossiers* concerned and, where it is not possible to so present the dossiers -
 - a claim that all reasonable steps were taken to present the dossiers collectively, and
 - documentation to justify the claim made;
- **Document C** where requested, copies of existing or proposed label(s) and where relevant leaflets (see Article 16 (2) of the Directive) for each of the preparations for which an Annex III dossier is submitted and in addition, labels and leaflets relevant to the uses on the basis of which import tolerances are supported or proposed. Where relevant, a translation of the texts of labels and leaflets submitted;
- **Document D-1** details of the intended uses (uses that are being supported by the applicant, for which data have been provided or for which data are to be provided by a specified date) and conditions of use (GAPs), on both food and feed crops and on non food and feed crops in the territory of the EU, supported in relation to the proposed inclusion of the active substance in Annex I (Document D-1) - the information concerned should be provided using forms as set out in Part 1 of Appendix 3. Uses which are not yet authorized should be identified by means of an asterisk or footnote;
- **Document D-2** for existing active substances, a list of current authorized uses in EU Member States and an indication of whether, or not, actually used (Document D-2) the information concerned should be provided using forms as set out in Part 2 of Appendix 3. The listing provided should include those uses which are currently authorized but which are not being supported by the applicant. The information provided with respect to actual use, should identify those authorizations that are not currently availed of (some uses or all uses), and further should describe those instances where the rate and manner of use in practice is more restrictive than is provided for in the existing authorization (*e.g.* authorized uses of a plant protection product for which the product is not currently commercialized; uses for which the maximum authorized application rate is seldom if ever availed of);
- **Document D-3** details of the intended uses (uses that are being supported by the applicant, for which data have been provided or for which data are to be provided by a specified date) and conditions of use (GAPs), on both food and feed crops which are imported in significant quantities into the territory of the EU and for which import tolerances are required (Document D-3) the information concerned should be provided using forms as set out in Part 1 of Appendix 3;
- **Document E-1** where they exist, a listing of EU MRLs established for the active substance, where relevant a listing of MRLs established by Member States and a listing of MRLs established by the CAC or proposed by the CCPR, together with the associated residue definitions, should be provided (Document E-1) using forms as set out in Part 3 of Appendix 3;
- **Document E-2** where an import tolerance is required, a listing of the MRLs established for the active substance in countries that export the plants and plant products concerned and in addition, where relevant, a listing of MRLs and import tolerances established in non-EU OECD countries, together with the associated residue definitions, should be provided (Document E-2) using forms as set out in Part 3 of Appendix 3;

2.2 Documentation Required - Individual Documents Required

- **Document F** where relevant, in the case of existing active substances, a copy of each notification submitted to the Commission in the context of the programme of work undertaken for the examination of existing active substances pursuant to Article 8 (2) of the Directive;
- Documentsunless a dossier in accordance with Annex II is submitted for every formulant included in the
preparation (ingredient other than active substance), the following -
- **Document G** a statement as to whether the substance is permitted in food, animal feeding stuffs, medicines or cosmetics in accordance with Community legislation,
- **Document H** a copy of the safety data sheet prepared in accordance with Directive 67/548/EEC, and
- **Document I** where requested, other available toxicological and environmental data;
- **Document J** where relevant and desired, a statement to indicate the data and information involving industrial and commercial secrets for which confidentiality is requested, in accordance with Article 14 of Directive 91/414/EEC. To facilitate the secure handling of such information, it should be included in a separate file, where it is feasible to do so (*e.g.* details of manufacturing processes, detailed specifications of active substance and preparations and individual medical records). The file should be identified as containing industrial and commercial secrets. Where applicants wish to have data and information involving industrial and commercial secrets treated as confidential, applicants should -
 - taking account of the provisions of Article 14 of Directive 91/414/EEC and of Council Directive 90/313/EEC of 7 June 1990 on the freedom of access to information on the environment, provide a listing of the data and information for which confidentiality is requested, clearly cross-referenced, for each item, to the relevant test and study reports, as well as to the dossier summaries and supporting documentation submitted - the listing should be included in the file referred to above,
 - for each item listed, provide a justification for the claim that it is, or constitutes, an industrial and commercial secret the justifications should be included in the file referred to above, and
 - highlight other items of information for which confidentiality is requested, in relevant study reports, dossier summaries and supporting documentation (e.g. identity of test laboratories);

Document K-II individual test and study reports in accordance with the requirements specified in Annex II **Document K-III** and in Annex III (Figure 1) -

• although Article 6.2 of the Directive provides that an Annex III dossier for at least one preparation be submitted, in order to ensure that the Annex I inclusion, in principle, embraces all uses that are being supported, thereby facilitating authorization of preparations containing the active substance by Member States for all such uses, the number of preparations for which an Annex III dossier is submitted should be sufficient to reflect the types of formulations and applications envisaged, as well as worst case scenarios for operator, worker and environmental exposure,

- 6 -

Documentation Required - Individual Documents Required

2.2

since in accordance with Article 5.1 of Directive 91/414/EEC, it is necessary that the impact of residues, consequent on application consistent with good plant protection practice, on human and animal health be assessed, and since, it is not required that Annex III dossiers for all relevant preparations be submitted, all residue studies necessary to assess the exposure of humans and animals to residues resulting from uses which are being supported should be provided as part of the Annex II dossier, thereby facilitating the establishment or review of maximum pesticide residue levels (MRLs), as appropriate, and

- 7 -

- since in accordance with Article 5.1 of Directive 91/414/EEC, for the purposes of the inclusion of an active substance in Annex I, the consideration of efficacy or of unacceptable effects on plants or plant products, does not arise, Annex III dossiers submitted need not include efficacy study reports see also subparagraph 3.1.2 (ii). However, in the case of applications for the inclusion of new active substances in Annex I, it is envisaged that an application will simultaneously be made for the authorization of a plant protection product containing the active substance. In such cases a complete overview of efficacy to be used in the context of the consideration of the possible authorization of the plant protection product concerned, but not for the consideration of the possible inclusion of the active substance in Annex I is required as part of the relevant Annex III dossier summary. Such overviews should be prepared in accordance with the appropriate guidelines⁴.
- **Documents** L - N a summary, evaluation and assessment of the Annex II and each Annex III dossier, prepared in accordance with the tiered structure described here under, and presented graphically in Figure 1, to include -

Document L-II (<i>Tier I</i>) Document L-III Document L (reference lists)	• for the individual tests and studies submitted, reports as to their quality, prepared by or on behalf of the applicant, together with a list of the test, study reports and documents submitted - see also paragraphs 3.1.1 and 3.2.1
	paragraphs 3.1.1 and 3.2.1,

Document M-II Document M-III

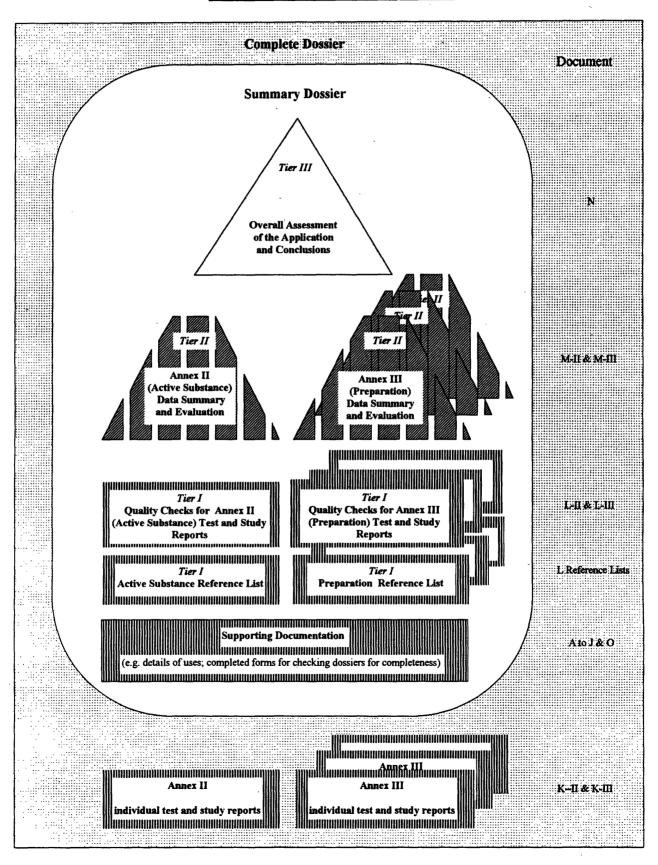
(Tier II)

- a summary and assessment of the individual tests and studies and groups of tests and studies, as appropriate, in the light of relevant evaluative and decision making criteria see also paragraphs 3.1.2 and 3.2.2,
 - where relevant, to include an evaluation, cross referenced to the supporting documentary evidence, of the relevance of particular studies conducted regionally (*e.g.* residue data), to the agricultural, plant health and environmental (including climatic) conditions of other regions, together with the rationale for extrapolations proposed,

⁴ Commission Document 7600/VI/95, rev 6 of 14 July 1997, Guidelines and criteria for the preparation and presentation of data concerning efficacy as provided in Annex III, parts A and B, section 6 of Directive 91/414/EEC concerning the placing of plant protection products on the market (biological assessment dossier)

Figure 1

DOSSIER STRUCTURE AND CONTENT



- 9 -

2.2Documentation Required - Individual Documents Required2.3- Samples and Analytical Standards

Document N (Tier III)
 an overall summary and assessment of the application in the light of relevant evaluative and decision making criteria, the conclusions reached by the applicant on the basis of the data and information submitted, together with a statement of the proposed conditions and restrictions to be associated with any inclusion of the active substance in Annex I, supported with the rationale for the proposals made - see also paragraphs 3.3.1 to 3.3.5, and

Document 0 a completed set of the forms for the checking of dossiers for completeness (evaluation forms 1, 2, 3, and 4 - see paragraphs 4.1 to 4.2.4).

2.3 Samples and Analytical Standards

Where requested, a sample of each active substance as manufactured and which complies with the specification(s) submitted, together with analytical standards for each component included in the proposed residue definition and of analytical standards for inactive isomers and impurities of toxicological or environmental concern present in significant quantities in the active substance as manufactured, should be provided.

3.1 Annex II dossier

3.1.1

3

Tier I - Document L-II - Checks as to the acceptability of the quality of individual Annex II test and study reports

- (i) The dossier summary should, in principle, include a report as to the acceptability of the quality of each individual test and study submitted to address each point of Annex II. Those reports should be assembled in six Sections as specified in subparagraph (xv). Within those Sections, or Sub-Sections, the sequence set out in the relevant part of Annex II, should be followed, ensuring that each point of Annex II is addressed.
- (ii) The *Tier I* checks as to the acceptability of the quality of individual test and study reports to be submitted are intended to facilitate efficiency in the use of the resources available to the competent authorities of the Member States for the evaluation of dossiers (scientific secretariats and specialist evaluators). In particular they are intended to facilitate the checking of dossiers as to completeness and format, checks to ensure compliance with the principles of GLP/GEP, as appropriate and, checks relating to the suitability of test methods used. Except as specified hereunder for supervised residue trials and for soil dissipation studies (subparagraphs viii and ix), a summary of the findings or experimental results obtained, should not be included in *Tier I*.
- (iii) In the case of testing as to the physical and chemical properties of active substances and by way of exception, it is not necessary that reports as to the quality of individual tests be provided. Details of the methodologies used should be provided in the *Tier II* summary (see paragraph 3.1.2) and instances of non compliance with or, of divergence or omissions from the requirements relating to the principles of GLP or GEP, as appropriate, should be indicated and be justified for each individual test or study.
- (iv) Where the test methods used were those currently specified, and where the tests or studies concerned were conducted in accordance with the principles of GLP/GEP, as appropriate, *Tier 1* checks as to the acceptability of the quality of individual test and study reports should take the following form (examples are provided in Part 1 of Appendix 4):
 - 1.1 the Annex II point addressed,
 - 1.2 a description of the type of test or study;
 - 2 reference point (location) of the report in the dossier (e.g. section 3, Annex IIA point 5.2.1 /01);
 - 3.1 the names of the authors,
 - 3.2 the title of the test or study report,
 - 3.3 the owner of the report,
 - 3.4 an indication as to whether it is a published or unpublished report,
 - 3.5 the report number,
 - 3.6 the date of the report;
 - 4.1 the name and address of the testing facility.
 - 4.2 the laboratory report/project number;
 - 5 the dates of commencement and completion of experimental work;
 - 6.1 the identity of the test substance or material (ISO common name, batch number and degree of purity),

- 6.2 an explicit reference to the relevant specification of composition of the test substance or material;
- 7.1 the identity of the test guideline used,
- 7.2 where test guidelines provide choice as to the method to be used, a reasoned instification for the method used.
- 7.3 where deviations from the test guidelines specified are employed, a description of and reasoned justification for the deviations;
- 8 confirmation that the principles of GLP or GEP, as appropriate, were complied with in the event of non-compliance a description of the degree of non-compliance and a justification for non-compliance.
- (v) For tests and studies for which the test methods used were not those currently specified (*i.e.* studies conducted in accordance with test guidelines which have been replaced or were never accepted), a more detailed approach is necessary in which each of the following points should be addressed in the *Tier 1* checks as to the acceptability of the quality of individual test and study reports where a particular heading is not relevant, the reason that it is not relevant should be stated:
 - 1.1 the Annex II point addressed,
 - 1.2 a description of the type of test or study;
 - 2 reference point (location) of the report in the dossier (e.g. section 3, Annex IIA point 5.2.2 /01);
 - 3.1 the names of the authors,
 - 3.2 the title of the test or study report,
 - 3.3 the owner of the report,
 - 3.4 an indication as to whether it is a published or unpublished report,
 - 3.5 the report number,
 - 3.6 the date of the report;
 - 4.1 the name and address of the testing facility,
 - 4.2 the laboratory report/project number;
 - 5.1 the dates of commencement and completion of experimental work,
 - 5.2 a statement of the objectives of the test or study;
 - 6.1 the identity of the test substance or material (ISO common name, batch number and degree of purity),
 - 6.2 an explicit reference to the relevant specification of composition of the test substance or material,
 - 6.3 where available, data relevant to the storage stability of the test substance or material,
 - 6.4 where relevant and available, data as to the stability of the test substance or material in the dosing vehicle,
 - 6.5 where relevant and available, data as to the homogeneity of the test substance or material in the dosing or testing vehicle,
 - 6.6 where data relating to the stability or homogeneity of the test substance is not available (*e.g.* certain older studies), a justification of the scientific validity of the study,
 - 6.7 where relevant, information as to the physical form of the test substance or material,
 - 6.8 full details of the composition of any dosing vehicles or solvents used;

- 12 -

- 7.1 the identity of the test method used,
- 7.2 where not a method specified in Annex II, a reasoned justification for the choice of method used in terms of its scientific validity and comparability with the method specified in Annex II,
- 7.3 on request, a copy of the method full details of methods used which are unlikely to be accessible to competent authority of the Member State to which the dossier is submitted, should be attached to the study or test report,
- 7.4 where test guidelines provide choice as to the method to be used, a reasoned justification for the method used,
- 7.5 where deviations from the test guidelines specified, or from other methods used, are employed, a description of and reasoned justification for the deviations;
- 8.1 where relevant, an indication as to whether, or not, the test or study has been conducted by a laboratory certified as to its competence to conduct the test or study in compliance with the principles of GLP,
- 8.2 where relevant, the certifying authority,
- 8.3 where applicable, an indication as to whether, or not, the principles of GLP have been complied with,
- 8.4 where relevant, a justification for non compliance with the principles of GLP;
- 9.1 where relevant, a clear statement that the requirements of points 2.2 and 2.3 of the introduction to Annex II to Directive 93/71/EEC have been complied with Good Experimental Practice (GEP),
- 9.2 where the requirements of points 2.2 and 2.3 of the introduction to Annex II to Directive 93/71/EEC apply, whether conducted by an official or an officially recognized testing facility or organization,
- 9.3 where relevant, a justification for non compliance with the requirements of points 2.2 and 2.3 of the introduction to Annex II to Directive 93/71/EEC;
- 10 a description of the test system;
- 11 the identity of any statistical and other techniques applied to the data to aid interpretation, together with adequate documentation thereof and a justification for the use of the technique selected where non standard techniques are used;
- 12.1 where reference to published papers is made in *Tier 1* quality checks, the bibliographic references concerned.
- 12.2 copies of the papers concerned; and
- 13 where reference to unpublished data is made in *Tier 1* quality checks (*e.g.* historical control data on strains of test animals) a summary of such data.
- (vi) A number of specimens of *Tier I* checks as to the acceptability of the quality of individual test and study reports for Annex II studies, conducted in accordance with test guidelines other than those specified, are contained in Part 2 of Appendix 4.
- (vii) It is not necessary that *Tier I* checks as to acceptability of the quality of reports be provided for reports relating to analytical methods, regardless of whether the methods concerned relate to residues analysis, analysis of active substance as manufactured or analysis of

formulations. Details of the methods of analysis concerned should be provided in the *Tier II* summary and evaluation (see paragraph 3.1.2 viii and Appendix 7, Part 2).

(viii) By way of further exception to the general rule, summaries of individual supervised residue trials submitted in accordance with Annex II, point 6.3 (*Residue trials*), rather than checks as to the acceptability of the quality of individual study reports, should be provided. For the purposes of compiling such *Tier I* summaries, the forms as contained in Part 1 of Appendix 5, should be used. Trials data relevant to all GAPs for which Community MRLs exist or are proposed, should be included. Where an import tolerance is required, trials data relevant to all GAPs for which the import tolerance is required must also be included. The forms concerned should be grouped by crops and within crops by the country in which trials were conducted.

(ix) A similar approach should be taken with respect to soil dissipation studies (Annex II, point 7.1.1.2.2. In preparing *Tier I* summaries of soil dissipation studies, the forms as contained in Part 2 of Appendix 5, should be used.

- (x) The final part of *Tier I* of the summary dossier should comprise a listing of all test and study reports, test guidelines, and published papers, submitted as part of the dossier and a separate listing of all test and study reports, test guidelines, and published papers, not submitted as part of the dossier, of which the applicant is aware and which are relevant to the regulatory decision proposed (*i.e.* those that address relevant end-points). It is to be noted that applicants are obliged to submit all relevant information of which they are aware concerning potentially dangerous effects, not just a reference to such reports and papers.
- (xi) In preparing the listing, applicants should conduct a detailed literature search expert judgement is required to determine the nature and extent of the search to be conducted. The date on which the reference list was compiled, the identity of the data bases searched, the date range established for the purposes of the search (*e.g.* abstracts dated earlier than 1980 not requested), the language constraints, if any, imposed and the key words used for the purposes of the literature search, should be indicated.
- (xii) The listing of test and study reports, test guidelines, and published papers submitted as part of the complete dossier, should cover each section of the dossier separately. References which relate to more than one section should be listed in each relevant section. Within sections, for each Annex II point, and where appropriate, sub-point, the list should be arranged alphabetically by author. Where for a particular author there is more than one report or paper, they should be listed in chronological order, with the most recent report or paper listed last. In cases where for a particular author, more than one reference is listed for any one year, the references should be distinguished by inserting letters after the year *i.e.* a, b, c, etc., as appropriate. For each test and study report, an indication should be provided as to whether or not it is published and as to whether or not it was conducted in compliance with the principles of GLP or the requirements of points 2.2 and 2.3 of the introduction to Annex II to Directive 93/71/EEC, as appropriate. The listing of individual test and study reports should be annotated to indicate their owner and to indicate whether or not data protection is claimed in accordance with the requirements of Article 13 (3) (d) of the Directive. Before decisions to include particular active substances in Annex I are made, applicants may be required, where appropriate, to certify that the studies for which they have claimed data protection, were not submitted to the designated authorities of any of the Member States (including those of Austria, Finland and Sweden) in support of an authorization decision. A suggested format for the presentation of the listings of test and study reports, test guidelines, and published papers submitted is contained in Part 1 of Appendix 6. In order to facilitate the subsequent manipulation of the reference list by the designated authority to which it is submitted, the listing should be compiled using a word processing table function, using a separate row for each reference.

- 14 -

- (xiii) A second version of the listing of test and study reports, test guidelines, and published papers, submitted as part of the complete dossier, which should again cover each section of the dossier separately, but in which the tests and studies are listed alphabetically by author and for individual authors, in chronological order, should be provided. A suggested format for the presentation of the second listing of test and study reports, test guidelines, and published papers submitted is contained in Part 2 of Appendix 6. In order to facilitate the subsequent manipulation of the reference list by the designated authority to which it is submitted, the listing should be compiled using a word processing table function, using a separate row for each reference.
- (xiv) In the case of test and study reports and published papers not submitted, a separate listing of such documents, arranged alphabetically by author, should be provided at the end of each section. A suggested format for the presentation of the listings of test and study reports and published papers not submitted is contained in Part 3 of Appendix 6. In order to facilitate the subsequent manipulation of the reference list by the designated authority to which it is submitted, the listing should be compiled using a word processing table function, using a separate row for each reference.
- (xv) The separate sections for which a listing of test and study reports, test guidelines, and published papers is required are as follows:
 - Section 1 Identity of the active substance (Annex II, Point 1),
 - Physical and chemical properties of the active substance (Annex II, Point 2),
 - Further information on the active substance (Annex II, Point 3), and
 - Proposals including justification for the proposals for the classification and labelling of the active substance (Annex II, Point 10);
 - Section 2 Analytical methods, (Annex II, Points 4.1 and 4.2);
 Section 3 Toxicological and metabolism studies on the active substance (Annex II, Point 5);
 Section 4 Residues in or on treated products, food or feed (Annex II, Point 6);
 Section 5 Fate and behaviour in the environment (Annex II, Point 7); and
 Section 6 Ecotoxicological studies on the active substance (Annex II, Point 8).

3.1.2 Dossier Summaries and Overall Assessments - Detailed Requirements - Annex II Dossier - Tier II - Document M-II

3.1.2 Tier II - Document M-II - Annex II dossier summary and assessment

- (i) The *Tier II* summary should contain six sections such that it contains a discussion and interpretation of the results of all Annex II tests and studies and within each section, the conclusions reached. The six sections, which broadly correspond to the main headings of Annex II, are those specified in paragraph 3.1.1 (xv).
- (ii) In accordance with Article 5.1 (b) of Directive 91/414/EEC, for the purposes of the inclusion of an active substance in Annex I, the consideration of efficacy or of unacceptable effects on plants or plant products, does not arise. It therefore is neither necessary nor appropriate that the *Tier II* summary include such information.
- (iii) The *Tier II* summary should be confined to and rely only on that data and information contained in the Annex II dossier provided. If desired, a reference to corresponding Annex III summaries can be included.
- (iv) In the case of non submission of particular studies, full justifications should be provided.
- (v) Where the principles of GLP or the requirements of points 2.2 and 2.3 of the introduction to Annex II to Directive 93/71/EEC have not been followed, or where the methodologies used were not those prescribed in Annex II or, where there were deviations from the methods prescribed or other methods used, a justification of the overall quality and scientific validity of the test or study reported should be provided.
- (vi) As a general rule, a concise but comprehensive summary of each individual test and study should be included. Each summary should include the following elements, as appropriate:
 - the reference number of the test or study;
 - the appropriate test or study reference (e.g. Casida et al 1979);
 - the test guideline and method used;
 - relevant GLP/GEP information;
 - a brief description of the methodology used;
 - a concise tabular presentation of the findings with supporting text, in which the significance of results obtained, effects and observations reported, are highlighted; and
 - conclusions reached (to be highlighted):
- (vii) By way of exception to the general rule, in the case of certain parts of the dossier such as that relating to the physical and chemical properties of the active substance, and that relating to residue trials (supervised residue trials) a tabular approach to the presentation of the data may be appropriate, while in the case of metabolism studies (animals, plants and soil) and soil dissipation studies, it may be more convenient to provide summaries of groups of tests and studies. In the case of supervised residues trials data, it is necessary that, where relevant, a clear statement be included to indicate the differences, if any, in the data base included in comparison to that presented by the applicant to the JMPR for the purposes of the elaboration of CAC MRLs.

- (viii) Examples of parts of an Annex II *Tier II* summary are provided in Appendix 7 Part 1 contains the suggested format for that part of a *Tier II* summary which relates to the *physical and chemical properties of the active substance*, Part 2 contains the suggested format for part of a *Tier II* summary relating to *analytical methods*, while Part 3 contains an example of part of a *Tier II* summary relating to *toxicological and metabolism studies*. Part 4 of Appendix 7 contains suggestions for the format to be used for the presentation of residue data in summary form the suggested approach is based on that recommended in the JMPR Manual for FAO Panel Members⁵. An example of part of a *Tier II* summary relating to fate and behaviour in the environment (fate and behaviour in soil), is provided in Part 5 of Appendix 7.
- (ix) For each of the six sections of the *Tier II* summary, it is particularly important that the concluding element for each point and the concluding element of sub-sections and sections, highlight the parameters of relevance to decision making, and include the rationale relied on for the conclusions reached in the light of the weight of evidence provided by the data reported.
- (x) Where relevant, an evaluation, cross referenced to the supporting documentary evidence, of the relevance of particular studies conducted regionally (*e.g.* residue data), to the agricultural, plant health and environmental (including climatic) conditions of other regions, together with the rationale for extrapolations proposed, should be included.
- (xi) Within each section and sub-section, having regard to the data provided, it is necessary that each decision making point be highlighted, having regard to:
 - the weight of the evidence available extent, quality and consistency of the data;
 - the criteria specified in Article 5 of Directive 91/414/EEC;
 - the criteria and guidelines for evaluation and decision making with respect to the inclusion of active substances in Annex I, where they exist; and
 - to the extent that they are relevant, the evaluative and decision making criteria specified in Annex VI.

⁵ Pesticide residues in food - 1994. Report of the Joint Meeting of the FAO Panel of Experts on Pesticide Residues in Food and the Environment and the WHO Expert Group on Pesticide Residues. FAO Plant Production and Protection Paper 127.

- 17 -

3.2.1 Dossier Summaries and Overall Assessments - Detailed Requirements - Annex III Dossier - Tier I - Document L-III

3.2 Annex III dossier

3.2.1

Tier I - Document L-III - Checks as to the acceptability of the quality of individual Annex III test and study reports

- The dossier summary should, in principle, include a report as to the acceptability of the quality of each individual test and study submitted to address each point of Annex III. Those reports should be compiled in seven Sections as specified in subparagraph (xvi). Within those Sections, or Sub-Sections, the sequence set out in the relevant part of Annex III, should be followed, ensuring that each point of Annex III is addressed.
- (ii) Although Article 6.2 of the Directive provides that an Annex III dossier for at least one preparation be submitted, in order to ensure that the Annex I inclusion embraces all uses that are being supported, thereby facilitating authorization of preparations containing the active substance by Member States for all such uses, the number of preparations for which an Annex III dossier is submitted should be sufficient to reflect the types of formulations and applications envisaged, as well as worst case scenarios for operator, worker and environmental exposure.
- (iii) The *Tier I* checks as to the acceptability of the quality of individual test and study reports to be submitted are intended to facilitate efficiency in the use of the resources available to the competent authorities of the Member States for the evaluation of dossiers (scientific secretariats and specialist evaluators). In particular they are intended to facilitate the checking of dossiers as to completeness and format, checks to ensure compliance with the principles of GLP/GEP, as appropriate and, checks relating to the suitability of test methods used. Except as specified hereunder for supervised residue trials and for soil dissipation studies (subparagraphs ix and x), a summary of the findings or experimental results obtained, should not be included in *Tier I*.
- (iv) In the case of testing as to the physical, chemical and technical properties of plant protection products and by way of exception, it is not necessary that reports as to the quality of individual tests be provided. Details of the methodologies used should be provided in the *Tier II* summary (see paragraph 3.2.2) and instances of non compliance with or, of divergence or omissions from the requirements relating to the principles of GLP or GEP, as appropriate, should be indicated and be justified for each individual test or study.
- (v) Where the test methods used were those currently specified, and where the tests or studies concerned were conducted in accordance with the principles of GLP/GEP, as appropriate, *Tier 1* checks as to the acceptability of the quality of individual test and study reports should take the following form (examples are provided in Part 1 of Appendix 4):
 - 1.1 the Annex III point addressed,
 - 1.2 a description of the type of test or study;
 - 2 reference point (location) of the report in the dossier (e.g. section 3, Annex IIIA point 7.1.4 /01);
 - 3.1 the names of the authors,
 - 3.2 the title of the test or study report,
 - 3.3 the owner of the report,
 - 3.4 an indication as to whether it is a published or unpublished report,
 - 3.5 the report number,
 - 3.6 the date of the report;
 - 4.1 the name and address of the testing facility,
 - 4.2 the laboratory report/project number;

5 the dates of commencement and completion of experimental work;

- 18 -

- 6.1 the identity of the test substance or material (brand name, batch number and degree of purity),
- 6.2 an explicit reference to the relevant specification of composition of the test substance or material;
- 7.1 the identity of the test guideline used,
- 7.2 where test guidelines provide choice as to the method to be used, a reasoned justification for the method used;
- 7.3 where deviations from the test guidelines specified are employed, a description of and reasoned justification for the deviations;

8 confirmation that the principles of GLP or GEP, as appropriate, were complied with - in the event of non-compliance a description of the degree of non-compliance and a justification for non-compliance.

(vi) For tests and studies for which the test methods used were not those currently specified (*i.e.* studies conducted in accordance with test guidelines which have been replaced or were never accepted), a more detailed approach is necessary in which each of the following points should be addressed in the *Tier 1* checks as to the acceptability of the quality of individual test and study reports - where a particular heading is not relevant, the reason that it is not relevant should be stated:

1.1 the Annex III point addressed,

1.2 a description of the type of test or study;

- 2 reference point (location) of the report in the dossier (e.g. section 3, Annex IIIA, point 7.1.4 /01);
- 3.1 the names of the authors,
- 3.2 the title of the test or study report,
- 3.3 the owner of the report,
- 3.4 an indication as to whether it is a published or unpublished report,
- 3.5 the report number,
- 3.6 the date of the report;
- 4.1 the name and address of the testing facility,
- 4.2 the laboratory report/project number;
- 5.1 the dates of commencement and completion of experimental work,
- 5.2 a statement of the objectives of the test or study;
- 6.1 the identity of the test substance or material (brand name, batch number and degree of purity),
- 6.2 an explicit reference to the relevant specification of composition of the test substance or material,
- 6.3 where available, data relevant to the storage stability of the test substance or material,
- 6.4 where relevant and available, data as to the stability of the test substance or material in the dosing vehicle,
- 6.5 where relevant and available, data as to the homogeneity of the test substance or material in the dosing or testing vehicle,

where data relating to the stability or homogeneity of the test substance is 6.6 not available (e.g. certain older studies), a justification of the scientific validity of the study. where relevant, information as to the physical form of the test substance or material, 6.7 full details of the composition of any dosing vehicles or solvents used; 6.8 7.1 the identity of the test method used, 7.2 where not a method specified in Annex III, a reasoned justification for the choice of method used in terms of its scientific validity and comparability with the method specified in Annex III, on request, a copy of the method - full details of methods used which are 7.3 unlikely to be accessible to competent authority of the Member State to which the dossier is submitted, should be attached to the study or test report. 7.4 where test guidelines provide choice as to the method to be used, a reasoned iustification for the method used. 7.5 where deviations from the test guidelines specified, or from other methods used, are employed, a description of and reasoned justification for the deviations; 8.1 where relevant, an indication as to whether, or not, the test or study has been conducted by a laboratory certified as to its competence to conduct the test or study in compliance with the principles of GLP, 8.2 where relevant, the certifying authority, 8.3 where applicable, an indication as to whether, or not, the principles of GLP have been complied with. where relevant, a justification for non compliance with the principles of 8.4 GLP: 9.1 where relevant, a clear statement that the requirements of points 2.2 and 2.3 of the introduction to Annex II to Directive 93/71/EEC have been complied with - Good Experimental Practice (GEP), where the requirements of points 2.2 and 2.3 of the introduction to Annex 9.2 II to Directive 93/71/EEC apply, whether conducted by an official or an officially recognized testing facility or organization, 9.3 where relevant, a justification for non compliance with the requirements of points 2.2 and 2.3 of the introduction to Annex II to Directive 93/71/EEC; 10 a description of the test system; 11 the identity of any statistical and other techniques applied to the data to aid interpretation, together with adequate documentation thereof and a justification for the use of the technique selected where non standard techniques are used; 12.1 where reference to published papers is made in Tier I quality checks, the bibliographic references concerned. 12.2 copies of the papers concerned; and where reference to unpublished data is made in Tier I quality checks (e.g. historical 13 control data on strains of test animals) a summary of such data.

3.2.1 Dossier Summaries and Overall Assessments - Detailed Requirements - Annex III Dossier - Tier I - Document L-III

3.2.1 Dossier Summaries and Overall Assessments - Detailed Requirements - Annex III Dossier - Tier I - Document L-III

- (vii) The suggested format for the presentation of *Tier 1* checks as to the acceptability of the quality of individual test and study reports for Annex III tests and studies is the same as that for Annex II tests and studies, as presented in Part 2 of Appendix 4.
- (viii) It is not necessary that *Tier I* checks as to acceptability of the quality of reports be provided for reports relating to analytical methods, regardless of whether the methods concerned relate to residues analysis, or analysis of formulations.
- (ix) By way of further exception to the general rule, summaries of individual supervised residue trials submitted in accordance with Annex III, point 8.1 (*Residue trials*), rather than checks as to the acceptability of the quality of individual study reports, should be provided. For the purposes of compiling such *Tier I* summaries, the forms as contained in Part 1 of Appendix 5, should be used. Trials data relevant to all GAPs for which Community MRLs exist or are proposed, should be included, except where the information concerned has already been provided as part of the relevant to all GAPs for which the import tolerance is required, trials data relevant to all GAPs for which the import tolerance is required must be included, except where the information concerned has already been provided as part of the relevant to all GAPs for which the import tolerance is required must be included, except where the information concerned has already been provided as part of the relevant to all GAPs for which the import tolerance is required must be included, except where the information concerned has already been provided as part of the relevant to all GAPs for which the import tolerance is required must be included, except where the information concerned has already been provided as part of the relevant Annex II dossier. The forms concerned should be grouped by crops and within crops by the country in which trials were conducted.
- (x) A similar approach should be taken with respect to soil dissipation studies (Annex III, point 9.1.1.2). In preparing *Tier I* summaries of soil dissipation studies, the forms as contained in Part 2 of Appendix 5, should be used.
- (xi) The final part of *Tier I* of the summary dossier should comprise a listing of all test and study reports, test guidelines, and published papers, submitted as part of the dossier and a separate listing of all test and study reports, test guidelines, and published papers, not submitted as part of the dossier, of which the applicant is aware and which are relevant to the regulatory decision proposed (*i.e.* those that address relevant end-points). It is to be noted that applicants are obliged to submit all relevant information of which they are aware concerning potentially dangerous effects, not just a reference to such reports and papers.
- (xii) In preparing the listing, applicants should conduct a detailed literature search expert judgement is required to determine the nature and extent of the search to be conducted. The date on which the reference list was compiled, the identity of the data bases searched, the date range established for the purposes of the search (*e.g.* abstracts dated earlier than 1980 not requested), the language constraints, if any, imposed and the key words used for the purposes of the literature search, should be indicated.
- (xiii) The listing of test and study reports, test guidelines, and published papers submitted as part of the complete dossier, should cover each section of the dossier separately. References which relate to more than one section should be listed in each relevant section. Within sections, for each Annex III point, and where appropriate, sub-point, the list should be arranged alphabetically by author. Where for a particular author there is more than one report or paper, they should be listed in chronological order, with the most recent report or paper listed last. In cases where for a particular author, more than one reference is listed for any one year, the references should be distinguished by inserting letters after the year *i.e.* a, b, c, *etc.*, as appropriate. For each test and study report, an indication should be provided as to whether or not it is published and as to whether or not it was conducted in compliance with

⁶ In the case of applications for the inclusion of existing active substances in Annex I, it is envisaged that residue studies relevant to all existing and proposed critical GAPs which are being supported will be provided as part of the Annex II dossier. For new active substances, the Annex II dossier will contain residue studies relevant to the critical GAPs then identified. Annex III dossiers submitted after inclusion of the active substance in Annex I, in the context of the authorization of particular preparations, should contain residue studies relevant to all additional uses proposed.

the principles of GLP or the requirements of points 2.2 and 2.3 of the introduction to Annex II to Directive 93/71/EEC, as appropriate. The listing of individual test and study reports should be annotated to indicate their owner. Before decisions to include particular active substances in Annex I are made, applicants may be required, where appropriate, to certify that the studies for which they have claimed data protection, were not submitted to the designated authorities of any of the Member States (including those of Austria, Finland and Sweden) in support of an authorization decision. A suggested format for the presentation of the listings of test and study reports, test guidelines, and published papers submitted is contained in Part 1 of Appendix 6. In order to facilitate the subsequent manipulation of the reference list by the designated authority to which it is submitted, the listing should be compiled using a word processing table function, using a separate row for each reference.

- (xiv) A second version of the listing of test and study reports, test guidelines, and published papers, submitted as part of the complete dossier, which should again cover each section of the dossier separately, but in which the tests and studies are listed alphabetically by author and for individual authors, in chronological order, should be provided. A suggested format for the presentation of the second listing of test and study reports, test guidelines, and published papers submitted is contained in Part 2 of Appendix 6. In order to facilitate the subsequent manipulation of the reference list by the designated authority to which it is submitted, the listing should be compiled using a word processing table function, using a separate row for each reference.
- (xv) In the case of test and study reports and published papers not submitted, a separate listing of such documents, arranged alphabetically by author, should be provided at the end of each section. A suggested format for the presentation of the listings of test and study reports and published papers not submitted is contained in Part 3 of Appendix 6. In order to facilitate the subsequent manipulation of the reference list by the designated authority to which it is submitted, the listing should be compiled using a word processing table function, using a separate row for each reference.
- (xvi) The separate sections for which a listing of test and study reports, test guidelines, and published papers is required are as follows:

Section 1 • Identity of the plant protection product (Annex III, Point 1),

- Physical, chemical and technical properties of the plant protection product (Annex III, Point 2),
- Data on application (Annex III, Point 3),
- Further information on the plant protection product (Annex III, Point 4),
- Proposals including justification for the classification and labelling proposed (Annex III, Point 12.3), and
- Proposals for risk and safety phrases in accordance with Article 16(1) (g) and (h) and proposed label (Annex III, Point 12.4);
- Section 2 Analytical methods (Annex III, Points 5.1 and 5.2);

Section 3 Toxicological studies (Annex III, Point 7);

3.2.1 Dossier Summaries and Overall Assessments - Detailed Requirements - Annex III Dossier - Tier I - Document L-III 3.2.2 - Tier II - Document M-III

Section 4	Residues in or on treated products, food or feed (Annex III, Points 8 and 12.2);
Section 5	Fate and behaviour in the environment (Annex III, Point 9); and
Section 6	Ecotoxicological studies (Annex III, Point 10).
Section 7	Efficacy data (Annex III, Point 6).

3.2.2

Tier II - Document M-III - Annex III dossier summary and assessment

- (i) *Tier II* summaries should contain seven sections such that it contains a discussion and interpretation of the results of all Annex III tests and studies and within each section, the conclusions reached. The seven sections, which broadly correspond to the main headings of Annex III, are those listed in paragraph 3.2.1 (xvi).
- (ii) Since in accordance with Article 5.1 (b) of Directive 91/414/EEC, for the purposes of the inclusion of an active substance in Annex I, the consideration of efficacy or of unacceptable effects on plants or plant products, does not arise, summaries of such data are not required (see also subparagraph 3.1.2 (ii)). It therefore is neither necessary or appropriate *Tier 11* summaries include such information. However, where application is made for the authorization of a plant protection product, the Annex III dossier submitted must contain relevant efficacy test and study reports, summaries and overviews. In such cases, the *Tier 11* summary and assessment of efficacy which should be presented as Section 7 of the *Tier 11* summary and assessment, will be used by the relevant designated authority for the purposes of its examination of the application for the authorization of any proposed Annex I inclusion of an active substance contained in it. *Tier 11* summaries and assessments of efficacy data should be prepared in accordance with the appropriate guidelines⁷.
- (iii) *Tier II* summaries, which should consist of a discussion and interpretation of the results of the tests and studies contained in the Annex III dossier, for the purposes of that discussion and interpretation, should draw on data and information contained in the relevant Annex II dossier(s).
- (iv) In the case of non submission of particular studies, full justifications should be provided.
- (v) Where the principles of GLP or the requirements of points 2.2 and 2.3 of the introduction to Annex II to Directive 93/71/EEC have not been followed, or where the methodologies used were not those prescribed in Annex III or, where there were deviations from the methods prescribed or other methods used, a justification of the overall quality and scientific validity of the test or study reported should be provided.

⁷ See footnote 4 on page 7

- 23 -

3.2.2 Dossier Summaries and Overall Assessments - Detailed Requirements - Annex III Dossier - Tier II - Document M-III

- (vi) As a general rule, a concise but comprehensive summary of each individual test and study should be included. Each summary should include the following elements, as appropriate:
 - the reference number of the test or study;
 - the appropriate test or study reference (e.g. Casida et al 1979);
 - the test guideline and method used;
 - relevant GLP/GEP information;
 - a brief description of the methodology used;
 - a concise tabular presentation of the findings with supporting text in which the significance of results obtained, effects and observations reported, are highlighted; and
 - conclusions reached (to be highlighted);
- (vii) By way of exception to the general rule, in the case of certain parts of the dossier such as Section 1 and that relating to *residue trials* (supervised residue trials), a tabular approach to the presentation of the data may be appropriate, while in the case of metabolism studies (animals, plants and soil) and soil dissipation studies, it may be more convenient to provide summaries of groups of tests and studies. In the case of supervised residues trials data, it is necessary that, where relevant, a clear statement be included to indicate the differences, if any, in the data base included in comparison to that presented by the applicant to the JMPR for the purposes of the elaboration of CAC MRLs.
- (viii) Examples of parts of an Annex III *Tier II* summary are provided in Appendix 8:
 - Part 1 contains an example of that part of a *Tier II* summary which relates to the identity of the plant protection product; physical, chemical and technical properties of the plant protection product; data on application; and further information on the plant protection product;
 - Part 2 contains an example of a *Tier II* summary relating to *toxicological studies*; and
 - Part 3 contains an example of a *Tier II* summary relating to *ecotoxicological* studies.
- (ix) The format described in Part 4 of Appendix 7 is that proposed for the presentation of residue data in summary form the suggested approach is based on that recommended in the JMPR Manual for FAO Panel Members⁸.
- (x) For each of the seven Sections of the *Tier II* summary, it is particularly important that the concluding element for each point and the concluding element of sub-sections and sections, highlight the parameters of relevance to decision making, and include the rationale relied on for the conclusions reached in the light of the weight of evidence provided by the data reported.

⁸ See footnote 5, page 16

- 24 -

- (xi) Where relevant, an evaluation, cross referenced to the supporting documentary evidence, of the relevance of particular studies conducted regionally (*e.g.* rate of degradation in soil), to the agricultural, plant health and environmental (including climatic) conditions of other regions, together with the rationale for extrapolations proposed, should be included.
- (xii) Within each section and sub-section, having regard to the data provided, it is necessary that each decision making point be highlighted, having regard to:
 - the weight of the evidence available extent, quality and consistency of the data;
 - the criteria specified in Article 5 of Directive 91/414/EEC;
 - the criteria and guidelines for evaluation and decision making with respect to the inclusion of active substances in Annex I, where they exist; and
 - to the extent relevant, the evaluative and decision making criteria specified in Annex VI.

3.3	Dossier Summaries and Overal	Assessments - Overall Summary	and Assessment	- Annex II + III - Tier III
				- Document N

3.3 Overall Summary and Assessment (Annex II and III Dossiers) - Tier III - Document N

- 3.3.1 This, the final evaluation level, should involve an integration of the results obtained and conclusions drawn on the basis of the Annex II and Annex III tests, studies and information provided. The order in which the various elements should be presented is indicated in Table 1.
- 3.3.2 The *Tier III* overall summary and assessment should contain a concise summary of the data base presented in the Annex II and Annex III dossiers. That summary should be supported with a detailed statement of the applicant's overall assessment of the dossier, and should contain a reasoned statement of the conclusions which the applicant believes should be reached on the basis of the data and information provided, having regard to:
 - the weight of the evidence available the extent, quality and consistency of the data;
 - the criteria specified in Article 5 of Directive 91/414/EEC;
 - the criteria and guidelines for evaluation and decision making with respect to the inclusion of active substances in Annex I, where they exist; and
 - to the extent that they are relevant, the evaluative and decision making criteria specified in Annex VI.
- 3.3.3 The *Tier III* overall summary and assessment prepared, should where relevant, include a diagrammatic representation of the metabolic pathway(s) for the active substance in animals, plants, soil and water. The molecular structure of the active substance and its metabolites, degradation and reaction products should be shown. Major pathways should be distinguishable from minor pathways, which in turn should be distinguishable from possible or suspected pathways.
- 3.3.4 The assessment of the data base provided, should establish the rationale for the envisaged Annex I entry. It is especially important that the overall assessment of the data base prepared include proposals relating to the conditions and restrictions to be associated with any inclusion of the active substance in Annex I, together with a detailed justification for the proposals made. A listing of all end points which are used in or are relevant to the proposed decision should be appended to the *Tier 111* overall summary and assessment. In order to ensure a consistent approach in preparing the listing of end points, the format provided in Appendix 9 should be used.
- 3.3.5 An example of a *Tier III* summary and overall assessment for an active substance is provided in Appendix 10.

Table 1.		Order in which the reasoned statement of the conclusions reached by the applicant are to be presented
Chapter	1	The active substance, its properties, uses, proposed classification and labelling
	1.1	Identity
	1.2	Physical and chemical properties
	1.3	Details of uses and further information
	1.4	Classification and labelling
Chapter	2	Methods of analysis
	2.1	for analysis of the active substance as manufactured
	2.2	for formulation analysis
	2.3	for residue analysis
Chapter	3	Impact on human and animal health
·	3.1	Effects having relevance to human and animal health arising from exposure to the active substance or to impurities contained in the active substance or to their transformation products
	3.2	ADI
	3.3	ARfD (acute reference dose)
	3.4	AOEL
	3.5	Drinking water limit
	3.6	Impact on human or animal health arising from exposure to the active substance or to impurities contained in it
Chapter	4	Residues
	4.1	Definition of the residue relevant to MRLs
	4.2	Residues relevant to consumer safety
	4.3	Residues relevant to worker safety
	4.4	proposed EU MRLs and compliance with existing EU MRLs
	4.5	proposed EU import tolerances and compliance with existing EU MRLs
	4.6	basis for differences, if any, in conclusions reached having regard to established or proposed CAC MRLs
Chapter	5	Fate and behaviour in the environment
	5.1	Definition of the residue relevant to the environment
	5.2	Fate and behaviour in soil
	5.3	Fate and behaviour in water
	5.4	Fate and behaviour in air

- 26 -

		· · · · · ·	- Document N O
Table 1.		(Continued)	v
Chapter	6	Effects on non-target species	
	6.1	Effects on terrestrial vertebrates	
•	6.2	Effects on aquatic species	
	6.3	Effects on bees and other arthropod species	
	6.4	Effects on earthworms and other soil macro-organisms	
	6.5	Effects on soil micro-organisms	
	6.6	Effects on other non-target organisms (flora and fauna)	
	6.7	Effects on biological methods of sewage treatment	
Final Cha	pter	Overall conclusions	
		Proposed decision	
		Further information to be submitted	

3.3 Dossier Summaries and Overall Assessments - Overall Summary and Assessment - Annex II + III - Tier III - Document N O Checking Dossiers for Completeness - Document O

CHECKING OF DOSSIERS FOR COMPLETENESS

4.1 Introduction

The guidance and forms provided herewith, are for use in checking dossiers for completeness, whether such dossiers are to be submitted in support of applications for inclusion of existing or new active substances in Annex I, and regardless of whether the dossiers have been submitted in the context of the review or renewal of any such inclusion. It is intended that the forms be completed by applicants and be submitted as part of the application for inclusion of an active substance in Annex I (Document O).

4.2 Suggested Approach

4.2.1

4

4

- The nature and extent of the check for completeness should be such that it is confirmed that:
 - (i) all the required supporting documentation has been included (Documents A to J);
 - (ii) the Annex II and Annex III *Tier I* checks as to the acceptability of individual test and study reports, the *Tier II* dossier summaries and assessments and the *Tier III* overall summary and assessment, have been included;
 - (iii) all test and study reports required in accordance with the requirements of Annex II (Documents K-II) or, in the case of particular test and study reports, either a justification for non provision, or an undertaking to provide them at a future specified date, have been provided; and
 - (iv) all test and study reports required in accordance with the requirements of Annex III (Documents K-III) or, in the case of particular test and study reports, either a justification for non provision, or an undertaking to provide them at a future specified date, have been provided.
 - Specimen forms for use in checking dossiers for completeness are provided in Appendix 11:

Part 1	Evaluation Form 1		for use in checking that the required supporting documentation has been provided;
Part 2	Evaluation Form 2	-	for use in checking that the required Annex II and Annex III dossier summaries and an overall assessment, have been provided;
Part 3	Evaluation Form 3	-	for use in checking that all test and study reports required in accordance with Annex II have been provided, and
Part 4	Evaluation Form 4	-	for use in checking that all test and study reports required in accordance with Annex III have been provided.

4.2.3

4.2.2

A completed set of evaluation forms 1, 2, 3 and 4 (Document O - hard copy and diskette) must accompany each dossier submitted. The completed forms will be used by the competent authority of the Member State concerned in conducting its initial evaluation of the dossier to check it for completeness.

- 28 -

4.2.4

Although it is not necessary that completed forms be submitted, forms and supporting documentation for use in checking the acceptability of the quality of individual test and study reports, are also provided in Appendix 11 -

Part 5 Evaluation Form 5 -

for use in checking that the *Tier I* quality checks for individual test and study reports conducted in accordance with test methods other than those currently specified, are themselves of acceptable quality.

Part 6 Listing of the test guidelines specified and the requirements relating to compliance with GLP and GEP for individual Annex IIA tests and studies, and

Part 7 Listing of the test guidelines specified and the requirements relating to compliance with GLP and GEP for individual Annex IIIA tests and studies.

APPENDIX 1

STANDARD TERMS AND ABBREVIATIONS

Part 1 Technical Terms

Α	ampere
ACh	acetylcholine
AChE	acetylcholinesterase
ADI	acceptable daily intake
ADP	adenosine diphosphate
AE	acid equivalent
AFID	alkali flame-ionization detector or detection
A/G	albumin/globulin ratio
ai	active ingredient
ALD ₅₀	approximate median lethal dose, 50%
ALT	alanine aminotransferase (SGPT)
AOEL	acceptable operator exposure level
AMD	automatic multiple development
ANOVA	analysis of variance
AP	alkaline phosphatase
approx	approximate
ARC	anticipated residue contribution
ARfD	acute reference dose
as	active substance
AST	aspartate aminotransferase (SGOT)
ASV	air saturation value
ATP	adenosine triphosphate
BĊF	bioconcentration factor
bfa	body fluid assay
BOD	biological oxygen demand
bp	boiling point
BSAF	biota-sediment accumulation factor
BSE	bovine spongiform encephalopathie
BSP	bromosulfophthalein
Bt	bacillus thuringiensis
Bti	bacillus thuringiensis israelensis
Btk	bacillus thuringiensis kurstaki
Btt	bacillus thuringiensis tenebrionis
BUN	blood urea nitrogen
bw	body weight
с	centi- $(x \ 10^{-2})$
°C	degree Celsius (centigrade)
CA	controlled atmosphere
CAD	computer aided design
CADDY	computer aided dossier and data supply (an electronic dossier interchange and archiving format)
ad	•
cd	candela
CDA	controlled drop(let) application
cDNA	complementary DNA
CEC	cation exchange capacity
cf	confer, compare to
CFU	colony forming units

Appendix 1	Standard Terms and Abbreviations
ChE	cholinesterase
CI	confidence interval
CL	confidence limits
cm	centimetre
CNS	central nervous system
COD	chemical oxygen demand
CPK	creatinine phosphatase
	coefficient of variation
cv	
Cv	ceiling value
CXL	Codex Maximum Residue Limit (Codex MRL)
d	day
DES	diethylstilboestrol
DFR	dislodgeable foliar residue
DMSO	dimethylsulfoxide
DNA	deoxyribonucleic Acid
dna	designated national authority
DO	dissolved oxygen
DOC	dissolved organic carbon
dpi	days pot inoculation
DRES	dietary risk evaluation system
DT ₅₀	period required for 50 percent dissipation (define method of estimation)
DT ₉₀	period required for 90 percent dissipation (define method of estimation)
dw	dry weight
DWQG	drinking water quality guidelines
3	decadic molar extinction coefficient
EC ₅₀	median effective concentration
ECD	electron capture detector
ECU	European currency unit
ED ₅₀	median effective dose
EDI	estimated daily intake
ELISA	enzyme linked immunosorbent assay
e-mail	electronic mail
EMDI	estimated maximum daily intake
EPMA	electron probe micro analysis
ERC	environmentally relevant concentration
ERL	extraneous residue limit
F	field
Fo	parental generation
F ₁	filial generation, first
\mathbf{F}_2	filial generation, second
FIA	fluorescence immuno assay
FID	flame ionization detector
FOB	functional observation battery
fp	freezing point
FPD	flame photometric detector
FPLC	fast protein liquid chromatography
g	gram
Ğ	glasshouse
GAP	good agricultural practice
GC	gas chromatography
GC-EC	gas chromatography with electron capture detector

- 32 -

.•

٠

1.	· · · · · · · · · · · · · · · · · · ·
GC-FID	gas chromatography with flame ionization detector
GC-MS	gas chromatography-mass spectrometry
GC-MSD	gas chromatography with mass-selective detection
GEP	good experimental practice
GFP	good field practice
GGT	gamma glutamyl transferase
GI	gastro-intestinal
GIT	gastro-intestinal tract
GL	guideline level
GLC	gas liquid chromatography
GLP	good laboratory practice
GM	geometric mean
GMO	genetically modified organism
GMM	genetically modified micro-organism
GPC	gel-permeation chromatography
GPPP	good plant protection practice
GPS	global positioning system
GSH	glutathion
GV	granulosevirus
、 、	•
h	hour(s)
Н	Henry's Law constant (calculated as a unitless value) (see also K)
ha	hectare
Hb	haemoglobin
HCG	human chorionic gonadotropin
Hct	haematocrit
HDT	highest dose tested
hL	hectolitre
HEED	high energy electron diffraction
HID	helium ionization detector
HPAEC	high performance anion exchange chromatography
HPLC	high pressure liquid chromatography or high performance liquid chromatography
HPLC-MS	high pressure liquid chromatography - mass spectrometry
HPPLC	high pressure planar liquid chromatography
HPTLC	high performance thin layer chromatography
HRGC	high resolution gas chromatography
Hs	Shannon-Weaver index
Ht	haematocrit
	·
Ι	indoor
I ₅₀	inhibitory dose, 50%
IC ₅₀	median immobilization concentration or median inhibitory concentration ⁹
ICM	integrated crop management
ID	ionization detector
IEDI	international estimated daily intake
IGR	insect growth regulator
im	intramuscular
inh	inhalation
ip	intraperitoneal
IPM	integrated pest management
IR	infrared
ISBN	international standard book number
ISSN	international standard serial number
iv	intravenous

° The first time the abbreviation is used in a document, it should be defined (using a footnote to do so)

Appendix 1	Standard Terms and Abbreviations
IVF	in vitro fertilization
k	kilo
К	Kelvin or Henry's Law constant (in atmospheres per cubic meter per mole) (see also H) 9
K _{ads}	adsorption constant
K _{des}	apparent desorption coefficient
K _{oc}	organic carbon adsorption coefficient
Kom	organic matter adsorption coefficient
kg	kilogram
L	litre
LAN	local area network
LASER	light amplification by stimulated emission of radiation
LBC	loosely bound capacity
LC	liquid chromatography
LC-MS	liquid chromatography- mass spectrometry
LC_{50}	lethal concentration, median
LCA	life cycle analysis
LC _{Lo}	lethal concentration low
LC-MS-MS	liquid chromatography with tandem mass spectrometry
LD ₅₀	lethal dose, median; dosis letalis media
	lethal dose low
LDH LOAEC	lactate dehydrogenase lowest observable adverse effect concentration
LOAEL	lowest observable adverse effect level
LOALL	limit of detection
LOEC	lowest observable effect concentration
LOEL	lowest observable effect level
LOQ	limit of quantification (determination)
LPLC	low pressure liquid chromatography
LSC	liquid scintillation counting or counter
LSD	least squared denominator multiple range test
LSS	liquid scintillation spectrometry
LT	lethal threshold
m	metre
М	molar
μ m	micrometer (micron)
MC	moisture content
MCH	mean corpuscular haemoglobin
MCHC	mean corpuscular haemoglobin concentration
MCV	mean corpuscular volume
MDL	method detection limit
MFO	mixed function oxidase
μg	microgram
mg	milligram
MHC	moisture holding capacity
min	minute(s)
mL	millilitre
MLT	median lethal time
MLD	minimum lethal dose
mm	millimetre
mo	month(s)
mol	Mole(s)
MOS	margin of safety

,

•

Appendix 1	Standard Terms and Abbreviations
 mp	melting point
MRE	maximum residue expected
MRL	maximum residue level or limit
mRNA	messenger ribonucleic acid
MS	
MSDS	mass spectrometry
MSDS	material safety data sheet maximum tolerated dose
MID	maximum toterated dose
n	normal (defining isomeric configuration) or number of observations ⁹
NAEL	no adverse effect level
nd	not detected
NEDI	national estimated daily intake
NEL	no effect level
NERL	no effect residue level
ng	nanogram
nm	nanometer
NMR	nuclear magnetic resonance
no	number
NOAEC	no observed adverse effect concentration
NOAEL	no observed adverse effect level
NOEC	no observed effect concentration
NOED	no observed effect dose
NOEL	no observed effect level
NOIS	notice of intent to suspend
NPD	nitrogen-phosphorus detector or detection
NPV	nuclear polyhedrosis virus
NR	not reported
NTE	neurotoxic target esterase
OC	organic carbon content
OCR	optical character recognition
ODP	ozone-depleting potential
ODS	ozone-depleting substances
OM	organic matter content
ор	organophosphorous pesticide
Ра	Passal
PAD	pascal pulsed emperemetric detection
2-PAM	pulsed amperometric detection 2-pralidoxime
	•
pc PC	paper chromatography
PCV	personal computer
	haematocrit (packed corpuscular volume)
PEC	predicted environmental concentration
PECA	predicted environmental concentration in air
PECs	predicted environmental concentration in soil
PEC _{sw}	predicted environmental concentration in surface water
PEC _{GW}	predicted environmental concentration in ground water
PED	plasma-emissions-detector
pH	pH-value
PHED	pesticide handler's exposure data
PHI	pre-harvest interval
PIC	prior informed consent
pic	phage inhibitory capacity
PIXE	proton induced X-ray emission
pKa	negative logarithm (to the base 10) of the dissociation constant)

RECpredicted no effect concentration by mouth partition coefficient between n-octanol and waterWpartition coefficient between n-octanol and waterDPpersistent organic pollutantsbparts per billion (10 -9)Epersonal protective equipmentmparts per million (10 -6)pplant protection productqparts per quadrillion (10 -24)tparts per trillion (10 -12)PphenolsulfophthaleinTprothrombin timeLpractical residue limit prothrombin time	
by mouth partition coefficient between n-octanol and water persistent organic pollutants b parts per billion (10 ⁻⁹) E personal protective equipment m parts per million (10 ⁻⁶) p plant protection product q parts per quadrillion (10 ⁻²⁴) t parts per trillion (10 ⁻¹²) P phenolsulfophthalein I prothrombin time L practical residue limit prothrombin time	
wpartition coefficient between n-octanol and waterDPpersistent organic pollutantsbparts per billion (10 -9)Epersonal protective equipmentmparts per million (10 -6)pplant protection productqparts per quadrillion (10 -24)tparts per trillion (10 -12)PphenolsulfophthaleinTprothrombin timeLpractical residue limit prothrombin time	
DPpersistent organic pollutantsbparts per billion (10 -9)Epersonal protective equipmentmparts per million (10 -6)pplant protection productqparts per quadrillion (10 -24)tparts per trillion (10 -12)PphenolsulfophthaleinTprothrombin timeLpractical residue limitprothrombin time	
bparts per billion (10 -9)Epersonal protective equipmentmparts per million (10 -6)pplant protection productqparts per quadrillion (10 -24)tparts per trillion (10 -12)PphenolsulfophthaleinTprothrombin timeLpractical residue limitprothrombin time	
Epersonal protective equipmentmparts per million (10 -6)pplant protection productqparts per quadrillion (10 -24)tparts per trillion (10 -12)PphenolsulfophthaleinTprothrombin timeLpractical residue limitprothrombin time	
mparts per million (10 ⁻⁶)pplant protection productqparts per quadrillion (10 ⁻²⁴)tparts per trillion (10 ⁻¹²)PphenolsulfophthaleinTprothrombin timeLpractical residue limitprothrombin time	
pplant protection productqparts per quadrillion (10 -24)tparts per trillion (10 -12)PphenolsulfophthaleinTprothrombin timeLpractical residue limitprothrombin time	
qparts per quadrillion (10 -24)tparts per trillion (10 -12)PphenolsulfophthaleinTprothrombin timeLpractical residue limitroothrombin time	
tparts per trillion (10 ⁻¹²)PphenolsulfophthaleinTprothrombin timeLpractical residue limitprothrombin time	
P phenolsulfophthalein I prothrombin time L practical residue limit prothrombin time prothrombin time	
L practical residue limit prothrombin time	
prothrombin time	
-	
DI provisional tolerable daily intake	
T partial thromboplastin time	
• •	
SAR quantitative structure-activity relationship	
correlation coefficient	
coefficient of determination	
C réd blood cell	
I restricted entry interval	
retardation factor	
D reference dose	
relative humidity	
50 median residual lifetime	
IA ribonucleic acid	
reversed phase	
n rotations per minute	•
NA ribosomal ribonucleic acid	
T relative retention time	
D relative standard deviation	
second	
C strong adsorption capacity	
P serum alkaline phosphatase	
R structure/activity relationship	
LC shallow bed liquid chromatography	
subcutaneous	
sister chromatid exchange	
standard deviation	
standard error	
M standard error of the mean	
P standard evaluation procedure	
safety factor	
C supercritical fluid chromatography	
E supercritical fluid extraction	
AS secondary ion mass spectroscopy	
P standard operating procedures	
species (only after a generic name)	
E solid phase extraction	
F specific pathogen free	
subspecies	
square	

•

SSD sulphur specific detector SSMS spark source mass spectrometry STEL short term exposure limit **STMR** supervised trials median residue t tonne (metric ton) half-life (define method of estimation) t1/5 T₃ tri-iodothyroxine T₄ thyroxine TADI temporary acceptable daily intake TBC tightly bound capacity TCD thermal conductivity detector TCLo toxic concentration. low TID thermionic detector, alkali flame detector TDLo toxic dose low TDR time domain reflectrometry TER toxicity exposure ration TER toxicity exposure ration for initial exposure TERST toxicity exposure ration following repeated exposure TERLT toxicity exposure ration following chronic exposure tert tertiary (in a chemical name) TEP typical end-use product TGGE temperature gradient gel electrophoresis TIFF tag image file format TLC thin layer chromatography Tlm median tolerance limit TLV threshold limit value TMDI theoretical maximum daily intake TMRC theoretical maximum residue contribution TMRL temporary maximum residue limit TOC total organic carbon Tremcard Transport emergency card tRNA transfer ribonucleic acid TSH thyroid stimulating hormone (thyrotropin) TWA time weighted average UDS unscheduled DNA synthesis UF uncertainty factor (safety factor) ULV ultra low volume UV ultraviolet v/v volume ratio (volume per volume) WBC white blood cell week wk wt weight weight per volume w/v ww wet weight w/w weight per weight

XRFA X-ray fluorescence analysis

yr

year

Appendix 1	Standard Terms and Abbreviations
**	
<	less than
≤	less than or equal to

less than or equal to
greater than

> ≥ greater than or equal to

Standard Terms and Abbreviations

Part 2 Organisations and Publications

ACPA ASTM	American Crop Protection Association American Society for Testing and Materials
BA	Biological Abstracts (Philadelphia)
BART	Beneficial Arthropod Registration Testing Group
СА	Chemical Abstracts
CAB	Centre for Agriculture and Biosciences International
CAC	Codex Alimentarius Commission
CAS	Chemical Abstracts Service
CCFAC	Codex Committee on Food Additives and Contaminants
CCGP	Codex Committee on General Principles
CCPR CCRVDF	Codex Committee on Pesticide Residues Codex Committee on Residues of Veterinary Drugs in Food
CE	Council of Europe
CIPAC	Collaborative International Pesticides Analytical Council Ltd
COREPER	Comite des Representants Permanents
EC	European Commission
ECB	European Chemical Bureau
ECCA	European Crop Care Association
ECDIN	Environmental Chemicals Data and Information Network of the European Communities
ECDIS	European Environmental Chemicals Data and Information System
ECE	Economic Commission for Europe
ECETOC ECLO	European Chemical Industry Ecology and Toxicology Centre Emergency Centre for Locust Operations
ECMWF	European Centre for Medium Range Weather Forecasting
ECPA	European Crop Protection Association
EDEXIM	European Database on Export and Import of Dangerous Chemicals
EHC (number)	Environmental Health Criteria (number)
EINECS	European Inventory of Existing Commercial Chemical Substances
ELINCS	European List of New Chemical Substances
EMIC	Environmental Mutagens Information Centre
EPA	Environmental Protection Agency
EPO	European Patent Office
EPPO	European and Mediterranean Plant Protection Organization
ESCORT	European Standard Characteristics of Beneficials Regulatory Testing
EU	European Union
EUPHIDS	European Pesticide Hazard Information and Decision Support System
EUROPOEM	European Predictive Operator Exposure Model
FAO	Food and Agriculture Organization of the UN
FOCUS	Forum for the Co-ordination of Pesticide Fate Models and their Use
FRAC	Fungicide Resistance Action Committee
	5
GATT	General Agreement on Tariffs and Trade
GAW	Global Atmosphere Watch
GIFAP	Groupement International des Associations Nationales de Fabricants de Produits
	Agrochimiques (now known as GCPF)
GCOS	Global Climate Observing System
GCPF	Global Crop Protection Federation (formerly known as GIFAP)
GEDD	Global Environmental Data Directory

Appendix 1 	Standard Terms and Abbreviations
GEMS	Global Environmental Monitoring System
GIEWS	Global Information and Early Warning System for Food and Agriculture
GRIN	Germplasm Resources Information Network
HRAC	Herbicide Resistance Action Committee
IARC	International Agency for Research on Cancer
IATS	International Academy of Toxicological Science
IBT ·	Industrial Bio-Test Laboratories
ICBB	International Commission of Bee Botany
ICBP	International Council for Bird Preservation
ICES	International Council for the Exploration of the Seas
ICPBR	International Commission for Plant-Bee Relationships
ILO	International Labour Organization
IMO	International Maritime Organisation
IOBC	International Organization for Biological Control of Noxious Animals and Plants
IPCS	International Programme on Chemical Safety
IRAC	Insecticide Resistance Action Committee
IRC	International Rice Commission
ISCO	International Soil Conservation Organization
ISO	International Organization for Standardization
IUPAC	International Union of Pure and Applied Chemistry
JECFA	FAO/WHO Joint Expert Committee on Food Additives
IFCMP	Joint FAO/WHO Food and Animal Feed Contamination Monitoring Programme
JMP	Joint Meeting on Pesticides (WHO/FAO)
IMPR	Joint Meeting of the FAO Panel of Experts on Pesticide Residues in Food and Environment and the WHO Expert Group on Pesticide Residues (Joint Meeting on Pestic Residues)
NATO	North Atlantic Treaty Organisation
NAFTA	North American Free Trade Agreement
NCI	National Cancer Institute (USA)
NCTR	National Centre for Toxicological Research (USA)
NGO	non-governmental organization
NTP	National Toxicology Programme (USA)
DECD	Organization for Economic Co-operation and Development
DECD	Organization for Economic Co-operation and Development On-line Information Service of OECD
	Organization for Economic Co-operation and Development On-line Information Service of OECD Pesticide Action Network
DLIS	On-line Information Service of OECD
PAN	On-line Information Service of OECD Pesticide Action Network
OLIS PAN RNN RTECS SCPH	On-line Information Service of OECD Pesticide Action Network Re-registration Notification Network Registry of Toxic Effects of Chemical Substances (USA) Standing Committee on Plant Health
OLIS PAN RNN RTECS SCPH SETAC	On-line Information Service of OECD Pesticide Action Network Re-registration Notification Network Registry of Toxic Effects of Chemical Substances (USA) Standing Committee on Plant Health Society of Environmental Toxicology and Chemistry
OLIS PAN RNN RTECS SCPH SETAC	On-line Information Service of OECD Pesticide Action Network Re-registration Notification Network Registry of Toxic Effects of Chemical Substances (USA) Standing Committee on Plant Health Society of Environmental Toxicology and Chemistry Systeme International d'Unites
OLIS PAN RNN RTECS SCPH SETAC	On-line Information Service of OECD Pesticide Action Network Re-registration Notification Network Registry of Toxic Effects of Chemical Substances (USA) Standing Committee on Plant Health Society of Environmental Toxicology and Chemistry
OLIS PAN RNN RTECS SCPH SETAC	On-line Information Service of OECD Pesticide Action Network Re-registration Notification Network Registry of Toxic Effects of Chemical Substances (USA) Standing Committee on Plant Health Society of Environmental Toxicology and Chemistry Systeme International d'Unites
OLIS PAN RNN RTECS SCPH SETAC SI SITC	On-line Information Service of OECD Pesticide Action Network Re-registration Notification Network Registry of Toxic Effects of Chemical Substances (USA) Standing Committee on Plant Health Society of Environmental Toxicology and Chemistry Systeme International d'Unites Standard International Trade Classification

1

- 41	-
------	---

. .

.

Appendix 1	Standard Terms and Abbreviations	
WCDP	World Climate Data Programme	
WCP	World Climate Programme	
WCRP	World Climate Research Programme	
WFP	World Food Programme	
WHO	World Health Organization	
WTO	World Trade Organization	
WWF	World Wildlife Fund	

- 42 -

APPENDIX 2

PREPARATION (FORMULATION) TYPES AND CODES*

Code Description		Definition	
AB	Grain bait	Special forms of bait.	
AE	Aerosol dispenser	A container-held preparation which is dispersed generally by a propellant as fine droplets/particles upon actuation of a valve.	
AL	Other liquids to be applied undiluted	Self defining.	
BB	Block baits	Special forms of bait.	
BR	Briquette	Solid block designed for controlled release of active ingredient into water.	
СВ	Bait concentrate	A solid or liquid intended for dilution before use as a bait.	
CG	Encapsulated granule	A granule with a protective or release controlling coating.	
CS	Capsule suspension	A stable suspension of capsules in a fluid normally intended for dilution with water before use.	
DC	Dispersible concentrate	A liquid homogeneous preparation to be applied as a solid dispersion after dilution in water.	
DP	Dustable powder	A free-flowing powder suitable for dusting.	
DS	Powder for dry seed treatment	A powder for application in the dry state directly to seed.	
EC	Emulsifiable concentrate	A liquid, homogenous preparation to be applied as an emulsion after dilution in water.	
ED	Electrochargeable liquid	Special liquid preparation for electrostatic (electrodynamic) spraying.	
EO	Emulsion, water in oil	A fluid, heterogeneous preparation consisting of a dispersion of fine globules of pesticide in water in a continuous organic liquid phase.	
ES	Emulsion for seed treatment	A stable emulsion for application to the seed either directly or after dilution.	
EW	Emulsion, oil in water	A fluid, heterogeneous preparation consisting of a dispersion of fine globules of pesticide in an organic liquid in a continuous water phase.	
FD	Smoke tin	Special form of smoke generator.	

- 44 -

Appendix 2 Preparation (Formulation) Types and Codes*

Code Description		Definition	
FG	Fine granule	A granule in the particle size range from 300 to 2500 μ .	
FK	Smoke candle	A smoke generator in the form of a candle.	
FP	Smoke cartridge	Special form of smoke generator.	
FR	Smoke rodlet	Special form of smoke generator.	
FS	Flowable concentrate for seed treatment	A stable suspension for application to the seed either directly or after dilution.	
FT	Smoke tablet	Special form of smoke generator.	
FU	Smoke generator	A combustible preparation generally solid, which upon ignition releases the active substances in the form of a smoke.	
FW	Smoke pellet	Special form of smoke generator.	
GA	Gas	A gas packed in pressure bottle or pressure tank.	
GB	Granular bait	Special forms of bait.	
GE	Gas generating product	A preparation which generates a gas by chemical reaction.	
GG	Macrogranule	A granule in the particle size range from 2000 to 6000 μ .	
GP	Flo-dust	Very fine dustable powder for pneumatic application in glass- houses.	
GR	Granule	A free-flowing solid preparation of a defined granule size range ready for use.	
GS	Grease	Very viscous preparation based on oil or fat.	
HN	Hot fogging concentrate	A preparation suitable for application by fogging equipment either directly or after dilution.	
KN	Cold fogging concentrate	A preparation suitable for application by cold fogging equipment, either directly or after dilution.	
LA	Lacquer	A solvent based film-forming preparation.	
LS	Solution for seed treatment	A solution for application to the seed either directly or after dilution.	
MG	Microgranule	A granule in the particle size range from 100 to 600 μ .	
OF	Oil miscible flowable (=oil active substances in a miscible suspension)	A stable suspension of concentrate fluid intended for dilution in an organic liquid before use.	

- 45 -

Appendix 2

Preparation (Formulation) Types and Codes*

Code Description		Definition		
OL	Oil miscible liquid	A liquid, homogenous preparation to be applied as a homogenous liquid after dilution in an organic liquid.		
OP	· Oil dispersible powder	A powder preparation to be applied as a suspension after dispersion in an organic liquid.		
PA	Paste	A water based film forming preparation.		
PB	Plate bait	Special forms of bait.		
PC	Gel or paste concentrate	A solid preparation to be applied as a gel or a paste after dilution with water.		
PR	Plant rodlet	A small rodlet, usually a few centimetres in length and a few millimetres in diameter containing active substance.		
PS	Seed coated with a pesticide	Self defining.		
RB	Bait (ready for use)	A preparation designed to attract and be eaten by the target species.		
SB	Scrap bait	Special forms of bait.		
SC	Suspension concentrate (= flowable concentrate)	A stable suspension of active substance(s) in a fluid intended for dilution with water before use.		
SE	Suspo-emulsion	A fluid, heterogeneous preparation consisting of a stable dispersion of active substance(s) in the form of solid particles and of fine globules in a continuous water phase.		
SG	Water soluble granules	A preparation consisting of granules to be applied as a true solution of active substance after dissolution in water but may contain insoluble inert ingredients.		
SL	Soluble concentrate	A liquid homogenous preparation to be applied as a true solution of the active substance after dilution with water.		
SO	Spreading oil	A preparation designed to form a surface layer on application to water.		
SP	Water soluble powder	A powder preparation to be applied as a true solution of the active substance after solution in water but which may contain insoluble inert ingredients.		
SS	Water soluble powder for seed treatment	A powder to be dissolved in water before application to the seed.		
SU	Ultra low volume (ULV) suspension	A suspension ready for use through ULV equipment.		

Code Description		Definition	
ТВ	Tablet	Solid preparation in the form of small, flat plates for dissolution in water.	
TP	Tracking powder	A rodenticidal contact preparation in powder form.	
UL	Ultra low volume (ULV) liquid	A homogenous liquid ready for use through ULV equipment.	
VP	Vapour releasing product	A preparation containing one or more volatile ingredients, the vapours of which are released into the air. Evaporation rate normally is controlled by using suitable preparations and/or dispensers.	
WG	Water dispersible	A preparation granule consisting of granules to be applied after disintegration and dispersion in water.	
WP	Wettable powder	A powder preparation to be applied as a suspension after dispersion in water.	
WS	Water dispersible powder for slurry seed treatment	A powder to be dispersed at high concentration in water before application as a slurry to the seed.	
xx	Others		

* based upon the catalogue of Pesticide Formulation types and International Coding Systems, developed by GIFAP in co-operation with the German working group on documentation questions. (Arbeitsgruppe EDV Pflanzenschutz Versuchswesen). GIFAP Technical Monograph No 2. 1989.

Preparation (Formulation) Types and Codes*

Appendix 2

- 46 -

] %
Remarks: (m)			997, sson at time o nditions of
PHI (days) (1)			Plants, 1 on on sea actical co s
reatment	kg as/ha min max		th Stages of int, informati ible under pr ible under pr ice/restriction
Application rate per treatment	water L/ha min max		graph, Grow where releva dication poss mic importar
Applicati	kg as/hL min max		BBCH Monc 4), including umber of app erval of use/econo
	interval between applications (min)		 g/kg or g/l Growth stage at last treatment (BBCH Monograph, Growth Stages of Plants, 1997, Blackwell, ISBN 3-8263-3152-4), including where relevant, information on season at time of application (k) The minimum and maximum number of application possible under practical conditions of use must be provided (l) PHI - minimum pre-harvest interval (m) Remarks may include: Extent of use/economic importance/restrictions
Application	number min max (k)		g/kg or g/l Growth stage at last tr Blackwell, ISBN 3-824 application The minimum and ma use must be provided PHI - minimum pre-h Remarks may include
F	growth stage & scason (j)		
	method kind (f-h)		 h) should be used; where g. fumigation of a structure) (G) or indoor application (I) foliar fungi, weeds rate (EC), granule (GR) 2, 1989 2, 1989 spraying, spreading, dusting, w, individual plant, between
Formulation	Conc. of as (i)		l be used; ation of a door appli ingi, week), granule , spreadii dual plant
Form	Type (d-f)		th) should (f) should (G) or ind (G) or ind (f) trate (EC) 2, 1989 2, 2, 1989 2, 1989 2, 2, 1989 2, 1989 2, 2, 1989 2, 1989 2, 2, 1989 2, 2, 1989 2, 2, 1989 2, 2, 1989 2, 2, 1989 2,
Pests or Group of pests controlled (c)	, , ,		 Remarks: (a) For crops, the EU and Codex classifications (both) should be used; where relevant, the use situation should be described (e.g. fumigation of a structure) (b) Outdoor or field use (F), glasshouse application (G) or indoor application (I) (c) e.g. biting and suckling insects, soil born insects, foliar fungi, weeds (d) e.g. wettable powder (WP), emulsifiable concentrate (EC), granule (GR) (e) GCPF Codes - GIFAP Technical Monograph No 2, 1989 (I) All abbreviations used must be explained (g) Method, e.g. high volume spraying, low volume spraying, spreading, dusting drench (h) Kind, e.g. overall, broadcast, acrial spraying, row, individual plant, between the plants - type of equipment used must be indicated
કે ન લ ઉ મ			Codex (Do shou), glassion), glassion (insects rinsects must be must be me spra dcast, a promet
Product name		· .	ine EU and ine EU and field use (Fi and suckling powder (V s - GIFAP tions used 1 high volu verall, broa ype of equi
Member State or Country			For crops, the EU and Codex classificative relevant, the use situation should be desci- Outdoor or field use (F), glasshouse appl e.g. biting and suckling insects, soil born e.g. wettable powder (WP), emulsifiable GCPF Codes - GIFAP Technical Monogi All abbreviations used must be explained Method, e.g. high volume spraying, low drench Kind, e.g. overall, broadcast, aerial spra- the plants - type of equipment used must
Crop and/ or situation (a)			Remarks: (a) (b) (c) (c) (c) (c) (c) (c) (c) (c) (c) (c

FORM FOR USE IN REPORTING DETAILS OF INTENDED USES (GAP INFORMATION)

APPENDIX 3 - Part 1

- 47 -

APPENDIX 3 - PART 2

FORM FOR USE IN REPORTING AUTHORIZED USES AND ACTUAL USES

Authorized uses (crops, harmful organisms, rates of application, number of applications, timings of applications - growth stages and where appropriate, season)	Actual uses, if current practice is known to deviate from the authorized uses (crops, harmful organisms, rates of application, number of applications, timings of applications - growth stages and where appropriate, season)
Austria	
	· · ·
Belgium	
Denmark	
Finland	
	·
France	
Germany	
Greece	
Ireland	
•	
•	
•	
•	
•	· · · · · · · · · · · · · · · · · · ·

·

APPENDIX 3 - PART 3

FORM FOR USE IN REPORTING MAXIMUM RESIDUE LIMITS (MRLs)

International Organization of Country	Commodity	MRL mg/kg	Residue Definition
EU			
EU Member State			
Other OECD Country			
		,	
E			
Exporting Country			
CAC MRL			
Codex Proposal (indicate step)			

- 50 -

.

· · · · · ·

- 50 -

.

APPENDIX 4

FORMAT FOR COMPILATION OF Tier I QUALITY CHECKS

PART 1

SUMMARY REPORT - APPROPRIATE FOR STUDIES CONDUCTED IN ACCORDANCE WITH THE TEST GUIDELINES CURRENTLY SPECIFIED

1.	Annex point(s)	IIA, 5.2.2 Acute toxicity - dermal
2.	Reference point (location) in dossier	Volume 7, Section 3, Annex IIA, point 5.2.2 / 01
3.	Authors (year)	F. Keller (1991c)
	Title	XXXX - Study of acute dermal toxicity in the rat.
	Owner, Date	Organics Inc, unpublished report No. 20417, July 05, 1991 (c)
4.	Testing facility	Organics Inc, Institute of Toxicology, Castlebar, Ireland, Report 10564
5.	Dates of work	October 28, 1990 - December 4, 1990
6.	Test substance	ISO common name: XXXX, Batch number: 17002/90, Purity: 93.6 %,
		Specification number 4 (Document J)
7.	Test method	OECD 402 ≅ FIFRA § 81-2 ≅ EEC B.3
		Deviations - analytical confirmation of the composition of the formulation was not
		available at the start of the study.
8.	GLP	Yes (laboratory certified by the Irish Laboratory Accreditation Board,
		Glasnevin, Dublin 7, Ireland)

EXAMPLE 1

1.	Annex point(s)	IIA, 5.2.3 Acute toxicity - inhalation					
2.	Reference point (location) in dossier	Volume 7, Section 3, Annex IIA, point 5.2.3 / 04					
3.	Authors (year)	J. Parker (1990)					
	Title	XXXX - Study of acute inhalation toxicity in the rat.					
	Owner, Date	Organics Inc, unpublished report No. 19806, December 12, 1990					
4.	Testing facility	Organics Inc, Institute of Toxicology, Castlebar, Ireland, Report 9,703					
5.	Dates of work	May 29, 1990 to June 19, 1990					
6.	Test substance	ISO common name: XXXX, Batch number: 17002/90, Purity: 94.6 %, Specification number 4 (Document J)					
7.	Test method	OECD 403 ≅ EEC B.2					
		Deviations - Statistics: A.P. Rosiello, J.M. Essigmann and G.N. Wogan (1977), modified by Pauluhn (1983), based on the C.I. Bliss Maximum Likelihood method (1938)					
8.	GLP	Yes (laboratory certified by the Irish Laboratory Accreditation Board, Glasnevin, Dublin 7, Ireland)Glasnevin, Dublin 7, Ireland)					

- 52 -

Appendix 4

Format for Compilation of *Tier 1* Quality Checks

Summary Report - appropriate for studies conducted in accordance with the test guidelines currently specified Part 1

1.	Annex point(s)	IIA, 5.3.2 Subchronic toxicity in rats
2.	Reference point (location) in dossier	Volume 8, Section 3, Annex IIA, point 5.3.2 / 02
3.	Authors (year) Title	R. Eiben, E. Hartmann (1992) XXXX - Subchronic toxicity study in wistar rats (thirteen-week administration in the diet with a four-week recovery period).
	Owner, Date	Organics Inc, unpublished report No. 21627, August 18, 1992
4.	Testing facility	Organics Inc, Institute of Toxicology, Castlebar, Ireland, Report No 11,204
5.	Dates of work	October 10, 1990 - February 04, 1991
6.	Test substance	ISO common name: XXXX, Batch number: 17002/90, Purity: 93.6 %, Specification number 4 (Document J)
7.	Test method	OECD 408 ≅ FIFRA § 83-1 ≅ EEC Directive 88/302/EEC, OJ No L 133 of 30 May 1988 Deviations - none
8.	GLP	Yes (laboratory certified by the Irish Laboratory Accreditation Board, Glasnevin, Dublin 7, Ireland)

EXAMPLE 3

1.	Annex point(s)	IIA, 5.3.2 Subchronic toxicity - dog				
2.	Reference point (location) in dossier	Volume 9, Section 3, Annex IIA, point 5.3.2 / 04				
3.	Authors (year) Title Owner, Date	R. D. Jones, L. E. Elcock (1994) XXXX: 13-Week subchronic feeding study in beagle dogs. Organics Inc, unpublished report No. MR7442, December 07, 1994				
4.	Testing facility	Organics Inc, Institute of Toxicology, Castlebar, Ireland, Report No 13,256				
5.	Dates of work	November 05, 1991 - February 06, 1992				
6.	Test substance	ISO common name: XXXX, Batch number: 17002/90, Purity: 93.5 % - 94.9 %, Specification number 4 (Document J)				
7.	Test method	FIFRA § 82-1 ≅ OECD 409 ≅ EEC Directive 88/302/EEC, Part B, OJ No L 133 of 30 May 1988 Deviations - none				
8.	GLP	Yes (laboratory certified by the Irish Laboratory Accreditation Board, Glasnevin, Dublin 7, Ireland)				

Part 1

Appendix 4

Format for Compilation of *Tier 1* Quality Checks Summary Report - appropriate for studies conducted in accordance with the test guidelines currently specified

1.	Annex point(s)	IIA, 8.1.2 Short term toxicity to birds
2.	Reference point (location) in dossier	Volume 24, Section 6, Annex IIA, point 8.1.2 / 03
3.	Authors (year) Title Owner, Date	R. Grandy (1995) XXXX techn 5-day dietary LC ₅₀ to mallard duck. Organics Inc, unpublished report No. GMU/VE-006, April 5, 1995
4.	Testing facility	Organics Inc, Institute for Environmental Research, Goresbridge, County Kilkenny, Ireland, Report 24,123
5.	Dates of work	May 12 - 20, 1994
6.	Test substance	ISO common name: XXXX, Batch No. 898114002, Purity: 96.6 %, Specification number 3 (Document J)
7.	Test method	OECD 205 ≅ EPA 71-2 Deviations - none
8.	GLP	Yes (laboratory certified by the Irish Laboratory Accreditation Board, Glasnevin, Dublin 7, Ireland)

EXAMPLE 5

1.	Annex point(s)	IIA, 8.5 Effects on soil non-target micro-organisms			
2.	Reference point (location) in dossier	Volume 27, Section 6, Annex IIA, point 8.5 / 03			
3.	Authors (year) Title Owner, Date	J. Nielson (1993) Influence of XXXX SC 400 on microbial nitrogen mineralization in soil. Organics Inc, unpublished report No. AJO/113193, December 13, 1993			
4.	Testing facility	Organics Inc, Institute for Environmental Research, Goresbridge, County Kilkenny, Ireland, Report 23,123			
5.	Dates of work	September 13, 1993 to November 9, 1993			
6.	Test substance	XXXX SC 400, Batch 089A from 04023/0021, contents 424.0 g as/l, Specification number 3 (Document J)			
7.	Test method	 Guidelines for the Official Testing of Plant Protectants, Part VI, 1-1 "Influence on the Activity of the Soil Microflora", BBA Braunschweig, Germany, March 1990 (2nd ed.). ISO/DIS 1036-6: 1992, Soil Quality - Sampling - Part 6: Guidance on the Collection, Handling and Storage of Soil for the Assessment of Aerobic Microbial Processes in the Laboratory Deviations - none 			
8.	GLP	Yes (laboratory certified by the Irish Laboratory Accreditation Board, Glasnevin, Dublin 7, Ireland)			

- 54 -.

Part 2

Appendix 4

Format for Compilation of *Tier 1* Quality Checks Detailed Report - appropriate for studies not conducted in accordance with the test guidelines currently specified

PART 2

DETAILED REPORT - APPROPRIATE FOR STUDIES NOT CONDUCTED IN ACCORDANCE WITH THE TEST GUIDELINES CURRENTLY SPECIFIED

EXAMPLE 1

Annex II A	Point addressed 5.2.2	Acute toxicity - percutaneous

Note: The report contains data on acute toxicity using different routes of application. In the dossier it is filed in each relevant section - 5.2.1 (oral toxicity); 5.2.1 (dermal toxicity); 5.2.3 (inhalation toxicity); 5.2.4 (skin irritation); 5.2.5 (eye irritation); 5.2.7 (subcutaneous toxicity); 5.2.8 (intraperitoneal toxicity).

2	Reference point:	Volume 7, Section 3, Annex IIA, 5.2.2 / 03
3.1	Authors:	Report:X. Xxxxxxx, X. XxxxxxxxxSummary:X. Xxxxxxxxxx
3.2	Title:	XXX 1111 - Acute Toxicity Studies
3.3	Owner:	xxxxxxx
3.4	Published:	no ·
3.5	Report No:	xxxxx file No.: 0000
3.6	Date of report:	January 7, 1980
	A	
4.1	Testing facility:	Χχχχχχχχχ, Χχχχχχχχχχχχ, Χχχχχχχχχχχχχ, Χχχχχχχχχ
4.2	Lab. report No:	xxxxxxx
		·
5.1	Dates of experimental work:	February 1979 - August 1979
5.2	Objectives:	Investigation of acute dermal toxicity in rats
6.1	Test substance:	XXX 1111, active substance as manufactured, 97.5 % pure, batch number: xxx
6.2	Specification:	as given in document J - specification number 5

Арр		r Compilation of ality Checks	Part 2	Detailed Report - approin accordance with the		
		Example	1 Acute toxicity	- percutaneous		
Con	ipany name Month and ye	er ,	Active Substance	Name)	Annex IIA, Point 5.2.2	page 2 of 3
6.3	Storage stability:	not applicable (sir	ngle treatment	only)		
6.4	Stability in vehicle:	not applicable				
6.5	Homogeneity in vehicle:	not applicable				
6.6	Validity:	not applicable				
6.7	Physical form:	oily, viscous mass	with crystallin	e parts		
6.8	Vehicle/solvent:	none (undiluted ap	oplication)			
7.1	Test method:		s performed, n	e method of Noakes o particular method on below.		
7.2	Justification:	The experiment was performed and complied to a great extent to then in force EPA Guidelines (Proposed Guidelines for Registering Pesticides in the US, Federal Register, Vol 43, No. 163, August 22, 1978). The method used differs from the prescribed method (EEC B.3) in the following respects, differences which do not compromise the scientific validity of the results obtained.			S, Federal s from the	
7.3	Copy of method:	a description of m	ethod is includ	ed in study report		
7.4	Choice of method:	not applicable				
7.5	Deviations:	see details below				
8.1	Certified laboratory:	not applicable				
8.2	Certifying authority:	not applicable				
8.3	GLP:	no				
8.4	Justification:	When the study wa	as performed. (GLP was not compute	sory.	
9.1	GEP:	not applicable				
9.2	Type of Facility (official or officially recognized):	not applicable				
9.3	Justification:	not applicable				

.

Appendix		or Compilation of Quality Checks	Part 2	Detailed Report - appropriate for studies not conducted in accordance with the test guidelines currently specified			
		Example 1	Acute toxicity	- percutaneous			
Сотралу	Company name Month and year Active Substance (Name) Annex IIA, Point 5.2.2 page 2 of 3						
10 Tes	st system -	Animal species: Source: Number of animals	5:	Wistar rat (TNO/W 74) Winkelmann, Borchen, Germany 10 male, 15 female (5 / 10 per group)			
		Dosage: Administration:		2500 and 5000 mg/kg bw dermal over 24 hours - removal of the compound from the skin with lukewarm tap water and soap.			
		General observatio	ons:	After administration, all animals were kept under observation for 14 days.			
		Recording periods:	:	0 - 14 days, body weight: day 0, 7, 14			
11 Sta	tistics:	not applicable					
12.1 Ref	erences:	Noakes and Sanders	son, 1969				
13 Unj	13 Unpublished data: no unpublished data			summary			

- 57 -

٠

Part 2 Detailed Report - appropriate for studies not conducted in accordance with the test guidelines currently specified

Annex II A		Point addre	ssed 5.3.2	Short term oral toxicity - 90 day	
2	Reference point:	Volume 7, Section 3, Annex IIA, 5.3.2 / 01			
3.1	Authors:	Report: Addendum: Summary:	X. Xxxxxxxx X. Xxxxxx X. Xxxxxxx	x, X. Xxxxxxxxxxx	
3.2	Title:		ıb-chronic toxic ological addendı	ity study on rats (three-month feeding experiment), um	
3.3	Owner	xxxxxxxx			
3.4	Published:	no			
3.5	Report No:	xxxxxx file N	No.: 0000 (repor	t), 0000 (addendum)	
8.6	Date of report:	June 4, 1980 (report), January	29, 1981 (addendum)	
1.1	Testing facility:	Xxxxxxxxx	x, Xxxxxxxxx	xx, Xxxxxxxxxxxxxxxxxx Xxxxxxx	
1.2	Lab. report No:	xxxxx			
	Dates of experimental work:	November 197	9 - February 19	80	
5.2	Objectives:	as title			
5.1	Test substance:	XXX 1111, ac	tive substance a	s manufactured, 97.5 % pure, batch number: xxx	
.2	Specification:	as given in doo	cument J - speci	fication number 4	
.3	Storage stability:	analysis performed at the beginning and at the end of the experimental phase, demonstrated that the active substance was stable.			
.4	Stability in vehicle:	analysis of diet conducted at the beginning of the study and twice during the experimental phase confirmed the stability of the active substance in the diet.			
	Homogeneity in vehicle:	Confirmed by concentration check: several sub-samples were measured and compared.			
.6	Validity:	not applicable			

-	59	-
---	----	---

Арр		r Compilation of ality Checks	Part 2		t - appropriate for studies not conducted with the test guidelines currently specified	
Example 2 Short term oral toxicity - 90 day						
Com	pany name Month and y	ear A	ctive Substance	(Name)	Annex IIA, Point 5.3.2 page 2 of 4	
6.7	Physical form:	pulverised chow				
6.8	Vehicle / solvent:	50% premix in value of the formation of			AS 7631-86-9) followed by dietary	
7.1	Test method:	The method used v description under		se method. F	or details on the method used, see the	
7.2	Justification:	method used comp Guidelines for Reg August 22, 1978). 87/302/EEC, Part weight was not rec These deviations of	lied to a grea sistering Pesti The method B, sub-chroni orded, skin and lo not limit o uits an accura	t extent to the cides in the U used differs fi c oral toxicity nd parathyroid r impair the s	lar method was compulsory. The en in force EPA Guidelines (Proposed S Federal Register, Vol. 43, No. 163, rom the prescribed method (Directive test) in the following respects - brain d were not investigated histologically. scientific validity of the study. The a NOAEL and an elucidation of all	
7.3	Copy of method:	Description of met tion below at point		cluded in the	report. For details see also descrip-	
7 .4	Choice of method:	not applicable			· · ·	
7.5	Deviations:	not applicable				
8.1	Certified laboratory	not applicable				
8.2	Certifying authority	: not applicable				
8.3	GLP:	no				
8.4	Justification:	When the study wa	s performed,	GLP was not o	compulsory.	
9.1	GEP:	not applicable				
).2	Type of Facility (official or officially recognized):	not applicable			· · · · · · · · · · · · · · · · · · ·	
).3	Justification:	not applicable		`		

•

- 5

•

Appendix 4

Part 2 Detailed Report - appropriate for studies not conducted in accordance with the test guidelines currently specified

		Example 2 Shor	t term oral toxicity - 90 day	
Company name Month and year Active		Substance (Name)	Annex IIA, Point 5.3.2 page 2 of 4	
10 Test syste		Animal species: Source:	Wistar rats (TNO W. 74 Winkelmann, Borchen,	
	· 1	Number of animals:		ncluding two satellite groups of a gossible enzyme induction at a
	1	Dosage (as):	0, 50, 100 and 500 ppm 3.24, 8.39 and 28.52 mg 3.70, 9.83 and 32.97 mg	ykg bw/day in males, and
		Administration:	oral by feeding	
	1	Duration:	3 months	
	(General observations:	daily check for mortality observations for toxic si	y and moribundity, daily cage-sid gns (all animals)
	· 1	Food consumption:	measured weekly	
	. 1	Body weight:	measured weekly	
	1	Haematology:	MCH, MCHC, thrombo tial blood count, throm	ocyte count, haemoglobin, MCV ocyte count, haematocrit, differen boplastin time (1, 3 months afte 5 male and 5 female per group)
		Clinical chemistry:	alanine aminotransferat cholesterol, bilirubin, initiation of treatment),	spartate aminotransferase, (blood se, creatinine, urea, blood sugar total protein (1, 3 months afte glutamate dehydrogenase (only a nale and 5 female per group)
		Enzyme induction ssays:	N-demethylase activity, cytochrome P 450 conte male and 5 female per g	ent (7 days, 28 days, 3 months; 3
	τ	Jrinalysis:	-	n, pH, ketone bodies, bilirubin fter initiating of the study; 5 male
	C	Gross pathology:		during the study and all surviving nguination in deep diethyl ethe
	C)rgan weights:		, lungs, liver, spleen, kidneys (end of treatment; all animals)

Part 2

Appendix 4 Format for Compilation of *Tier 1* Quality Checks Detailed Report - appropriate for studies not conducted in accordance with the test guidelines currently specified

	Example 2 Short term oral toxicity - 90 day						
Company name	Month and year	A	ctive Substance (Name)	Annex IIA, Point 5.3.2 page 2 of 4			
	Histopa	athology:	thyroid, adrenals, testes, vesicles, ovaries, uterus, stomach, intestines (4 se urinary bladder, brain, muscle, femur, bone marro Histopathology was perforn of the control group as wel of the highest dose group.	ned on 19 males and 20 females 1 as on 20 males and 20 females The livers of 15 males and 15 up and 15 males and 14 females			
11 Statistics		The values of the treated groups were compared with the control values by the Wilcoxon-Mann-Whitney U-test at the levels of significance $\alpha = 5\%$ and $\alpha = 1\%$.					
12.1 Referenc	es: no publi	no publications cited in this summary					
13 Unpublis	hed data: no unpu	no unpublished data cited in this summary					

	EXAMPLE 3					
Annex II A		Point Addressed 6.1 Metabolism, distribution and expression or residue in plants				
2	Reference point:	Volume 9, Section 4, Annex 1	IIA, 6.1/03			
3.1	Authors:	Report: X.X. Xxxxx	x, X.X. Xxxxx Summary: X. xxxxxxxxx			
3.2	Title:	Metabolism of XXX 1111 in	potatoes			
3.3	Owner:	XXXXXXX				
3.4	Published:	no				
9.5	Report No:	xxxxxxx File No.: 123456				
8.6	Date of report:	November 22, 1983, revised I	December 1, 1986			
.1	Testing facility:	Χχχχχχχχ Χχχχχχχχχ Χχχχχ Χχχχχ Χχχχχχχχ Χχχχχχχ				
1.2	Lab. report No:	not applicable				
5.1	Dates of experimental work:	September, 1982 to April, 198	3			
5.2	Objectives:	To determine the overall fate of XXX 1111 in mature potato plants; only the fluorophenoxy-benzyl portion of the compound was investigated since this portion is unique to XXX 1111				
.1	Test substance:	ISO common name: XXX Label: pheny	1111, 99.8 % pure, batch number xxxx 'l-UL-' ⁴ C			
			• indicates label position			

6.2 Specification:

Radiochemical purity: 99 %, 23.65 mCi/mmole

The compound used was a mixture of 4 diastereoisomeric enantiomers and had a cis / trans ratio of approximately 00/00, similar to that of the commercial material, which is approximately 00/00.

			- 63 -		
Appendix 4	Format fo <i>Tier 1</i> Q	r Compilation of uality Checks	Part 2		rt - appropriate for studies not conducted with the test guidelines currently specified
	E	xample 3 Metabolism	, distribution an	d expression of 1	esidues in plants
Company nar	ne Month and y	ear	Active Substanc	e (Name)	Annex IIA, Point 5.3.2 page 2 of 3
6.3 Storag	ge stability:	not applicable			
5.4 Stabil	ity in vehicle:	not applicable			
6.5 Homo in veh		not applicable			,
5.6 Validi	ty:	not applicable			
6.7 Physic	al form:	emulsifiable cond	centrate		
5.8 Vehicl	le/solvent:	200 EC xylene fo	ormulation car	rier	
7.1 Test n	nethod:	In house metho performed.	d. Guidelin	nes were not	available at the time the test was
7.2 Justifi	cation:		authorities a	nd from EPA.	ssions with regulatory officials from The method used is consistent in all tly employed.
7.3 Copy of	of method:	description of me	thods include	d in report	
.4 Choice	e of method:	not applicable			
7.5 Deviat	ions:	not applicable			
3.1 Certifi	ied laboratory	: not applicable			
3.2 Certify	ying authority	: not applicable			
3.3 GLP:		no			
.4 Justifi	cation:	when the study w	as performed,	GLP was not	required
.1 GEP:		not applicable			
0.2 Type o (officia recogn	d or officially	not applicable			
.3 Justific	·	not applicable			,

	Ex	ample 3 Metabolism, distribution a	ad expression of residues in plants
Company name	Month and ye	ar Active Substan	ce (Name) Annex IIA, Point 5.3.2 page 2 of 3
10 Test syste	em -	Test plants:	seed potatoes (Solanum tuberosum)
		Test conditions:	greenhouse
		Time of treatment:	60 days after planting (initiation of blooming)
		Method of application:	spray (soil surface covered during treatment)
		Applied rate:	40 g as/40 l/ha (20.1 mg of [¹⁴ C] XXX 1111 in 0.1 ml of 200 EC xylene carrier dissolved in 19 ml of water)
		corresponding to:	approx. 100 g as/100 l/ha
		Sampling:	0, 42, 52, 80 and 98 days post treatment
		Analytical methods:	extraction with xxxx, filtered, liquid liquid extraction into xxxx, florisil column chromatography, followed by thin-layer chromatography and co-chromatography of standards, one-dimension on silica gel plates
		Radioactive areas on plates:	autoradiography
		Non-radioactive standards:	fluorescence quenching under short wavelength ultraviolet light.
		Radioassay:	Triton X-100 scintillation fluid, liquid scintillation spectrometer.
11 Statistics:		not applicable	
2.1 Reference	es:	no publications cited in this sur	mmary
13 Unpublish	ed data:	no unpublished data cited in th	is summary

Example 3 Metabolism, distribution and expression of residues in plants

Part 2

.

Format for Compilation of Appendix 4 Tier 1 Quality Checks

Detailed Report - appropriate for studies not conducted in accordance with the test guidelines currently specified

	EXAMPLE 4	
Annex II A	Point Addressed 7.1.3.2	Aged residue column leaching study
2 Reference point:	Volume 18, Section 5, Annex IIA, 7	7.1.3.2 / 01
3.1 Authors:	Report: X. Xxxxxxx, X. X Summary: X. Xxxxxxx	XXXXXXXXX
3.2 Title:	Leaching characteristics of substance	ce aged in soil
3.3 Owner:	xxxxxxxx	
.4 Published:	no	
.5 Report No:	Company file No.: 00000	
.6 Date of report:	September 27, 1985	
.1 Testing facility:	Xxxxxxxxxxxxxx, Xxxxxxxxxx	xxx, Xxxxxxx, Xxxxxxxxxxxx
.2 Lab. report No:	not applicable	
.1 Dates of experimental work:	August 1984 to January 1985	
.2 Objectives:	as title	
.1 Test substance:	ISO common name: XXX 1111,	
a) radiolabelled:	fluorobenzene-U- ¹⁴ C, 99.8 % pure, b Radiochemical purity: >00 %, 00 μ C	patch number xxx. Ci/mg
		* indicates label position

b) non-labelled:

XXX 1111, as manufactured - used to increase the volume of the radiolabelled test material, 97.5 % pure, batch number xxxxxx

Арр		r Compilation of Part 2 Julity Checks	Detailed Report - appropriate for studies not conducted in accordance with the test guidelines currently specified	
		Example 4 Aged residue colu	lumn leaching study	
Com	npany name Month and y	ear Active Substance	e (Name) Annex IIA, Point 5.3.2 page 2 d	of 3
6.2	Specification:			
	a) radiolabelled:	-	xture of 4 diastereoisomeric enantiomers and had nilar to that of the commercial material, which	
	b) non-labelled:	as given in document J - specific	cation No. 7	
6.3	Storage stability:	not applicable		
6.4	Stability in vehicle:	not applicable		
6.5	Homogeneity in vehicle:	not applicable (solution)		
6.6	Validity:	not applicable		
6. 7	Physical form:	solution		
6.8	Vehicle/solvent:	acetone		
7.1 .	Test method:	Merkblatt (Bulletin) No. 37 of E method	BBA - corresponds with the recommended SETA	ŧC
7.2	Justification:	not applicable		
7.3	Copy of method:	not relevant		
7.4	Choice of method:	not applicable		
7.5	Deviations:	none		
8.1	Certified laboratory	no		
8.2	Certifying authority	not applicable		
8.3	GLP:	no		
8.4	Justification:	When the study was performed,	GLP was not required.	
9.1	GEP:	no		
9.2	Type of Facility (official or officially recognized):	not applicable		

Арре		ormat for Compilation of <i>Tier 1</i> Quality Checks	Part 2	Detailed Report - appropriate for studies not conducted in accordance with the test guidelines currently specified
		Example 4	Aged residue col	umn leaching study
Com	pany name Mor	nth and year	Active Substance	(Name) Annex IIA, Point 5.3.2 page 2 of 3
9.3	Justification:	not applicable		
10	Test system -	BBA standard s	oil 2.1:	(pH 7.0; 0.69 % org. C; 10.7 % fine particles < 20μ) 22 °C, 40 % maximum water holding capacity
		Concentration:		0.5 mg as/ kg soil
		Sampling:		0, 30 and 90 days
	,	Thin-layer-chron and co-chromate of standards:		one-dimension on silica gel plates
		Radioactivity mo	easurement:	liquid scintillation counting (fluids), linear analyzer (plates) or combustion (soil)
.11	Statistics:	none		
12.1	References:	no publications d	ata cited in this	s summary

- 67 -

13 Unpublished data: no unpublished data cited in this summary

•

.

.

- 68 -

i

Active substance Crop/crop group Responsible body Country Content of active Formulation (e.g.	Active substance (common name) Crop/crop group Responsible body for reporting (name, a Country Content of active substance (g/kg or g/L) Formulation (e.g. WP)	Active substance (common name) Crop/crop group Responsible body for reporting (name, address) Country Content of active substance (g/kg or g/L) Formulation (<i>e.g.</i> WP)			OLICER	Commercial Product () Producer of commerci Indoor/Glasshouse/Ou Other active substance formulation (common Residues calculated as	Commercial Product (name) Producer of commercial product Indoor/Glassbouse/Outdoor Other active substance in the formulation (common name and content): Residues calculated as	huct and content):		·			
	6	5	4		5		و	7	×	0	101		
Report No. Location (region)	Commodity/ Variety	Date of 1. Sowing or Planting 2. Flowering 3 Harvet	Method of treatment		Application rate per treatment		Dates of treatment(s) or no of treatment(s) and last date	Growth stage at last treatment	Portion analyzed	Residues (mg/kg)	PHI (days)	Remarks:	
	(a)	(P)	(c)	kg as/hL	Water (L/ha)	kg as/ha	(p)	(e)	(a)		ΰ	(g)	
													,
 (a) According to EF (b) Only if relevant (c) High or low vol broadcast, type (d) Year must be ii 	According to EEC and Co Only if relevant High or low volume spayi broadcast, type of equipn Year must be indicated	According to EEC and Codex classifications (both) should be used Only if relevant High or low volume spaying, spreading, dusting <i>etc.</i> , overall, broadcast, type of equipment used must be indicated Year must be indicated	ns (both) shou usting <i>etc.</i> , c	ould be used overall,		 (e) BBCH Mo (f) Minimum (g) Remarks π (g) the metab 	(e) BBCH Monograph, Growth Stages of Plants, 1997, Blackwell, ISBN 3-8263-3152-4), (f) Minimum number of days after last application (Label pre-harvest interval, PHI, under (g) Remarks may include: Climatic conditions; Reference to analytical method; Informatic the metabolites included, the method of storage, storage stability, analysis date	th Stages of I after last app matic condition the method o	Plants, 1997 plication (Ls ons; Referei	', Blackwell, tbel pre-harv nce to analyt iorage stabili	, ISBN 3- rest intervical meth ical meth ity, analy	BBCH Monograph, Growth Stages of Plants, 1997, Blackwell, ISBN 3-8263-3152-4), Minimum number of days after last application (Label pre-harvest interval, PHI, underline) Remarks may include: Climatic conditions; Reference to analytical method; Information concerning the metabolites included, the method of storage, storage stability, analysis date	crning
	¥.,			Note:	All entries (All entries to be filled as appropriate	appropriate						

FORM FOR USE IN REPORTING CROP RESIDUES DATA FROM INDIVIDUAL SUPERVISED TRIALS IN SUMMARY FORM

- 69 -

APPENDIX 5 - Part 1

FIELD TR	IALS, SO	FIELD TRIALS, SOIL RESIDUE (SUMMARY)	MMARY)									
Active substance Responsible body Country Content of as Formulation	ace ody for repo	Active substance Responsible body for reporting (name and address) Country Content of as Formulation	 (ss			Commerci Producer o Residues ci Other as in commo	Commercial Product (name) Producer of commercial product Residues calculated as Other as in formulation - common name and content)	ume) product - :ontent)				
	2	3	4	5	9	-	œ	6	10	11	12	
Report no Location (region)	Cropped or Bare	Soil Characteristics 1) soil texture 2) pH 3) % organic C 4) cation exchange capacity	Method of treatment (a)	Application rate per treatment (kg as/ha)	Application date (b)	Soil layer	Days after application	Residues (mg/kg) (c)	DT ₅₀ (days)	DT ₉₀ (days)	Remarks: (d)	
		(meq/100 g)										٦
						~						
(a) High or lospraying, t(b) Year must	High or low volume spa spraying, row, individu: Year must be indicated	 (a) High or low volume spaying, spreading, dusting etc., overall, broadcast, aerial spraying, row, individual plant, between plants - type of equipment used must be indicated (b) Year must be indicated 	g etc., overall. - type of equip	, broadcast, aerid pment used must	e indicated	 (c) Results at or (d) Remarks may information of analysis date 	at or below th ks may include ation on the me s date	ie limit of detu :: climatic con stabolites-inclu	ermination Iditions, re uded, metl	t should by sterence to hod of sto	(c) Results at or below the limit of determination should be identified e.g. < 0.01 (d) Remarks may include: climatic conditions, reference to analytical methods, information on the metabolites included, method of storage and storage stability, analysis date	5

All entries to be filled as appropriate

Note:

FORM FOR USE IN REPORTING SOIL DISSIPATION STUDIES (SOIL RESIDUES) IN SUMMARY FORM

APPENDIX 5 - PART 2

APPENDIX 6

FORMAT FOR THE LISTING OF TEST AND STUDY REPORTS AND OTHER DOCUMENTATION

PART 1

LISTING BY ANNEX II AND ANNEX III POINT

As indicated in subparagraphs 3.1.1 (x) and (xii) and subparagraphs 3.2.1 (xi), (xii) and (xiii), the listing should cover each section of the dossier separately and should include:

1

- for each test and study report included in the complete dossier submitted, its title, source, company and report number;
- for each test and study report, an indication as to whether it is published or unpublished;
- for each test and study report, an indication as to whether it has been conducted in compliance with the principles of GLP or the requirements of points 2.2 and 2.3 of the introduction to Annex II to Directive 93/71/EEC, as appropriate;
- in the case of unpublished reports, an indication of the identity of the owner of the test or study concerned, where the owner is not the person or organization that submitted it; and
- in the case of unpublished reports an indication as to whether or not data protection is claimed in accordance with Article 13 of Directive 91/414/EEC, for the purposes of the authorization of preparations containing the active substance.
- 2 As specified in subparagraph 3.1.1 (xi) and subparagraph 3.2.1 (xii), in preparing the listing, applicants should conduct a detailed literature search expert judgement is required to determine the nature and extent of the search to be conducted. The date on which the reference list was compiled, the identity of the data bases searched, the date range established for the purposes of the search (*e.g.* abstracts dated earlier than 1980 not requested), the language constraints, if any, imposed and the key words used for the purposes of the literature search, should be indicated.
- For each Annex point or sub-point, the documents should be listed alphabetically by author and where for a particular author there is more than one report, they should be listed in chronological order - the most recent study being listed last. In cases where for a particular author, more than one reference is listed for any one year, the references should be distinguished by inserting letters after the year *i.e.* a, b, c, *etc.*, as appropriate.
- 4 Where data protection, in accordance with the provisions of Article 13 (3) (d) of the Directive is claimed, footnotes should be included to indicate that fact.
- 5 In the case of reports that are relevant to more than one point, sub-point or section, the entry should be repeated for each point for which it is relevant the list that follows is intended to be illustrative of the required approach.

Reference List,	Active Substance - XXX 1111	Company Name	Month & Year
by Annex Point			List Compiled

Section 3, Toxicological and Metabolism Studies on the Active Substance (Annex IIA, Point 5)

Annex	Author(s)	Year	Title Source (where different from company)	Data Protection	Owner
point /	Author(s)		Company, Report No	Claimed	Owner
reference			GLP or GEP status (where relevant),		
number			Published or not	Y/N	

Annex II Data and Information

IIA, 5.1/01	Casida, J.E., Gaughan, L.C, Ruzo, L.O.	1979	Comparative metabolism of pyrethroids derived from 3-phenoxybenzyl and α-cyano-3- phenoxybenzyl alcohols. Advances in pesticide science, Fourth International Congress of Pesticide Chemistry, Zürich, Switzerland, July 24-38, 1978, part 2, 182-189 Not GLP, Published	N	-
IIA, 5.1/02	Chopade, H.M., McCann, S.A., Gentile, C.C.	1983	The distribution and metabolism of XXX 1111 in laying hens. Organics Inc Report No: MR86044 Not GLP, Unpublished	N	ORG
IIA, 5.1/03	Eben, A., Thyssen, J.	1981	Thiocyanate excretion in rats' urine after intraperitoneal administration of XXX 1111 and decamethrin in comparable doses and after exposure to defined XXX 1111 concentrations in the inhalation air. Organics Inc Report No: 10130 Not GLP, Unpublished	N	ORG
IIA, 5.1/04	Eben, A., Heimann, K.G, Machemer, L.	1982a	Comparative study of rats on absorption of XXX 1111 after single oral administration in polyethylene glycol 400 or cremophor El/water as formulation vehicle. Organics Inc Report No: 10715 Not GLP, Unpublished	N	ORG
IIA, 5.1/05	Eben, A., Machemer, L., Thyssen, J.	1982b	Comparative study of inhibition of the Na ⁺ , K ⁺ and Mg ⁺⁺ -dependent ATPase from rats and chickens' brains in vitro by XXX 1722, some of its metabolites and further substances DDT, ouabain, some pyrethroids and phosphoric acid esters. Organics Inc Report No: 11116 Not GLP, Unpublished	N	ORG

Reference List,Active Substance - XXX 1111by Annex Point

Company Name

Month & Year List Compiled

			Title	Data	
Annex	Author(s)	Year	Source (where different from company)	Protection	Owner
point /			Company, Report No	Claimed	
reference			GLP or GEP status (where relevant),		
number			Published or not	Y/N	

IIA, 5.1/06	Eben, A., Fuchs, R., Kurz, J., Wunsche, C., Flucke, W.	1987	Biotransformation of XXX 1111 in the chicken after oral administration of a high dose. Organics Inc Report No: 15849 GLP, Unpublished	N	ORG
IIA, 5.1/07	Ecker, W.	1982	Biotransformation of [Fluorbenzene ring-U- "C]-XXX 1111; characterisation and provisional identification of metabolites. Organics Inc Report No: 10575 Not GLP, Unpublished	N	ORG
IIA, 5.1/08	Ecker, W.	1993	[Fluorobenzene-UL- ¹⁴ C]XXX 1111; [fluorobenzene-UL- ¹⁴ C]XXX 1111: metabolism part of the general metabolism study in the rat. Organics Inc Report No: 2059 GLP, Unpublished	N	ORG
IIA, 5.1/09	Klein, O., Weber, H., Suwelak, D.1	1983	[U- ¹⁴ C]-C ([U- ¹⁴ C]XXX 1111), fluorobenzene label): biokinetic part of the general metabolism study in the rat. Organics Inc Report No: 11872 Not GLP, Unpublished	N	ORG
IIA, 5.1/10	Miyamoto, L., Beynon, K.I., Roberts, T.R., Hemingway, R.J., Swaine, H.	1981	The chemistry, metabolism and residue analysis of synthetic pyrethroids. Pure & Appl. Chem., Vol. 53, pp. 1976-2022, 1981 Not GLP, Published	N	-
IIA, 5.1/11	Shaw, H.R., Ayers, J. E., McCann, S.A.	1983	Metabolism of XXX 1111 in a dairy cow. Organics Inc Report No: MR86043 Not GLP, Unpublished	N	ORG
IIA, 5.1/12	Weber, H., Suwelack, D.	1983	Fluorophenyl-U- ¹⁴ C XXX 1111) biokinetic study on rats. Organics Inc Report No: PH11575(F) Not GLP, Unpublished	N	ORG

Reference List,	Active Substance - XXX 1111	Company Name	Month & Year
by Annex Point			List Compiled

Annex point / reference	Author(s)	Title Source (where different from company) Company, Report No GLP or GEP status (where relevant),	Data Protection Claimed	Owner
number		Published or not	Y/N	

IIA, 5.2/01	Bomann, W.	1991	XXX 1111 / study for acute oral toxicity in rats. Organics Inc Report No: 19852 GLP, Unpublished	Y ¹⁰	ORG
IIA, 5.2/02	Flucke, W., Thyssen, J.	1980a	XXX 1111 / acute toxicity studies. Organics Inc Report No: 8800 Not GLP, Unpublished	N	ORG
IIA, 5.2/03	Flucke, W., Thyssen, J.	1981	XXX 1111 (cis:trans isomer ratio = 11:11) / acute toxicity studies. Organics Inc Report No: 9673 Not GLP, Unpublished	N	ORG
IIA, 5.2/04	Heimann, K.G.	1982a	XXX 1111 / comparative tests for acute toxicity with various formulation aids. Organics Inc Report No: 10931 Not GLP, Unpublished	N	ORG
IIA, 5.2/05	Heimann, K.G	1982b	Determination of acute toxicity (LD ₅₀). Organics Inc Not GLP, Unpublished	N	ORG
IIA, 5.2/06	Heimann, K.G.	1984	Determination of acute toxicity (LD ₅₀). Organics Inc Not GLP, Unpublished	N	ORG
IIA, 5.2/07	Heimann, K.G.	1987	XXX 1111 / study for acute oral toxicity to rats (formulation acetone and peanut oil). Organics Inc Report No: 15847 GLP, Unpublished	N	ORG
IIA, 5.2/08	Hoffmann, K.	1981a	XXX 1111 / acute toxicity for sheep after oral administration. Organics Inc Report No: 9750 Not GLP, Unpublished	N	ORG

¹⁰ protection for 5 years claimed from date of decision concerning listing in Annex I - the study report has not previously been submitted to any of the Member States in support of an application for authorization

Appendix 6 Format for the listing of test and study reports and other documentation

Reference List,Active Substance - XXX 1111by Annex Point

Company Name

Month & Year List Compiled

			Title	Data	
Annex	Author(s)	Year	Source (where different from company)	Protection	Owner
point /			Company, Report No	Claimed	
reference			GLP or GEP status (where relevant),		
number			Published or not	Y/N	

IIA, 5.2/09	Hoffmann, K.	1981b	XXX 1111 / Akute Toxizität am Hund nach oraler Verabreichung, Organics Inc Report No: Letter Not GLP, Unpublished	N	ORG
IIA, 5.2/10	Iyatomi, A., Watanabe, M., Ohta, K.	1982a	XXX 1111 / eye and skin irritation study on rabbits. Nihon Tokushu Noyaku Seizo Report No: 54165 Organics Inc Report No: 10365 Not GLP, Unpublished	N	NTN
IIA, 5.2/11	Iyatomi, A.	1982b	Report of acute toxicity - A. Nihon Tokushu Noyaku Seizo Report No: 5378 Organics Inc Report No: 10373 Not GLP, Unpublished	N	NTN
IIA, 5.2/12	Iyatomi, A.	1983	Report of acute toxicity - B. Nihon Tokushu Noyaku Seizo Report No: 59261 Organics Inc Report No: 11343 Not GLP, Unpublished	N	NTN
IIA, 5.2/13	Mihail, F.	1981a	XXX 1111 / intracutaneous sensitisation test on guinea pigs (Draize-test). Organics Inc Report No: 10222 Not GLP, Unpublished	N	ORG
IIA, 5.2/14	Mihail, F.	1981b	XXX 1111 / test for sensitising effect on guinea pigs (Maximization test according to Magnusson and Klingman). Organics Inc Report No: 10267 Not GLP, Unpublished	N	ORG
IIA, 5.2/15	Pauluhn, J., Thyssen, J.	1982	XXX 1111 / Study for acute inhalation toxicology (effect of formulation agent on inhalation). Organics Inc Report No: 10965 Not GLP, Unpublished	N	ORG
IIA, 5.2/16	Pauluhn, J., Kaliner, G.	1983	XXX 1111 / study for acute and subacute inhalation toxicity on chickens. Organics Inc Report No: 11558 Not GLP, Unpublished	N	ORG

.

Reference List,	Active Substance - XXX 1111	Company Name	Month & Year
by Annex Point			List Compiled

Annex point / reference	Author(s)	Year	Title Source (where different from company) Company, Report No GLP or GEP status (where relevant),	Data Protection Claimed	Owner
number			Published or not	Y/N	

IIA, 5.2/17	Pauluhn, J.	1987	XXX 1111 / study of the acute inhalation toxicity to rats using OECD guideline No. 403. Organics Inc Report No: 15612 GLP, Unpublished	N	ORG
IIA, 5.2/18	Pauluhn, J.	1988a	XXX 1111 / study for sensory irritant potential in the rat (RD ₃₀ determination). Organics Inc Report No: 16693 GLP, Unpublished	N	ORG
IIA, 5.2/19	Pauluhn, J.	1988b	XXX 1111 / study for sensory irritant potential in the mouse (RD ₅₀ determination). Organics Inc Report No: 16713 GLP, Unpublished	N	ORG
IIA, 5.2/20	Pauluhn, J.	1988c	XXX 1111 / study of the blood gases in rats. Organics Inc Report No: 16763 GLP, Unpublished	N	ORG
IIA, 5.2/21	Pauluhn, J.	1989	XXX 1111 / studies of acute inhalation toxicity in the mouse, in accordance with OECD guideline No. 403. Organics Inc Report No: 17765 GLP, Unpublished	Y ¹⁰	ORG
IIA, 5.2/22	Sachsse, K.	1985a	Acute oral toxicity (LD ₅₀) study with XXX 1111 (c.n. XXX 1111) vehicle: cremophor EL 2% in distilled water in the hen. Organics Inc Report No: R3621 GLP, Unpublished	N	ORG
IIA, 5.2/23	Sachsse, K.	1985b	Acute oral toxicity (LD ₅₀) study with XXX 1111 vehicle: PEG 400 in the hen. Organics Inc Report No: R3622 GLP, Unpublished	N	ORG
IIA, 5.2/24	Thyssen, J., Kaliner, G., Gröning, P.	1981	XXX 1111 / neurotoxicity studies on hens. Organics Inc Report No: 9753 Not GLP, Unpublished	N	ORG

Appendix 6 Format for the listing of test and study reports and other documentation

Part 1 Listing by Annex Point of test and study reports and published papers submitted

Reference List,Active Substance - XXX 1111by Annex Point

Company Name

Month & Year List Compiled

			Title	Data	
Annex	Author(s)	Year	Source (where different from company)	Protection	Owner
point /]	Company, Report No	Claimed	
reference			GLP or GEP status (where relevant),		
number			Published or not	Y/N	

IIA, 5.2/25	Thyssen, J.	1982	XXX 1111, formulation in water and influence on acute oral toxicity. Organics Inc Not GLP, Unpublished	N	ORG
IIA, 5.2/26	Watanabe, M., Iyatomi, A.	1984	Acute inhalation study of XXX 1111 on rats. Nihon Tokushu Noyaku Seizo Report No: 73126 Not GLP, Unpublished	N	NTN
IIA, 5.3/01	Flucke, W., Schilde, B.	1980b	XXX 1111 / subacute oral toxicity study on rats. Organics Inc Report No: 9039 Not GLP, Unpublished	N	ORG
IIA, 5.3/02	Löser, E., Schilde, B.	1980	XXX 1111 / subchronic toxicity study on rats (three-month feeding experiment). Organics Inc Report No: 9386 Not GLP, Unpublished	N	ORG

- 78 -• . . .

,

- 79 -

1

PART 2

LISTING BY AUTHOR

As in the case of the listing by Annex point of test and study reports and other documentation submitted (see Part 1 of Appendix 6), the listing should cover each section of the dossier separately and should include:

- for each test and study report included in the complete dossier submitted, its title, source, company and report number;
- for each test and study report, an indication as to whether it is published or unpublished;
- for each test and study report, an indication as to whether it has been conducted in compliance with the principles of GLP or the requirements of points 2.2 and 2.3 of the introduction to Annex II to Directive 93/71/EEC, as appropriate;
- in the case of unpublished reports, an indication of the identity of the owner of the test or study concerned, where the owner is not the person or organization that submitted it; and
- in the case of unpublished reports an indication as to whether or not data protection is claimed in accordance with Article 13 of Directive 91/414/EEC, for the purposes of the authorization of preparations containing the active substance.
- 2 As specified in subparagraph 3.1.1 (xi) and subparagraph 3.2.1 (xii), in preparing the listing, applicants should conduct a detailed literature search expert judgement is required to determine the nature and extent of the search to be conducted. The date on which the reference list was compiled, the identity of the data bases searched, the date range established for the purposes of the search (*e.g.* abstracts dated earlier than 1980 not requested), the language constraints, if any, imposed and the key words used for the purposes of the literature search, should be indicated.
- Within sections, the listing should be arranged alphabetically by author. Where for particular authors, there is more than one reference, they should be listed in chronological order. In cases where for a particular author, more than one reference is listed for any one year, the references should be distinguished by inserting letters after the year *i.e.* a, b, c, *etc.*, as appropriate.
- 4 Where data protection, in accordance with the provisions of Article 13 (3) (d) of the Directive is claimed, footnotes should be included to indicate that fact.
- 5 The reference lists that follow are intended to be illustrative of the required approach and relate to a fictitious compound, *active substance XXX 1111*.

Appendix 6	Format for the listing of test and study reports	P
	and other documentation	

Reference List,	Active Substance - XXX 1111	Company Name	Month & Year
by Author			List Compiled

Section 3, Toxicological and Metabolism Studies on the Active Substance (Annex IIA, Point 5)

Author(s)	Annex point / reference number	Title Source (where different from company) Company, Report No GLP or GEP status (where relevant),	Data Protection Claimed	Owner
		Published or not	Y/N	

Annex II Data and Information

Bomann, W.	IIA, 5.2/01	1991	XXX 1111 / study for acute oral toxicity in rats. Organics Inc Report No: 19852 GLP, Unpublished	Y ¹¹	ORG
Casida, J.E., Gaughan, L.C, Ruzo, L.O.	IIA, 5.1/01	1979	Comparative metabolism of pyrethroids derived from 3-phenoxybenzyl and α-cyano-3- phenoxybenzyl alcohols. Advances in pesticide science, Fourth International Congress of Pesticide Chemistry, Zürich, Switzerland, July 24-38, 1978, part 2, 182-189 Not GLP, Published	N	-
Chopadė, H.M., McCann, S.A., Gentile, C.C.	IIA, 5.1/02	1983	The distribution and metabolism of XXX 1111 in laying hens. Organics Inc Report No: MR86044 Not GLP, Unpublished	N	ORG
Eben, A., Fuchs, R., Kurz, J., Wunsche, C., Flucke, W.	IIA, 5.1/06	1987	Biotransformation of XXX 1111 in the chicken after oral administration of a high dose. Organics Inc Report No: 15849 GLP, Unpublished	N	ORG
Eben, A., Heimann, K.G, Machemer, L.	IIA, 5.1/04	1982a	Comparative study of rats on absorption of XXX 1111 after single oral administration in polyethylene glycol 400 or cremophor El/water as formulation vehicle. Organics Inc Report No: 10715 Not GLP, Unpublished	N	ORG

¹¹ protection for 5 years claimed from date of decision concerning listing in Annex I - the study report has not previously been submitted to any of the Member States in support of an application for authorization

Month & Year **Reference List**, Active Substance - XXX 1111 **Company Name** List Compiled by Author

			Title	Data	
Author(s)	Annex point	Year	Source (where different from company)	Protection	Owner
	/ reference		Company, Report No	Claimed	
	number		GLP or GEP status (where relevant),		
			Published or not	Y/N	

Eben, A., Machemer, L., Thyssen, J.	IIA, 5.1/05	1982b	Comparative study of inhibition of the Na ⁺ , K ⁺ and Mg ⁺⁺ -dependent ATPase from rats and chickens' brains in vitro by XXX 1722, some of its metabolites and further substances DDT, ouabain, some pyrethroids and phosphoric acid esters. Organics Inc Report No: 11116 Not GLP, Unpublished	N	ORG
Eben, A., Thyssen, J.	IIA, 5.1./03	1981	Thiocyanate excretion in rats' urine after intraperitoneal administration of XXX 1111 and decamethrin in comparable doses and after exposure to defined XXX 1111 concentrations in the inhalation air. Organics Inc Report No: 10130 Not GLP, Unpublished	N	ORG
Ecker, W.	IIA, 5.1/07	1982	Biotransformation of [Fluorbenzene ring- U- ¹⁴ C]-XXX 1111; characterisation and provisional identification of metabolites. Organics Inc Report No: 10575 Not GLP, Unpublished	N	ORG
Ecker, W.	IIA, 5.1/08	1993	[Fluorobenzene-UL- ¹⁴ C]XXX 1111; [fluorobenzene-UL- ¹⁴ C]XXX 1111; metabolism part of the general metabolism study in the rat. Organics Inc Report No: 2059 GLP, Unpublished	N	ORG
Flucke, W., Schilde, B.	IIA, 5.3/01	1980Ъ	XXX 1111 / subacute oral toxicity study on rats. Organics Inc Report No: 9039 Not GLP, Unpublished	N	ORG
Flucke, W., Thyssen, J.	IIA, 5.2/02	1980a	XXX 1111 / acute toxicity studies. Organics Inc Report No: 8800 Not GLP, Unpublished	N	ORG
Flucke, W., Thyssen, J.	IIA, 5.2/03	1981	XXX 1111 (cis:trans isomer ratio = 11:11) / acute toxicity studies. Organics Inc Report No: 9673 Not GLP, Unpublished	N	ORG

Part 2 Listing by Author of test and study reports and published papers submitted

Reference List,	Active Substance - XXX 1111	Company Name	Month & Year
by Author			List Compiled

Author(s)Annex point / reference numberYearTitle Source (where different from company) Company, Report No GLP or GEP status (where relevant), Published or not	Data Protection Claimed Y/N	Owner
--	--------------------------------------	-------

IIA, 5.2/05	1982b	Determination of acute toxicity (LD ₅₀). Organics Inc Not GLP, Unpublished	N	ORG
ПА, 5.2/04	1982a	XXX 1111 / comparative tests for acute toxicity with various formulation aids. Organics Inc Report No: 10931 Not GLP, Unpublished	N	ORG
ПА, 5.2/06	1984	Determination of acute toxicity (LD ₅₀). Organics Inc Not GLP, Unpublished	N	ORG
IIA, 5.2/07	1987	XXX 1111 / study for acute oral toxicity to rats (formulation acetone and peanut oil). Organics Inc Report No: 15847 GLP, Unpublished	N	ORG
IIA, 5.2/08	1981a	XXX 1111 / acute toxicity for sheep after oral administration. Organics Inc Report No: 9750 Not GLP, Unpublished	N	ORG
IIA, 5.2/09	1981b	XXX 1111 / Akute Toxizität am Hund nach oraler Verabreichung. Organics Inc Report No: Letter Not GLP, Unpublished	N	ORG
ПА, 5.2/11	1982b	Report of acute toxicity - A. Nihon Tokushu Noyaku Scizo Report No: 5378 Organics Inc Report No: 10373 Not GLP, Unpublished	N	NTN
IIA, 5.2/12	1983	Report of acute toxicity - B. Nihon Tokushu Noyaku Seizo Report No: 59261 Organics Inc Report No: 11343 Not GLP, Unpublished	N	NTN
	ПА, 5.2/04 ПА, 5.2/06 ПА, 5.2/07 ПА, 5.2/08 ПА, 5.2/09 ПА, 5.2/11	IIA, 5.2/04 1982a IIA, 5.2/06 1984 IIA, 5.2/07 1987 IIA, 5.2/07 1987 IIA, 5.2/08 1981a IIA, 5.2/09 1981b IIA, 5.2/11 1982b	Organics Inc Not GLP, UnpublishedIIA, 5.2/041982aXXX 1111 / comparative tests for acute toxicity with various formulation aids. Organics Inc Report No: 10931 Not GLP, UnpublishedIIA, 5.2/061984Determination of acute toxicity (LD ₅₀). Organics Inc Not GLP, UnpublishedIIA, 5.2/071987XXX 1111 / study for acute oral toxicity to rats (formulation acetone and peanut oil). Organics Inc Report No: 15847 GLP, UnpublishedIIA, 5.2/081981aXXX 1111 / acute toxicity for sheep after oral administration. Organics Inc Report No: 9750 Not GLP, UnpublishedIIA, 5.2/091981bXXX 1111 / Acute Toxizität am Hund nach oraler Verabreichung. Organics Inc Report No: Letter Not GLP, UnpublishedIIA, 5.2/111982bReport of acute toxicity - A. Nihon Tokushu Noyaku Scizo Report No: 5378 Organics Inc Report No: 10373 Not GLP, UnpublishedIIA, 5.2/121983Report of acute toxicity - B. Nihon Tokushu Noyaku Seizo Report No: 59261 Organics Inc Report No: 11343	IIA, 5.2/04I982aXXX 1111 / comparative tests for acute toxicity with various formulation aids. Organics Inc Report No: 10931 Not GLP, UnpublishedNIIA, 5.2/061984Determination of acute toxicity (LD ₃₀). Organics Inc Not GLP, UnpublishedNIIA, 5.2/071987XXX 1111 / study for acute oral toxicity to rats (formulation acetone and peanut oil). Organics Inc Report No: 15847 GLP, UnpublishedNIIA, 5.2/081981aXXX 1111 / acute toxicity for sheep after oral administration. Organics Inc Report No: 9750 Not GLP, UnpublishedNIIA, 5.2/091981bXXX 1111 / Acute Toxizität am Hund nach oraler Verabreichung. Organics Inc Report No: Letter Not GLP, UnpublishedNIIA, 5.2/111982bReport of acute toxicity - A Nihon Tokushu Noyaku Scizo Report No: 5378 Organics Inc Report No: 10373 Not GLP, UnpublishedN

Month & Year

List Compiled

Reference List, Active Substance - XXX 1111 Company Name by Author

			Title	Data	
Author(s)	Annex point	Year	Source (where different from company)	Protection	Owner
	/ reference		Company, Report No	Claimed	
	number		GLP or GEP status (where relevant),		
			Published or not	Y/N	·

Iyatomi, A., Watanabe, M., Ohta, K.	IIA, 5.2/10	1982a	XXX 1111 / eye and skin irritation study on rabbits. Nihon Tokushu Noyaku Seizo Report No: 54165 Organics Inc Report No: 10365 Not GLP, Unpublished	N	NTN
Klein, O., Weber, H., Suwelak, D.1	IIA, 5.1/09	1983	[U- ¹⁴ C]-C ([U- ¹⁴ C]XXX 1111), fluorobenzene label): biokinetic part of the general metabolism study in the rat. Organics Inc Report No: 11872 Not GLP, Unpublished	N	ORG ,
Löser, E., Schilde, B.	IIA, 5.3/02	1980	XXX 1111 / subchronic toxicity study on rats (three-month feeding experiment). Organics Inc Report No: 9386 Not GLP, Unpublished	N	ORG
Mihail, F.	IIA, 5.2/13	1981a	XXX 1111 / intracutaneous sensitisation test on guinea pigs (Draize-test). Organics Inc Report No: 10222 Not GLP, Unpublished	N	ORG
Mihail, F.	IIA, 5.2/14	1981b	XXX 1111 / test for sensitising effect on guinea pigs (Maximization test according to Magnusson and Klingman). Organics Inc Report No: 10267 Not GLP, Unpublished	N	ORG
Miyamoto, L., Beynon, K.I., Roberts, T.R., Hemingway, R.J., Swaine, H.	IIA, 5.1/10	1981	The chemistry, metabolism and residue analysis of synthetic pyrethroids. Pure & Appl. Chem., Vol. 53, pp. 1976-2022, 1981 Not GLP, Published	N	- /
Pauluhn, J.	IIA, 5.2/17	1987	XXX 1111 / study of the acute inhalation toxicity to rats using OECD guideline No. 403. Organics Inc Report No: 15612 GLP, Unpublished	N	ORG

Appendix 6 Format for the listing of test and study reports and other documentation			or of test and study lished papers submitted
Deference Lie	Active Substance - XXX 1111	Company Name	Month & Year

List Compiled

Author(s)	Annex point / reference number		Title Source (where different from company) Company, Report No GLP or GEP status (where relevant), Published or not	Data Protection Claimed Y/N	Owner	
-----------	--------------------------------------	--	---	--------------------------------------	-------	--

Pauluhn, J.	IIA, 5.2/18	1988a	XXX 1111 / study for sensory irritant potential in the rat (RD ₅₀ determination). Organics Inc Report No: 16693 GLP, Unpublished	N	ORG
Pauluhn, J.	IIA, 5.2/19	1988b	XXX 1111 / study for sensory irritant potential in the mouse (RD ₅₀ determination). Organics Inc Report No: 16713 GLP, Unpublished	N	ORG
Pauluhn, J.	IIA, 5.2/20	1988c	XXX 1111 / study of the blood gases in rats. Organics Inc Report No: 16763 GLP, Unpublished	N	ORG
Pauluhn, J.	IIA, 5.2/21	1989	XXX 1111 / studies of acute inhalation toxicity in the mouse, in accordance with OECD guideline No. 403. Organics Inc Report No: 17765 GLP, Unpublished	Y ^{II}	ORG
Pauluhn, J., Kaliner, G.	IIA, 5.2/16	1983	XXX 1111 / study for acute and subacute inhalation toxicity on chickens. Organics Inc Report No: 11558 Not GLP, Unpublished	N	ORG
Pauluhn, J., Thyssen, J.	IIA, 5.2/15	1982	XXX 1111 / Study for acute inhalation toxicology (effect of formulation agent on inhalation). Organics Inc Report No: 10965 Not GLP, Unpublished	N	ORG
Sachsse, K.	IIA, 5.2/22	1985a	Acute oral toxicity (LD ₃₀) study with XXX 1111 (c.n. XXX 1111) vehicle: cremophor EL 2% in distilled water in the hen. Organics Inc Report No: R3621 GLP, Unpublished	N	ORG
Sachsse, K.	IIA, 5.2/23	1985b	Acute oral toxicity (LD_{50}) study with XXX 1111 vehicle: PEG 400 in the hen. Organics Inc Report No: R3622 GLP, Unpublished	N	ORG

List Compiled

Section 3, Toxicological and Metabolism Studies on the Active Substance (Annex IIA, Point 5)

by Author

			Title	Data	
Author(s)	Annex point	Year	Source (where different from company)	Protection	Owner
	/ reference		Company, Report No	Claimed	
	number	:	GLP or GEP status (where relevant),		
			Published or not	Y/N	

Shaw, H.R., Ayers, J. E., McCann, S.A.	IIA, 5.1/11	1983	Metabolism of XXX 1111 in a dairy cow. Organics Inc Report No: MR86043 Not GLP, Unpublished	Ņ	ORG
Thyssen, J.	IIA, 5.2/25	1982	XXX 1111, formulation in water and influence on acute oral toxicity. Organics Inc Not GLP, Unpublished	N	ORG
Thyssen, J., Kaliner, G., Gröning, P	IIA, 5.2/24	1981	XXX 1111 / neurotoxicity studies on hens. Organics Inc Report No: 9753 Not GLP, Unpublished	N .	ORG
Watanabe, M., Iyatomi, A.	IIA, 5.2/26	1984	Acute inhalation study of XXX 1111 on rats. Nihon Tokushu Noyaku Seizo Report No: 73126 Not GLP, Unpublished	N	NTN
Weber, H., Suwelack, D.	IIA, 5.1/18	1983	Fluorophenyl-U- ¹⁴ C XXX 1111) biokinetic study on rats. Organics Inc Report No: PH11575(F) Not GLP, Unpublished	N	ORG

- 86 -

· · ·

· · ·

Appendix 6

1

PART 3

LISTING OF TEST AND STUDY REPORTS AND PUBLISHED PAPERS NOT SUBMITTED

As in the case of the listing of test and study reports and other documentation submitted (see Parts 1 and 2 of Appendix 6), the listing of test and study reports and published papers not submitted as part of the complete dossier, should cover each section of the dossier separately and should include:

- for each test and study report, its title, source, company and report number;
- for each test and study report, an indication as to whether it is published or unpublished; and
- for each test and study report, an indication as to the reason the test or study report or published paper was not submitted;
- 2 Within sections, the listing should be arranged alphabetically by author. Where for particular authors, there is more than one reference, they should be listed in chronological order. In cases where for a particular author, more than one reference is listed for any one year, the references should be distinguished by inserting letters after the year *i.e.* a, b, c, *etc.*, as appropriate.

3 The reference lists that follow are intended to be illustrative of the required approach and relate to a fictitious compound, *active substance XXX 1111*.

Reference List,	Active Substance - XXX 1111	Company Name	Month & Year
by Author			List Compiled

Author(s) Annex point Year Title Data Author(s) Annex point Year Source (where different from company) Protection Company, Report No Indication of the reason not submitted Claimed Published or not Y/N	ion Owner	Annex point Year	Author(s)
--	-----------	------------------	-----------

Becker, H.	IIA, 5.6.2	1983	Dose-finding embryotoxicity (including	N	ORG
200000, 12.			teratogenicity) study with XXX 1111 in the rat		
			(preliminary study)		
			Organics Inc Report No. R8128 Provides no useful information. Unpublished		
			rovides no useful miormation. Onpublished		
Becker, H.	IIA, 5.6.2	1992a	Second dose range-finding embryotoxicity study	N	ORG
			(including teratogenicity) with XXX 1111 in the rabbit		
			Organics Inc Report No. R5513		
			Provides no useful information. Unpublished		
Becker, H.	IIA, 5.6.2	1993	Dose-finding embryotoxicity (including	N	ORG
			teratogenicity) study with XXX 1111 in the rat		
			(preliminary study)		
			Organics Inc Report No. R5980 Provides no useful information. Unpublished		
		X	rovides no useful miormation. Onpublished		
Becker, H.,	IIA, 5.6.2	1992b	Dose range-finding embryotoxicity study	N	ORG
Biedermann,			(including teratogenicity) with XXX 1111 in the		
K .			rabbit Organics Inc Report No. R5512		l i
			Provides no useful information. Unpublished		
	<u> </u>		-	-	
Flucke, W.	IIA, 5.2.1	1980	XXX 1111, diastereomers - determination of the	N	ORG
			acute toxicity (LD ₅₀) Organics Inc Report No. R1398		
			Method used no longer accepted. Unpublished		
Heimann,	IIA, 5.2.6	1982	Comparative study of Ethyl-4-Aminobenzoate,	N	ORG
K.G.			Formaldehyde, Potassium Penicillin G, and XXX 1111 to test for sensitisation effect using		
			various test methods (Sensitization tests of		
			Draize, Magnusson and Klingman, and Maurer)		
			Organics Inc Report No. 10812		
			Method used no longer accepted. Unpublished		
Heimann,	IIA, 5.2.2	1984	XXX 1111 - determination of acute toxicity	N	ORG
K.G.			(LD50) (Lutrol)		
			Organics Inc Report No R2542, September 25, 1984		
			Method used no longer accepted. Unpublished		
			interior user no renger decepter. Onpuensieu		L

			Title	Data	
Author(s)	Annex point	Year	Source (where different from company)	Protection	Owner
			Company, Report No	Claimed	
			Indication of the reason not submitted		
			Published or not	Y/N	

Każda, S.	IIA. 5.8.2	1979	XXX 1111 - Effect on arterial blood pressure and heart rate Organics Inc Report No. R7359 Test material not identified. Unpublished	N	ORG
Marshall, J.A.	ША, 5.8.2	1985	Effects of pyrethroids on reactions of rats. Fund. Appl. Toxicol. 8, 742 - 748 Study design statistically faulty. Published	N	•
Mihail, F.L.	ПА, 5.2.1	1978	XXX 1111 - TOX I Organics Inc Report No. R8472 Test material not identified. Unpublished	N	ORG
Roberts. M.J.	ША, 5.7	1981	Impact of pyrethroid insecticides on vertebrates. Neuropathol. Appl. Neurobiol. 6, 285 - 289 Test material not identified. Published	N	-
Sanders, W.H.	IIA, 5.7	1986	Toxicological properties of pyrethroids. Critical Reviews in Toxicology 18, 286 - 291, Test material not identified. Published	N	

- 90 -

.

. .

- 91 -

APPENDIX 7

FORMAT FOR THE COMPILATION OF TIER II SUMMARIES - ANNEX II

PART 1

Section 1

Identity of the Active Substance; Physical and Chemical Properties of the Active Substance; Further Information on the Active Substance; Proposals including Justification of the Proposals for the Classification and Labelling of the Active Substance (Annex II, points 1 to 3 and 10)

The example of a summary and assessment of data which follows is intended to illustrate the approach recommended for the preparation of *Tier II* summaries and assessments. The material included has not been critically assessed for its technical content. Although based on a real submission, the data included in the following summary and evaluation has been amended to protect the commercial interests of the owner of the data.

Applicant should be aware that these guidelines are intended to provide a degree of flexibility. Where in particular cases, it is more appropriate to present the data and information in another format, applicants may do so. In such cases it is recommended that the applicant discuss the format proposed with the Competent Authority of the Member State to which application is to be made.

2 Physical and chemical properties of the active substance

Test or Study &	Guideline and	Test material purity and	Findings	Comments	GLP	Reference
Annex point	method	specification			Y/N	
Melting point, freezing point or solidification point (IIA 2.1.1)	OECD 102	XXXX, 98.5% pure, specification 4, Document J	melting point = 117 - 119 °C	OECD 102 is equivalent to EEC A.1	Y	Johnson, 1995
Boiling point (IIA 2.1.2)			1			
Temperature of decomposition of sublimation (IIA 2.1.3)						
Relative density (IIA 2.2)						
Vapour pressure (IIA 2.3.1)						
Henry's law constant (IIA 2.3.2)						

Appendix 7

3

Format for the Compilation of *Tier II* Summaries - Annex II

.

Part 1 Section 1

1

page of

 	 	 	_

Company name Month and year

Active Substance (Name)

Test or Study	Guideline	Test material	Findings	Comments	GLP	Reference
& Annex point	and method	purity and specification			Y/N	
Colour and						
physical state						
(IIA 2.4.1)						
Odour						
(IIA 2.4.2)						
UV/VIS, IR,						
NMR, MS						
spectra (as)						
(IIA 2.5.1)						
UV/VIS, IR,						[
NMR, MS		·				
spectra						
(impurities)						
(IIA 2.5.2)					L	
Solubility in						
water						
(IIA 2.6)		, ,		ļ		
Solubility in						
organic				1		
solvents						
(IIA 2.7)						
n-octanol/water						
partition co-						
efficient				ļ		
(IIA 2.8)					+	
Hydrolysis rate						
at pH 4,7 and 9 under sterile						
conditions in						
the absence of						
light				·	1	
(IIA 2.9.1)						
Direct photo-						
transformation						
(IIA 2.9.2)						
(1112.7.2)						
Quantum yield			l		1	
of direct photo-						
transformation					1	
(IIA 2.9.3)					1	
Dissociation						
constant						
(IIA 2.9.4)						
Estimated					1	
photochemical						1
oxidative						
degradation					1	
(IIA 2.10)						
Flammability						
(IIA 2.11.1)						
						1

Appendix 7 Format for the Compilation of *Tier II* Summaries - Annex II

Company name Month and year

Part 1 Section 1

Active Substance (Name)

page of

Test or Study & Annex point	Guideline and method	Test material purity and specification	Findings	Comments	GLP Y/N	Reference
Auto- flammability (IIA 2.11.2)						. ~
Flash point (IIA 2.12)						
Explosive properties (IIA 2.13)						
Surface Tension (IIA 2.14)						
Oxidizing properties (IIA 2.15)						

Summary and Conclusions

XXXX is a herbicide with xxxxxxxxx structure consisting of two diastereoisomers. Its vapour pressure and volatility are low. Due to its basic properties the water solubility of XXXX varies in the range between pH 3 and 9 from very soluble to soluble. At < 3 its log P_{ow} is not critical in respect to ecological impact and environmental behaviour. Hydrolysis and photolysis are only of minor importance in its degradation in the environment. Its flammability, explosive and oxidizing properties are not critical.

- **94** -

(

•

Appendix 7 Format for the Compilation of Tier II Summaries - Annex II

PART 2

Section 2 Analytical methods (Annex II, Point 4.1 and 4.2)

The example of a summary and assessment of data which follows is intended to illustrate the approach recommended for the preparation of *Tier II* summaries and assessments. The material included has not been critically assessed for its technical content. Although based on a real submission, the data included in the following summary and evaluation has been amended to protect the commercial interests of the owner of the data.

Applicant should be aware that these guidelines are intended to provide a degree of flexibility. Where in particular cases, it is more appropriate to present the data and information in another format, applicants may do so. In such cases it is recommended that the applicant discuss the format proposed with the Competent Authority of the Member State to which application is to be made.

4.2 Methods for the determination of residues

Matrix	Method	Limit of quantification	Reference	
crops	GC-ECD		Peter and Paul, 1992	
wheat		0.01 mg/kg		
grape		0.05 mg/kg		
crops	GC-ECD		Hinz and Kunz, 1993	
wheat		0.01 mg/kg		
grape		0.05 mg/kg		
milk	GC-PND	0.01 mg/kg	Paul and Mary, 1992	
meat, egg	GC-PND	0.05 mg/kg	Paul and Mary, 1992	
soil	HPLC-UV	0.05 mg/kg	Mary and Peter, 1992	
water	GC-MS	0.05 μg/l	Herbert, 1993	
air	HPLC-UV	0.3 μg/m ³	Louise et al., 1994	
blood	GC-MS	0.1 μg/l	Laura and Sean, 1995	

Appendix 7	Format for the Compilation of <i>Tier II</i> Summaries - Annex II		Part 2	Section 2 Analytical methods		
Company name	Month and year	Active Substance (Name)		page of		

4.2.1 Residues in and/or on plants, plant products, foodstuffs (of plant and animal origin), feedingstuffs

4.2.1.1 Description of methods

Peter and Paul, 1992

Residues of xxx in plant material (wheat, grape) were determined according to standard-multi-method DFG S 19 (Specht and Thier, 1987) and supplements to the method (Peter and Paul, 1992). xxx was extracted from the sample material with acetone/water. Water was added in an amount such that, taking into account the water content of the sample, the acetone/water ratio was 2/1. Sodium chloride and dichloromethane were added to the extract leading to a separation of the organic and the aqueous phase. In accordance with the on-line version, cyclohexane/ethyl acetate can be substituted for dichloromethane. The organic phase was evaporated and a cleanup of the residue achieved using gel chromatography with Bio-Beads S-X3. Elution was done with a cyclohexane/ethyl acetate mixture. The fraction containing the residues of xxx was further cleaned on a silica gel column eluted with toluene/acetone. The active substance was determined by gas chromatography with an electron capture detector.

Hinz and Kunz, 1993

The method of Peter and Paul (1992) was validated by Hinz and Kunz (1993). During the inter laboratory validation exercise, two minor modifications to the original method were introduced. In addition, the detector linearity study curve was determined at a standard concentration of 0.025 mg/kg. The second modification was in the ratio of acetone/water used - it was increased from 2:1 to 2.5:1.

Paul and Mary, 1992

Residues of xxx in animal tissues, eggs and milk were determined by gas-chromatography. xxx was extracted from tissue samples and eggs with acetonitrile. An aliquot of the extract was cleaned up using gel permeation chromatography (GPC) followed by elution through alumina and Florisil solid phase extraction cartridges. The eluate was evaporated to dryness and taken up in a known volume of acetone for analysis by gas-chromatography with phosphorus-nitrogen-detection (GC-PND). xxx residues in milk samples were extracted using acetonitrile and partitioned into dichloromethane. The extract was cleaned as described for animal tissue and eggs.

Appendix 7	Format for the Compilation of <i>Tier II</i> Summaries - Annex II		Part 2	Section 2 Analytical metho	ds	
•.				-		<u> </u>
Company name	Month and year	Active Substance (Name)			page	of

4.2.1.2 Validation data for analytical methods for the determination of residues of xxx in food of plant and animal origin

Reference	Matrix	Fortification	Recovery rate [%]		RSD	n
		level [mg/kg]	mean	range	[%]	
Peter and Paul,	wheat	0.01*	95	85-109	8.2	8
1992		0.1	87	80-97	6.1	8
	grape	0.05*	102	99-110	4.2	10
		0.1	99	98-100	1.0	6
Hinz and Kunz,	wheat	0.01*	90	85-100	7.2	4
1993		0.1	89	83-99	9.3	4
	grape	0.05*	102	100-107	3.5	4.
		0.1	92	88-94	3.0	4
Paul and Mary,	milk	0.01*	88	85-100	9.8	6
1992		0.2	93	86-107	14.2	6
	eggs	0.05*	86	78-93	12.3	6
		1.0	91	90-93	2.0	` 3
	muscle	0.05*	· 78	75-80	3.4	6
		1.0	84	80-90	5.0	3
	liver	0.05*	80	73-86	7.3	3

* Limit of quantification, defined by the lowest validated fortification level.

4.2.2 Residues in soil

4.2.2.1 Description of method

Mary and Peter, 1992

xxx and its major soil metabolite (xyz123) can be determined using high performance liquid chromatography (HPLC). The analytes in soil samples were extracted with methanol/water. An aliquot of the extract was then subjected to liquid-liquid partitioning using an acidified sodium chloride solution and dichloromethane. The dichloromethane extract was evaporated to dryness and taken up in a known volume of HPLC mobile phase (acetonitrile/water, gradient) and was analysed by high performance liquid chromatography using UV detection. Quantitative confirmation of residues present may be carried out using HPLC with triple quadrupole mass spectrometry. The method can be run either manually or automated as a robotic system.

Appendix 7	Format for the Compilation of <i>Tier II</i> Summaries - Annex II			Section 2 Analytical methods
Company name	Month and year	Active Substance (Name)		page of

4.2.2.2 Validation data for analytical methods for the determination of residues of xxx in soil

Reference	Matrix	Fortification	Recovery rate [%]		RSD	n
(analyte)		level [mg/kg]	mean	range	[%]	
Mary and Peter						
1992						
(xxx)	soil	0.05	102	99-110	4.2	10
		0.1	99	98-10 0	1.0	6
		0.5	88	85-100	9.8	6
(xyz123)	soil	0.05	86	78-93	12.3	6
		0.1	91	90-93	2.0	3
		0.5	80	73-86	7.3	3

Format for the Compilation of Tier II Summaries - Annex II

PART 3

Section 3 Toxicological and Metabolism Studies on the Active Substance (Annex II, Point 5)

The example of a summary and assessment of data which follows is intended to illustrate the approach recommended for the preparation of *Tier II* summaries and assessments. The material included has not been critically assessed for its technical content. Although based on a real submission, the data included in the following summary has been amended to protect the commercial interests of the owner of the data.

Applicant should be aware that these guidelines are intended to provide a degree of flexibility. Where in particular cases, it is more appropriate to present the data and information in another format, applicants may do so. In such cases it is recommended that the applicant discuss the format proposed with the Competent Authority of the Member State to which application is to be made.

JA ACULC LUAICILY	5.2	Acute	toxicity
-------------------	-----	-------	----------

5.2.1 Oral

Report:Glaza, S.M. (1993c);Acute oral toxicity of technical XXX-YYYYYY in rats;
Hazleton Wisconsin, Madison, WI, USA;
unpublished report no. HWI21201693,
19.04.1993; dates of experimental work: 04.01.1993 to 19.04.1993.

Guidelines: EPA FIFRA, subdivision F, §81-1 (equivalent to EEC method B.2 - Directive 92/69/EEC); deviations: none except that the limit dose was 5000 mg/kg instead of 2000 mg/kg

GLP: Yes (self certification by the laboratory)¹²

Material and methods: Test material: XXX-YYYYYY; Batch FL-921658; Purity: 95.0 % ¹³. The test material was suspended in distilled water and administered to groups of 5 male and 5 female fasted CrI:CD[®]BR rats by oral gavage at a dose level of 5000 mg/kg (application volume 10 ml/kg).

Findings: No mortalities were observed (Table 5.2.1-1) Except for one male which had a soft stool at one hour after dosing, no clinical signs were observed throughout the observation period. No effects on body weight development were noted. At gross necropsy no visible lesions were observed.

¹² In the US, laboratories are responsible for certifying that they have complied with FIFRA GLP requirements. Compliance is verified by the EPA (Environmental Protection Agency, Office of Compliance Monitoring) by means of periodic inspections.

¹³ Details with respect to the purity and content of impurities of the test material are provided in Document J

Appendix 7	Format for the Compil Summaries - Annex		Part 3	Section 3	Toxicological and Metabolism Studies on the Active Substance
Company name	Month and year	Active Subst	ance (Name)		page of

Table 5.2.1-1:	Acute oral	toxicity of	f XXX-YYYYYY
----------------	------------	-------------	--------------

	Males		Ι	Females	
Dose	Mortality	Time of death	Dose	Mortality	Time of death
5000 mg/kg	0/5	-	5000 mg/kg	0/5	-

Conclusion: The oral LD_{50} of the test compound in rats was determined to be greater than 5000 mg/kg. In according with the provisions of Council Directive 67/548/EEC, classification is not required.

5.2.2 Percutaneous

Report:Glaza, S.M. (1993d), Acute dermal toxicity of technical XXX-YYYYYY in rabbits,
Hazleton Wisconsin, Madison, WI, USA, unpublished report No. HWI21201694,
19.04.1993; dates of experimental work: 12.01.1993 to 19.04.1993.Guidelines:EPA FIFRA, Subdivision F, §81-2 (equivalent to EEC method B.3 - Directive
92/69/EEC); deviations: noneGLP:Yes (self certification by the laboratory) 12

Material and methods: Test material: XXX-YYYYY; Batch FL-921658; Purity: 95.0 % ¹³. The moistened (0.9% saline) test material was applied to the shaved skin of Hra:(NZW) SPF rabbits at a dose level of 2000 mg/kg and held in place with an occlusive wrapping.

Findings: No mortalities or clinical symptoms of systemic toxicity were observed during the study period. Body weights were unaffected by treatment. No visible lesions were observed at gross necropsy. One female rabbit was inadvertently sacrificed and necropsied on day 7 instead of day 14.

Table 5.2.2-1:	Acute dermal	toxicity of XXX-YYYYYY
----------------	--------------	------------------------

	Males			Females			
Dose	e	Mortality	Time of death	Dose	Mortality	Time of death	
2000) mg/kg	0/5	-	2000 mg/kg	0/5	-	

Conclusion: The dermal LD_{50} of the test compound in rabbits was determined to be greater than 2000 mg/kg. In according with the provisions of Council Directive 67/548/EEC, classification is not required.

5.2.3 Inhalation

Report:	Hartmann, H.R. (1993), XXX-YYYYYY - acute inhalation toxicity in the rat, Short-term Toxicology, Ciba-Geigy Ltd., 4332 Stein, Switzerland; unpublished report No. 921200, 11.11.1993; dates of experimental work: 08.09.1993 to 22.09.1993
Guidelines	OECD 403, EEC method B.2 - Directive 92/69/EEC; deviations: none
GLP:	Yes (certified laboratory)

- 100 -

Appendix 7	Format for the Compilation of Summaries - Annex II	Tier II Part 3	Section 3	Toxicological and Metabolism Studies on the Active Substance
Company name	Month and year	Active Substance (Name)		page of

- 101 -

Material and methods: Test material: XXX-YYYYYY; Batch P.208009; Purity 95.6 %¹³; Groups of 5 male and 5 female Tif:RAIf (SPF) rats were exposed to the test material. The main exposure parameters were as follows -

Parameter	Value
Flow rate (whole system)	48 L/min
Flow rate (individual tube)	2 L/min
Nominal concentration	5241 mg/m ³
Analytical concentration	$5082 \pm 141 \text{ mg/m}^3 \text{ (n=5)}$
Particle size MAAD/GSD	3.4 μm/2.2
Particles $< 7 \mu m$ (% w/w)	82
Particles < 3 µm (% w/w)	44

Findings: No mortalities were recorded during the study (Table 5.2.3-1). Clinical signs in both sexes included piloerection, hunched posture, and dyspnea, which cleared by day 3. Body weight gain was in the expected range and comparable to that of control rats. There were no observable abnormalities at gross necropsy.

 Table 5.2.3-1: Acute inhalation toxicity of XXX-YYYYYY

Males			Females			
Dose	Mortality	Time of death	Dose	Mortality	Time of death	
5082 mg/kg	0/5	-	5082 mg/kg	0/5	-	

Conclusion: The acute inhalation LC_{50} of the test material in albino rats was determined to be greater than 5082 mg/m³. In according with the provisions of Council Directive 67/548/EEC, classification is not required.

5.2.4 Skin irritation

Report:	Glaza, S.M. (1993a); Primary dermal irritation of CGA-277476 technical in rabbits;
	Hazleton Wisconsin, Madison, WI, USA; unpublished report No. HWI21201695,
,	11.03.1993; dates of experimental work: 11.01.1993 to 14.01.1993.

Guidelines: EPA FIFRA, Subdivision F §81-5 (equivalent to EEC method B.4 - Directive 92/69/EEC);); deviations: 6 instead of 3 rabbits were used - a regulatory requirement in the USA.

GLP: Yes (self certification by the laboratory)¹²

Materials and methods: Test material: XXX-YYYYYY; Batch FL-921658; Purity: 95.0 % ¹³; The moistened test material (0.9% saline) was applied to the shaved skin of 4 male and 2 female Hra: (NZW) SPF rabbits. The application area was covered with a 2.5 x 2.5 cm gauze pad secured with paper tape and overwrapped to provide a semiocclusive dressing.

Appendix 7	Format for the Con Summaries - Au	•	Part 3	Section 3	Toxicological and Metabolism Studies on the Active Substance	5
Company name	Month and year	Active Substa	nce (Name)		page of	-

Findings: Very slight (barely perceptible) erythema was observed in 2/6 rabbits, 4 hours after application. No signs of skin irritation were present at 24, 48 and 72 hours (Table 5.2.4-1).

			Oedema									
Animal no	44529	44530	44531	44478	44448	44286	44529	44530	44531	44478	44448	44286
after 4 hr	0	1	0	1	0	Ō	0	0	0	0	0	0
after 24 hr	0	0	0	0	0	0	0	0	0	0	0	0
after 48 hr	0	0	0	0	0	0	0	0	0	0	0	0
after 72 hr	0	0	0	0	0	0	0	0	0	0	0	0
mean score 24-72 h		0.0 0.0										
Additional criteria spe	Additional criteria specified in Directive 93/21/EEC Point 3.2.6.1 fulfilled: Yes/No											

Conclusion: On the basis of the degree of skin reaction observed (mean skin irritation scores 24 to 72 hours after removal of the test article), and the criteria specified in Council Directive 67/548/EEC, the test compound does not classify as a skin irritant

5.2.5. Eye irritation

Report:

Glaza, S.M. (1993b); Primary eye irritation of technical XXX-YYYYYY in rabbits; Hazleton Wisconsin, Madison, WI, USA; unpublished report No. HWI21201696, 11.03.1993; dates of experimental work: 11.01.1993 to 16.01.1993

Guidelines: EPA FIFRA, Subdivision F §81-4 (equivalent to EEC method B.5 - Directive 92/69/EEC); deviations: 9 instead of 3 rabbits were used, the eyes of six rabbits remained unwashed (regulatory requirement in the USA); the eyes of the remaining 3 animals were washed 30 seconds after instillation of the test article.

GLP: Yes (self certification by the laboratory)¹²

Materials and methods: Test material: XXX-YYYYY; Batch FL-921658; Purity: 95.0 % ¹³. Each Hra:(NZW) SPF rabbit received 0.03 g (weight equivalent of 100 μl) of XXX-YYYYYY, placed into the elevated lower lid of the right eye.

Findings: Slight conjunctival redness was observed in the unwashed eyes of 2/6 rabbits 1 hour after application. No signs of irritation were present at 24, 48 and 72 hours in unwashed eyes (Table 5.2.5-1). In washed eyes no signs of ocular irritation were noted 1, 24, 48 and 72 hours after instillation.

			Co	mea		Iris			0	Conju	uncti	va-r	edne	S S	C	onju	ncti	va-cł	emo	sis				
Time/ Rabbit	1	2	3	4	5	6	1	2	3	4	5	6	1	2	3	4	5	6	1	2	3	4	5.	6
1 hour	0	0	0	0	0	0	0	0	0	0	0	0	0	1	0	0	1	0	0	0	0	0	0	0
24 hours	0	0	0	0	0	0	0	0	0	0	0	0	0	0	0	0	0	0	0	0	0	0	0	0
48 hours	0	0	0	0	0	0	0	0	0	.0	0	0	0	0	0	0	0	0	0	0	0	0	0	0
72 hours	0	0	0	0	0	0	0	0	0	0	0	0	0	0	0	0	0	0	0	0	0	0	0	0
mean scores 24-72 h			0	.0					0	.0				,	0	.0					C	0.0		been seen
Additional criteria in D	irect	ive 9	3/21	/EEC	Poi	nt 3.2	2.6.2	fulfi	led:	Yes/	No								•					

Table 5.2.5-1: Eye irritation scores according to the Draize scheme - unwashed eyes

Appendix 7	Format for the Co Summaries - A	ompilation of <i>Tier II</i> nnex II	Part 3	Section 3	Toxicological and Metabolism Studies on the Active Substance
Company name	Month and year	Active Substa	unce (Name)		page of

- 103 -

Conclusion: On the basis of reactions observed (mean eye irritation scores 24 to 72 hours after instillation of the test article), and the criteria specified in Council Directive 67/548/EEC, the test compound does not classify as an eye irritant.

5.2.6 Skin sensitization

Two sensitization studies were carried out: a non-adjuvant 'Closed Patch test' (according to Buehler) and an adjuvant 'Maximization test' according to Magnusson and Klingman.

5.2.6.1 Closed Patch test

Report:Glaza, S.M. (1993e); Dermal sensitization study of XXX-YYYYYY technical in
Guinea pigs - Closed Patch technique; Hazleton Wisconsin, Madison, WI, USA;
unpublished report No. HWI21204587, 30.04.1993; dates of experimental work:
12.01.1993 to 15.02.1993.

- Guidelines: EPA FIFRA, Subdivision F, §81-6 (equivalent to EEC method B.6 Buehler test -Directive 92/69/EEC); deviations: the test group consisted of only 10 animals. The positive control group consisted of only 4 animals. A group of 10 naive (previously untreated) control animals were used as a negative control group. It is not considered that these deviations effect the validity of the study.
- GLP: Yes (self certification by the laboratory)¹²
- Material and methods: Test material: XXX-YYYYYY; Batch FL-921658; Purity: 95.0 % ¹³. In a preliminary irritation screen, no signs of dermal irritation with 25, 50, 75% or undiluted material were revealed. Accordingly the undiluted test article (*i.e.* the maximum subirritant concentration) was used for induction and challenge. After the induction and challenge applications, the test sites were observed for erythema reactions at 24 and 48 hours following patch removal according to the Buehler scoring scale. DNCB (2,4-dinitrochlorobenzene) served as positive control. For induction 0.4 ml of 0.3 % w/v DNCB in 80 % v/v ethanol in deionized water was used. The challenge was done using 0.4 ml of 0.1 % w/v DNCB in acetone.

Findings: During the induction phase with test-compound, no signs of dermal irritation were noted. The positive control animals displayed moderate to severe signs of skin irritation. Allergic skin reactions did not occur 24 or 48 hours after challenge application in test-compound treated or in negative control animals (Table 5.2.6-1). In all four positive control group moderate signs of allergic skin reactions (erythema) were noted, indicating that the animals were sensitized against DNCB.

Table 5.2.6-1: Closed patch test: Number of animals with signs of allergic skin reactions

Scored after	24 h	-48 h
Negative control	0/10	0/10
Test group	0/10	0/10
Positive control	4/4	4/4

Conclusion: sensitizing properties. In a modified Buehler test, there was no evidence that the test compound has

Appendix 7	• Format for the Co Summaries - A	ompilation of <i>Tier II</i> nnex II	Part 3	Section 3	Toxicological and Metaboli on the Active Substance	sm Studies
Company name	Month and year	Active Substan	ice (Name)			page of

5.2.6.2 Maximization test

Report: M. Drew, J. Kerr (1992); XXX-YYYYYY - Skin sensitising effect in guinea pigs (Maximization Test according to Magnusson and Klingman); Organics Inc, unpublished report No.: 21687 (August 21, 1994; report) and 21644A (July 07, 1996; addendum); Organics Inc, Institute of Toxicology, Castlebar, Ireland; dates of experimental work: April 1991 - May 1991.

Guidelines: OECD 406 (equivalent to EEC method B.6 - Directive 92/69/EEC); deviations: none

GLP: Yes (certified laboratory)

Material and methods: Test material: XXX-YYYYYY; Batch FL 921658; purity: 95.6 % ¹³, in 0.9 % NaCl solution / Cremophor EL (2 % w/v); applied at 0.1 ml/injection intradermally to guinea pigs (BOR:DHPW): 5 % (intradermal application) 6 % (topical application, 1 week after intradermal induction); 0.5 %, 1.0 % (first challenge, 3 weeks after intradermal induction); 0.05 %, 0.1 % (second challenge, 4 weeks after intradermal induction)

Findings: Range finding for intracutaneous induction: One guinea pig was injected intradermally with 0.1 ml of the test article as the following concentrations: 0 %, 1 %, 2.5 %, 5 %. The injection sites were assessed after 24 and 48 hours with the following results: 0 % no reaction; 1 % - 5 % grey region with red margin

Range finding for topical induction: 4 concentrations were tested twice on 4 guinea pigs. The results of the treatment for 24 hours under occlusive conditions with 4 dressings soaked in 0.5 ml of the test material are shown in Table 5.2.6.2-1.

	6	%	12	%	25	%	50	%
Hours	48	72	48	72	48	72	48	72
1st test	4	4	4	4	4	4	4	4
	0.5	%	1	%	3	%	6 '	%
Hours	48	72	48	72	48	72	48	72
2nd test	0	0	0	0	0	0	4	4

 Table 5.2.6.2-1: Number of animals exhibiting skin reddening in the range-finding test for topical induction (48 and 72 hours after application)

1st and 2nd challenge: Clinical Signs: The treatment was tolerated by all animals - there were no visible effects. The body weight gain of the treatment group of animals corresponded to that of the control groups.

Local findings: After the first challenge, 14 out of 20 test-group animals responded to the 1 % test material while none of 9 control animals showed skin reactions; 5 animals showed a positive response to the 0.5 % concentration. No skin reactions were observed following the second challenge.

- 104 -

Appendix 7	Format for the Compilation of Summaries - Annex II	Tier II Part 3	Section 3	Toxicological and Metaboli on the Active Substance	sm Studies
Company name	Month and year	Active Substance (Name)		·	page of

Table 5.2.6.2-2: Number of animals exhibiting skin reactions in the maximisation test (48 and 72 hours after initiation of challenge)

		Test substan	ce group	•	1st and 2nd co	2nd control group				
	Test	patch	Contro	pl patch	Test	patch	Contro	ol patch		
Hours	48	72	· 48	72	48	72	48	72		
1st - 1 %	11	10	0	0	0	0	2	2.		
1st - 0.5 %	. 4	. 2	1	0	0	0	1	1		
2nd - 0.1 %	0	0	0	0	0	0	0	0		
2nd - 0.05 %	1	0.	0	0	0	0	0	0		

Following the first challenge x % and x % of the test animals exhibited skin redness to the 1 % and 0.5 % test material concentrations respectively, while none of the control animals reacted. After the 1st challenge xx out of xx test-group animals responded to the 1 % concentration while none of xx control animals showed skin reactions; xx animals exhibited a positive reaction to the 0.5 % concentration.

Conclusion: XXX-YYYYYY has skin sensitizing potential under the conditions of the Maximization Test. Skin sensitization was not provoked following the second challenge.

5.2.7 Summary of acute toxicity:

Table 5.2.7-1: Overview of acute toxicity studies with XXX-YYYY	YYY	<u> </u>
---	-----	----------

Parameter	Species	Result	Reference
Acute oral LD ₅₀	Rat	> 5000 mg/kg	Glaza, 1993c
Acute dermal LD ₅₀	Rabbit	> 2000 mg/kg	Glaza, 1993d
Acute inhalation LC_{50} (4 h)	Rat	$> 5082 \text{ mg/m}^3$	Hartmann 1993
Acute skin irritation	Rabbit	non irritant	Glaza, 1993a
Acute eye irritation	Rabbit	non irritant	Glaza, 1993b
Skin sensitization - Buehler test	Guinea pig	non-sensitizing	Glaza, 1993e
- Maximization test	Guinea pig	sensitizing	Drew and Kerr, 1992

XXX-YYYYYY is of low toxicity. Slight signs of dermal and ocular irritation were noted after application to the skin and eye of rabbits. In a Buehler type sensitization test, XXX-YYYYYY was found to have no sensitizing potential. In a maximization test according to Magnusson and Klingman one out of twenty animals (5 %) displayed signs of allergic skin reactions.

	for the Compilation of Tier II Part 3 Section 3 Toxicological and Metabolism Studies umaries - Annex II on the Active Substance
Company name Month and	d year Active Substance (Name) page of
5.3 Short-term to	xicity
5.3.1 Oral 28-day st	udies
5.3.1.1 Rat	
Report:	F. Keller, P. Gears (1992): XXXX - Subacute oral toxicity study in rats (feeding study). Organics Inc, unpublished report No. 21644 (August 21, 1994; report) and 21644A (July 07, 1996; addendum); Organics Inc, Institute of Toxicology, Castlebar, Ireland, (Dates of experimental work: April 1991 - May 1991).
Guidelines:	OECD 407 » EEC B.7.
GLP:	yes (certified laboratory).
Deviations:	The report was not audited by Quality Assurance. There is no mention of the analysis of the diet to confirm dose levels.
Material and methods:	Groups of 10 male and 10 female Wistar rats received XXXX (purity 94.6 %; specification 00 - Document J) in the feed at concentrations of 0, 11, 111 or 111 ppm for 4 weeks. Five male and 5 female animals from each dose group were selected for haematology, clinical chemistry, urinalyses and histopathology. In order of increasing doses the treated rats ingested the equivalent of: males: 1.1, 11.1, and 11.1 mg/kg bw/day; females: 1.1, 11.1 and 11.1 mg/kg bw/day of XXXX.
Findings:	•

- 106 -

Findings:

<u>General observations</u>: Survival rates were unaffected at levels up to and including 1111 ppm. Female rats exhibited slight transient apathy at 1111 ppm. Food and water intake did not differ significantly from those in controls throughout the entire study. A transient retardation of body weight development occurred in males of the 1111 ppm group (Tab.: 5.3.1.1-1).

	0 ppm	11 ppm	111 ppm	1111 ppm
Males				
Day 0	92	93	92	92
Day 6	126	128	124	118 ++
Day 14	171	172	168	157 ++
Day 21	202	204	200	190 +
Day 28/29	232	236	232	221
Females				
Day 0	84	82	84	84
Day 28/29	155	153	159	153

Table 5.3.1.1-1: 4-week feeding study in rats: Body weights (g/animal/d)

+ U-test, 1 % significance level; ++ U-test, 5 % significance level

Appendix 7	Format for the Compilation of Tier II	Part 3	Section 3 Toxicological and
	Summaries - Annex II		on the Active Sub

d Metabolism Studies bstance

Company name Month and year

Active Substance (Name)

page of

Table 5.3.1.1-2: 4-week feeding study in rats: Haematology and clinical chemistry

	0 ppm	11 ppm	111 ppm	1111 ppm
Males	•			
LEUCO [10 ⁹ /1]	5.9	7.6	7.6	6.8 +
SEGM [%]	5.2	5.8	6.2	3.5 +
PROT [g/l]	59.0	57.8	58.2	54.8 ++
CHOL [mmol/l]	2.32	2.14	2.22	1.87 ++
Na [mmol/l]	144	144	144	143 +
Females				
CREA [mcmol/l]	50	61	44	39 +
Glucose [mmol/l]	4.75	4.60	4.55	4.18 ++
Na [mmol/l]	144	145	143	142 +

+ U-test, 1 % significance level; ++ U-test, 5 % significance level

Haematology, clinical chemistry, urinalysis: Haematology tests afforded no evidence of a treatmentrelated effect on the red or white blood cell population, or on the haematopoetic organs at levels up to and including 1111 ppm. Leucocyte counts (LEUCO) were elevated, and the numbers of polymorphs (SEGM) were lower in male rats at 1111 ppm. The clinical chemistry of liver tissue showed elevated levels of the cytochrome P-450 mono-oxygenase system (P 450) in male 1111 ppm group rats. In the 1111 ppm group, the males exhibited lower protein (PROT) and cholesterol (CHOL) levels, and the females lower creatinine (CREA) and glucose concentrations. The sodium (Na) levels in both sexes were lower than in the controls (Tab.: 5.3.1.1-2).

Gross pathology, organ weights, histopathology: In the 1111 ppm group, the absolute brain weights were reduced in males, and the relative spleen weights were increased in females. Relative liver weight was elevated in males at 111 ppm and above (Tab.: 5.3.1.1-3). Slight to moderate fatty deposits in the hepatocytes were observed in the livers of male and female rats in the groups treated with doses of 111 ppm and above. The incidence/severity of this finding in the 11 ppm group was not significantly different from that in the controls. Hyperkeratosis of the oesophageal mucosa was observed at 111 ppm and above. In addition one female 1111 ppm group animal exhibited moderate hyperplasia of the urinary bladder epithelium. These findings are regarded as treatment-related effects probably arising from the strong irritant properties of XXXX. Ophthalmic examinations afforded no evidence for treatment related changes of the eves.

Table 5.3.1.1-3: Results of a 4-week feeding study in rats: Organ weights

	0 ppm	11 ppm	111 ppm	1111 ppm
Males				1
absolute brain weight [mg]	1734	1711	1753	1674 +
relative liver weight [mg/100g]	4276	4415	4507 ++	4429 +
Females				,
relative spleen weight [mg/100g]	211	229	230	243 +

+ U-test, 1 % significance level; ++ U-test, 5 % significance level

Conclusion:

No-observed-effect level: 11 ppm; equal to 1.1 mg/kg bw/day (males); 1.1 mg/kg bw/day (females) - based on the histopathology findings (hyperkeratosis of oesophagus mucosa) at 111 ppm

Appendix 7	Format for the Compila Summaries - Annex I		Part 3		ical and Metabolism Studies tive Substance
Company name M	onth and year	Active Subst	ance (Name)	、 	page of
5.3.1.2 Rat					
Report:	unpublished addendum);	l report No. 2184	l (August 21, Institute of 7	1994; report) and Foxicology, Castle	y in rats. Organics Inc, 21644A (July 07, 1996; ebar, Ireland, (Dates of
Guidelines:	OECD 407	» EEC B.7. Devi	iations: none		
GLP:	yes (certifie	d laboratory)			
Deviations:	Histopathol	ogy was carried or	ut on 2 male	and 2 female rats j	per dose level only.
Material and me	(purity 93.6 mg/kg bw o	5 %; specification ver a period of 4 v re selected for	00 - Docun weeks. Five	nent J) at daily do male and 5 female	star rats received XXXX uses of 0, 11, 11 or 111 e animals from each dose nistry, urinalyses and

Findings:

<u>General observations</u>: In all dose-groups clinical symptoms such as salivation, tremor, digging and preening activities were observed after application. These findings and the elevated water intake are regarded to be the result of the local irritant action of XXXX. At 111 mg/kg bw, body weight development was reduced (Table 5.3.1.2-1). Survival rates were unaffected in all dose groups.

<u>Haematology, clinical chemistry, urinalysis</u>: The results of clinicochemical tests with liver tissue indicated an induction of hepatic enzymes. This was manifested by elevated N-demethylase activities (N-DEM) at 111 mg/kg bw/d in males and elevated cytochrome P-450 figures (P 450) at 11 mg/kg bw/d and above in males and at 111 mg/kg bw/d in females. The ASAT and ALAT (males) and SAP (females) activities were higher than in controls at 111 mg/kg bw/d. The ASAT activity in males was also increased at 11 mg/kg bw/d. The albumin levels were depressed in both sexes at 111 mg/kg bw/d. In addition, the males in this group exhibited depressed creatinin levels (CREA). In the females triglyceride (TRIGL) at 11 mg/kg bw/d and above and protein levels (PROT) were reduced (Table 5.3.1.2-2).

	Table 5.3.1.2-1: Resul	ts of a 4-week gavag	e study in rats: Bod	y weights (g/animal/d)
--	------------------------	----------------------	----------------------	------------------------

	0 mg/kg bw	11 mg/kg bw	11 mg/kg bw	111 mg/kg bw
Males				
Day 0	102	101	99	102
Day 14	179	178	176	155 +
Day 28/29	241	240	243	222 +
Females				
Day 0	93	91	93	93
Day 14	140	141	137	132 ++
Day 28/29	166	177	165	144 +

+ U-test, 1 % significance level; ++ U-test, 5 % significance level

- 108 -

Appendix 7	Format for the Compilation of Tier II	Part 3	Section 3 Toxicolo	gical and Metabolism Studies
	Summaries - Annex II		on the A	ctive Substance
			•	

Company name Month and year Active Substance (Name)

page of

Table 5.3.1.2-2: Results of a 4-week gavage study in rats: Clinical chemistry

	0 mg/kg bw	· 11 mg/kg bw	11 mg/kg bw	111 mg/kg bw
Males	· · · · · · · · · · · · · · · · · · ·			
N-DEM [mU/g]	125.1	151.4	159.9	189.9 ++
P 450 [nmol/g]	41.8	43.8	49.4 ++	57.7 ++
ASAT [U/I]	33.6	39.5	44.4 ++	42.8 +
ALAT [U/I]	33.6	33.8	38.7	48.9 ++
ALBUMIN [g/l]	32.2	31.7	31.2	30.3 +
CREA [mcmol/1]	52	52	49	43 +
Females				
N-DEM [mU/g]	61.8	51.4	57.0	72.1
P 450 [nmol/g]	36.8	35.7	38.8	48.4 ++
SAP [U/1]	238	242	265	297 +
TRIGL [mmol/1]	1.19	0.80 ++	0.85	0.55 +
ALBUMIN [g/l]	35.2	35.1	35.7	32.3 ++
PROT [g/l]	65.9	65.0	66.2	60.8 ++

+ = U-test, 1 % significance level; ++ = U-test, 5 % significance level

<u>Gross pathology, organ weights, histopathology</u>: The elevated relative liver weights determined in animals of the 111 mg/kg bw/d group (Table 5.3.1.2-3) correlated with the results of the clinicochemical tests. In the histopathological examination very slight degenerative effects were seen in hepatocytes of high dose group animals (minimal hepatocellular steatosis in the periportal lobular zones). The other histopathological findings obtained in animals receiving 111 mg/kg bw/d are regarded to be causally related to the strong irritant effect of XXXX on mucosal tissue:

- simple hyperplasia of the urinary bladder epithelium in females;
- hyperkeratosis of the cornifying, multilayer squamous epithelium of the forestomach mucosa in both sexes.

The ophthalmic examinations afforded no evidence for damage to the eyes in the groups treated at doses up to and including 11 mg/kg bw/d. However, the finding that lens fibres were visible in animals receiving 111 mg/kg bw/d is regarded to be treatment-related.

	0 mg/kg bw	11 mg/kg bw	11 mg/kg bw	111 mg/kg bw
Males				
Liver	3900	4086	3972	4322 ++
Spleen	210	. 233	219	253 ++
Kidneys	658	684	696 -	743 ++
Testes	1217	1248	1187	1357 ++
Females				
Pituitary	7	5	6	5 +
Adrenals	29	27	30	32 +
Liver	4170	4256	4302	4435 +

Table 5.3.1.2-3: Results of a 4-week gavage study in rats: Relative organ weights (mg/l	(00 g)

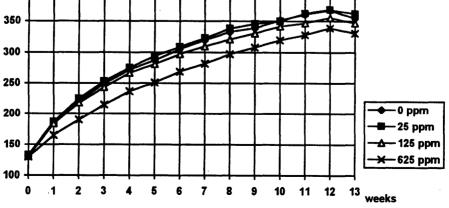
+ U-test, 1 % significance level; ++ U-test, 5 % significance level

Conclusion:

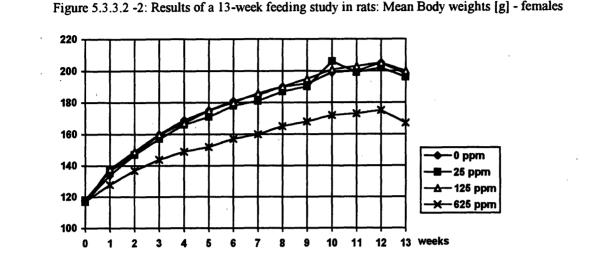
XXX was tolerated without systemic adverse effects at a dose of 11 mg/kg bw With regard to systemic effects, the NOEL was 11 mg/kg bw/day based on liver enzyme induction at 11 mg/kg bw/day.

- 110 -

		- 110 -	
Appendix 7	Format for the Com Summaries - Ann		gical and Metabolism Studies ctive Substance
Company name	Month and year	Active Substance (Name)	page of
5.3.2 Oral	90-day studies		
5.3.3.2 Rat			
Report:	administr unpublisk	, E. Hagen (1992a): XXXX - Subchronic toxicity ration in the diet with a four-week recovery p ned report No.: 21627 No. (July 07, 1996); O gy, Castlebar, Ireland, (Dates of experimental w	period). Organics Inc, rganics Inc, Institute of
Guidelines:	OECD 40	98 » FIFRA § 83-1 » 67/548/EEC.	
GLP:	yes (certif	fied laboratory)	
Deviations:		and thyroxine in the blood were measured ents. In addition P450 levels in the blood were me	
Material and	%; specif over a pe sex were observed equivalen	f 10 male and 10 female Wistar rats were administ faction 00 - Document J) at levels of 0, 11, 111 riod of 13 weeks. Additional recovery groups ma treated at levels of 0 or 111 ppm over a period for four weeks. In order of increasing doses the t of: males: 1.1, 11.1, and 11.1 mg/kg bw/day; fer //day of XXXX.	or 611 ppm in their diet de up of ten rats of each d of 13 weeks, and then treated rats ingested the
Findings:			
<u>General observ</u> ungroomed coa	vations: At 611 j at. These findings w	ppm, several animals exhibited a depressed ge ere reversible.	neral condition and an
Figure	e 5.3.3.2 -1: Results o	f a 13-week feeding study in rats: Mean Body weig	ghts [g] - males
400 T	<u> </u>		
350 -			
300 -			
250 -			



Appendix 7	Format for the Compilation of 7 Summaries - Annex II	nmaries - Annex II on the Active Substance	5		
Company name	Month and year	Active Substance (Name)		page of	



The retarded body weight gains observed at the high-dose level were not fully reversible within a post observation period of four weeks (Fig.: 5.3.3.2). Food intake was not affected at levels up to 611 ppm. Animals drank slightly less water at 611 ppm.

<u>Haematology, clinical chemistry, urinalysis</u>: No adverse effects on red and white blood cell numbers were detected at levels up to 611 ppm. Evidence of impaired blood coagulation (transiently lower thrombocyte counts (THRO) and elevated Hepato-Quick readings (HQUICK) could be seen in the high-dose group, but no longer existed following the recovery period. Cytochrome P-450 levels (P 450) in the liver samples from rats treated over a period of 13 weeks showed a statistical significant increase at 111 ppm and above in males. Effects on the liver were observed in high-dose group animals: liver enzyme activities in the serum (aspartate-and alanine-aminotransferase, alkaline phosphatase) were elevated in both sexes. Blood cholesterol (CHOL) levels were depressed to a statistically significant extent in both sexes of the high-dose group. No evidence of disturbances in the kidney function or damage to the kidneys were found at levels up to 611 ppm.

		0 ppm			11 ppm			111 ppm			611 ppm	1
Week	5	13	17	5	13	17	5	13	17	5	13	17
Males												
THRO [10 ⁹ /1]												
HQUICK [sec]												
P 450 [nmol/g]												
ASAT [U/I]												
ALAT [U/I]							1					
SAP [U/I]										T		
CHOL [mmol/l]	2.28	2.46	2.42	2.29	2.53		2.32	2.50		1.68	2.00+	1.95
			re							++		re+
Females												
THRO [10 ⁹ /1]												
HQUICK [sec]												
ASAT [U/I]	_											
ALAT [U/I]												
SAP [U/I]												
CHOL [mmol/1]	2.44	2.14	2.19	2.35	2.13		2.20	2.04		1.60	1.51	1.87
			re							++	++	re++

re recovery groups; + U-test, 1 %; ++ U-test, 5 %

- 111 -

Appendix 7	Format for the Compilation of Tier II	Part 3
	Summaries - Annex II	

Section 3 Toxicological and Metabolism Studies on the Active Substance

Company name	Month and year	Active Substance (Name)	page of

Table 5.3.3.2-2: Results of a 13-week feeding study in rats: Incidence of treatment related histopathological findings

	0 ppm	11 ppm	111 ppm	611 ppm
	m / f	m / f	m / f	m / f
BLADDER UROTHEL (no. examined)	10 / 10	10 / 10	10 / 10	10 / 10
- hyperplasia (multifocal)	0 / 0	0 / 0	0 / 0	3 / 4
TONGUE (no. examined)	10 / 10	10 / 10	10 / 10	10 / 10
- hyperkeratosis	0 / 0	0 / 0	0 / 0	7 / 10
OESOPHAGUS (no. examined)	10 / 10	10 / 10	10 / 10	10 / 10
- hyperkeratosis	1 / 0	0 / 0	9 / 5	10 / 10
- hyperplasia/ hypertrophy	1 / 0	0 / 0	9 / 5	10 / 10
FORESTOMACH (no. examined)	10 / 10	10 / 10	10 / 10	10 / 10
- hyperkeratosis	0 / 0	0 / 0	1 / 0	3 / 8
LIVER (no. examined)	10 / 10	10 / 10	10 / 10	10 / 10
- hyaline droplets	0 / 0	0 / 0	0 / 0	3 / 0

<u>Gross pathology, organ weights, histopathology</u>: Slight degenerative liver changes (hyaline droplets) were observed in three of ten males in the high dose group. These effects were no longer manifest or were observed to a lesser degree after 4 weeks recovery. The urinary bladder epithelia of several 611 ppm animals exhibited hyperplastic change. This change turned out to be reversible. Hyperkeratosis in the superficial epithelium was determined in both sexes at 111 ppm and above (in oesophagus and forestomach) and at 611 ppm (in the tongue), and was also accompanied by hyperplastic changes and hypertrophy in the oesophagus of the affected animals. Hyperkeratosis, which also occurred in a few control rats, could no longer be observed, or was only seen at a considerably lower incidence, at the end of the recovery period (Table 5.3.3.2-2). The ophthalmic examinations and histopathology afforded no evidence for oculotoxic effects at 611 ppm.

Conclusion: NOEL: 11 ppm, equivalent to: 1.1 mg/kg bw/day (males), 1.1 mg/kg bw/day (females), based on histopathological findings in the liver at 111 ppm.

5.3.2.2 Mouse

Report:R. Elbers, E. Hagen (1992b): XXXX - Subchronic range-finding test for a two-year
study in B6C3F1 mice (administration in the diet over a period of about 13 weeks).
Organics Inc, unpublished report No.: 21022 (July 07, 1996); Organics Inc, Institute
of Toxicology, Castlebar, Ireland. (Dates of experimental work: April 1991 - May
1991).

Guidelines: OECD 408 » FIFRA § 83-1 » 67/548/EEC

GLP: yes (certified laboratory)

Deviations: none.

Material and methods: Groups of 10 male and 10 female B6C3F1 Mice were administered XXXX (purity 94.6 %; specification 00 - Document J) at levels of 0, 1, 11, 111 or 1111 ppm in their diet over a period of 13 weeks. In order of increasing doses the treated rats ingested the equivalent of: males: 1.1, 11.1, and 11.1 mg/kg bw/day; females: 1.1, 11.1 and 11.1 mg/kg bw/day of XXXX.

Appendix 7	Format for the Com Summaries - Anr	-	Part 3	Section 3	Toxicological and Metabolism Studi on the Active Substance	ies
Company name	Month and year	Active Substa	nce (Name)		page (of

- 113 -

Findings:

<u>General observations</u>: At 1111 ppm depressed general condition and emaciation, hair loss and ungroomed fur were observed in isolated male mice. In this dose group mice exhibited desiccated or crusted areas of skin at the auricles and/or tail, which on histological examination was shown to represent marked epidermal hyperplasia. Minimal epidermal hyperplasia was also observed in the histology of the auricles in several 111 ppm males. Two males and one female died with causal relationship to the treatment at 1111 ppm. A slightly elevated rate of mortality was noted in both sexes at the high dose. Food and water intakes underwent no significant effect at levels up to 111 ppm. At the high dose, females consumed less food, and males drank more water than the control animals (Table 5.3.2.2-1). The body weight development was not altered to a toxicologically relevant extent at 1 ppm in males, or at levels up to 111 ppm in females. Marginal effects on the weight development were noted in males at 11 and 111 ppm. At the high dose, males and females initially lost weight. As the study progressed, growth in the males was retarded, but was unaffected in females at 1111 ppm.

	0 ppm	1 ppm	11 ppm	111 ppm	1111 ppm
Food intake (g/kg bw/d) m	283.7	308.3	311.8	276.4	286.1
f	378.4	366.4	356.5	394.7	323.2
Water intake (g/kg bw/d) m	281.7	298.3	316.2	297.7	385.0
f	331.9	344.7	366.1	367.8	362.5

<u>Haematology, clinical chemistry, urinalysis</u>: Haematology tests performed at the end of the study afforded no evidence of treatment-related effects on the red blood cell population at levels up to 1111 ppm. Leukocyte counts (LEUCO) in both sexes were slightly elevated, but the differential blood count remained unaffected at 1111 ppm. Significantly fewer thrombocytes (THRO) were counted in the high-dose group than in the other groups. The results for urea and cholesterol (CHOL) were situated within the normal physiological range at levels up to 1111 ppm, but were elevated (urea) or depressed (cholesterol) to a statistically significant extent at the high dose in both sexes (Table 5.3.2.2-2).

<u>Gross pathology, organ weights, histopathology</u>: Increased centrilobular fatty change of the hepatic lobules (in isolated females at 111 ppm and above), as well as elevated liver weights (Table 5.3.2.2-3) and hepatocellular hypertrophy (both at 1111 ppm) (Table 5.3.2.2-4) were interpreted as evidence of a change in metabolic function in the liver. The epithelium of the urinary bladder and renal pelvis exhibited hyperplastic changes in the 1111 ppm group mice. Effects on the kidneys such as elevated relative kidney weights, increased water intakes and elevated urea levels were found in high dose group animals.

Table 5.3.2.2-2: Results of a 13-week feeding study in mice: Haematology and clinical chemistry

	0 ppm	1 ppm	11 ppm	111 ppm	1111 ppm
Males					
LEUCO [10 ⁹ /I]	6.7	5.4	5.8	6.7	8.3
THRO [10 ⁹ /1]	1238	1194	1259	1230	1057 ++
UREA [mmol/1]	14.68	15.45	14.89	14.50	20.48 ++
CHOL [mmol/l]	2.90	2.78	2.73	2.67	1.75 ++
Females			· · · · · · · · · · · · · · · · · · ·		
LEUCO [10 ⁹ /1]	3.0	3.5	3.8	3.6	5.2 ++
THRO [10 ⁹ /1]	1054	1045	1039	1099	950 +
UREA [mmol/l]	8.89	10.01	10.11 ++	9.68	13.70 ++
CHOL (mmol/l)	2.37	2.26	2.29	2.35	1.32 ++

+ U-test, 1 % significance level; ++ U-test, 5 % significance level

Company name	Month and year	Active Substance (Name)	page of
company manie	The search of th		F-8

Table 5.3.2.2-3: Results of a 13-week feeding study in mice: Organ weights

	0 ppm	1 ppm	11 ppm	111 ppm	1111 ppm
LIVER WEIGHT					
Absolute (mg) m	1440	1364	1338 +	1375	1646 +
f	1465	1410	1389	1380	1595
Relative (mg/100g) m	4931	4838	4767	4912	5961 ++
f	5368	5112	4982+	5205	5927 +
KIDNEY WEIGHT					
Absolute (mg) m	501	490	499	484	526
f	433	435	458	421	441
Relative (mg/100g) m	1714	1737	1775	1729	1908 ++
f	1591	1580	1640	1586	1639

+ U-test, 1 % significance level; ++ U-test, 5 % significance level

Table 5.3.2.2-4: Results of a 13-week feeding study in mice: Incidence of treatment related histopathological findings

	0 ppm m / f	1 ppm `m/f	11 ppm m / f	111 ppm m / f	1111 ppm m / f
SKIN (no. examined)	10 / 10	10 / 10	10 / 10	10/10	10 / 10
- epidermal hyperplasia auricle	0/0	0/0	0/0	6/0	9/10
- epidermal hyperplasia tail	0/0	0/0	0/0	0/0	4/9
KIDNEY (no. examined)	10 / 10	10 / 10	10 / 10	10 / 10	10/10
- epithelial hyperplasia	0/0	0/0	0/0	0/0	4/7
URINARY BLADDER (no. examined)	10/10	10 / 10	10 / 10	10 / 10	10/10
- Simple hyperplasia	0/0	0/0	0/0	0/0	9/9
LIVER (no. examined)	10 / 10	10 / 10	10/10	10 / 10	10 / 10
- hepatocellular hypertrophy	0/0	0/0	0/0	1/7	0/3
- fatty change	3/7	8/9	3/6	4/9	8/9
grade 1	3/7	8/9	3/6	3/6	8/5
grade 2	0/0	0/0	0/0	0/3	0/3
grade 3	0/0	0/0	0/0	0/0	0/1

Conclusion:

NOEL: 11 ppm for males, 11 ppm for females, equivalent to 1.1 mg/kg bw/day (males) and 11.1 mg/kg bw/day (females), respectively, based on the morphological liver findings at 111 ppm in females. LOEL (males): 11.1 mg/kg bw/day

Appendix 7	Format for the Compilation of <i>Tier 11</i> Part 3 Section 3 Toxicological and Metabolism Sta Summaries - Annex 11 on the Active Substance	udies
Company name	Month and year Active Substance (Name) pag	e of
5.3.2.3 Mous		
Report:	R. Elbers, E. Hagen, U. Sale (1992): XXXX - Subchronic toxicological stur B6C3F1 mice to examine effects on the skin, kidneys, liver and urinary bla (thirteen-week administration by gavage and eight-week recovery period). Org Inc, unpublished report No.: 21330 (August 21, 1994; report) and 21644A (Jul 1996; addendum); Organics Inc, Institute of Toxicology, Castlebar, Ireland, (I of experimental work: April 1991 - May 1991).	adder ganics ly 07,
Guidelines:	67/548/EEC.	
GLP:	yes (certified laboratory)	
Deviations:	The study methodology conformed to the current guideline requirements subchronic toxicity testing. The main deviations were: the number of animals only 5 per dose group; organ weights were not determined	
Material and	nethods: Groups of five male and five female B6C3F1 mice were administered 0, 11, 1 1111 mg/kg bw doses of XXXX (purity 93.6 %; specification 00 - Document gavage over a period of 13 weeks. Five additional animals of each sex included in the 0, 111 and 1111 mg/kg groups, and following the 13-week treat period were left untreated for observation over an eight-week recovery period.	J) by were

- 115 -

Findings:

<u>General observations</u>: No treatment-related clinical signs were observed at doses up to 111 mg/kg bw/d. High-dose mice exhibited extension spasms shortly after treatment. The body weight development, mortality, and food and water intakes underwent no significant effect over the examined range of doses.

<u>Haematology, clinical chemistry, urinalysis</u>: Depressed cholesterol levels were determined in the male and female 1111 mg/kg bw/d group animals during the 13th week, but could not be statistically verified due to the small numbers of animals. No significant deviations in this parameter were apparent at the end of the recovery period. Induction of microsomal mono-oxygenases in the liver (7-ethoxycoumarin deethylase (EOD); 7-ethoxyresorufin deethylase (ERD); aldrin epoxidase (ALD); epoxide hydrolase (EH); glutathione-Stransferase (GSH-T); UDP-glucuronyl transferase (GLU-T) were noted in all treatment groups. Morphological evidence for liver stress (hepatocellular hypertrophy and reduced glycogen levels) was found at 111 mg/kg bw/d and above. In addition, single-cell necroses also occurred at 1111 mg/kg bw/d, and lower cholesterol levels (CHOL) were determined in the plasma (Table 5.3.2.3-1).

<u>Gross pathology, histopathology</u>: Urinary tract epithelial hyperplasia was detected in the bladders of the 180 and 1111 mg/kg bw/d dose group mice. Mice in the high-dose group exhibited hyperplastic changes in the epidermis of the auricles and (males only) tails (Tab.: 5.3.2.3-2). The effects on the liver, urinary bladder and epidermis described, were found to be reversible.

Part 3 Section 3 Toxicological and Metabolism Studies on the Active Substance

Company name Month and year Active Substance (Name) page of

Table 5.3.2.3-1: F	Results of a 13-week	gavage study in mice:	Clinical chemistry
--------------------	----------------------	-----------------------	--------------------

	0 mg/kg bw	11 mg/kg bw	111 mg/kg bw	1111 mg/kg bw
Males			•	
CHOL [mmol/1]				
- main group	3.61	3.29	3.25	2.53
- recovery group	3.28	-	3.05	2.96
EOD [nmol/g/min]				
- main group	13.0	19.4	28.9	30.5
- recovery group	15.2			16.6
EOR [nmol/g/min]				1
- main group	0.81	1.59	1.82	1.35
- recovery group	2.05		-	1.53
ALD [nmol/g/min]				
- main group	32.8	109.7	156.4	115.8
- recovery group	42.0		-	41.8
GSH-T [µmol/g/min]	295.8	267.6	332.0	323.9
GLU-T [nmol/g/min]	54	63	74	74
Females				
CHOL [mmol/1]				
- main group	2.71	2.66	2.49	2.13
- recovery group	2.36	-	2.48	2.44
EOD [nmol/g/min]			,	
- main group	23.5	18.8	38.7	31.8
- recovery group	21.4	-	-	23.6
EOR [nmol/g/min]				
- main group	1.27	1.17	2.84	2.15
- recovery group	1.67	-		1.39
ALD [nmol/g/min]				
- main group	74.2	82.9	239.7	216.8
- recovery group	41.2		-	46.6
GSH-T [µmol/g/min]	137.5	128.9	151.1	150.0
GLU-T [nmol/g/min]	88	99	79	68

Table 5.3.2.3-2: Results of a 13-week feeding study in mice: Incidence of treatment related histopathological findings

	0 mg/kg bw m / f	11 mg/kg bw m / f	111 mg/kg bw m / f	1111 mg/kg bw m / f
SKIN (no. examined)	5/5	5/5	5/5	5/5
- epidermal hyperplasia ears	0/0	0/0	0/0	3/1
- epidermal hyperplasia tail	0/0	0/0	0/0	2/0
STOMACH (no. examined)	5/5	5/5	5/5	5/5
- hyperceratosis	0/0	0/0	1/0	3/3
URINARY BLADDER (no. examined)	5/5	5 / 5	5 / 5	5/5
- Simple hyperplasia	0/0	0/0	1/0	4 / 1
LIVER (no. examined)	5/5	5/5	5/5	5/5
- hepatocellular hypertrophy	0/0	0/0	1/0	3/0
- single cell necrosis	0/0	0/0	0/0	1/1
- glycogen reduced	1/1	0/0	4/2	5/3

Conclusion:

NOAEL: 11 mg/kg bw. As evidence of liver enzyme induction was seen in all treatment groups, the no-observed effect level was < 11 mg/kg bw/day. This dose can be regarded as a no-observed adverse effect level.

Appendix 7	Format for the Compil Summaries - Annex		Part 3	Section 3	Toxicological and Metabolism Stu on the Active Substance	dies
Company name M	lonth and year	Active Substai	nce (Name)		page	of
5.3.2.4 Dog						
Report:	dogs. Or	ganics Inc, unpublis the of Toxicology, C	shed report	No.: MR	behronic feeding study in be 7442 (July 07, 1996); Orga ates of experimental work: A	anics
Guidelines:	OECD 409) » FIFRA § 82-1 » 8	37/302/EEC	, Part B.		
GLP:	yes (certifie	ed laboratory)				
Deviations:	The dogs w	vere not of a defined	breed and	differed c	onsiderably in body weight	
Material and m	diet to Bea thirteen we increasing	agle dogs at nomin eeks. Four anima doses the treated do	al concent als per sex	rations of and dos d the equ	ument J) was administered in 5 0, 11, 111 and 1111 ppm se level were used. In order ivalent of: males: 1.1, 11.1, /kg bw/day of XXXX.	for of

Findings:

<u>General observations</u>: There was no difference with regard to body weight gain and feed consumption between treated and control groups. Only incidental clinical signs were observed, none of which were considered treatment-related. There were no treatment-related ophthalmological findings.

<u>Haematology, clinical chemistry, urinalysis</u>: The following changes in clinical pathology parameters at 1111 ppm were considered to be compound-related (Table 5.3.2.4-1):

- decreased albumin levels (both sexes),
- increased alkaline phosphatase levels (females),
- decreased triglyceride levels (females).

Table 5.3.2.4-1: Results of a 13-week feeding study in dogs: Clinical chemistry

	0 ppm	11 ppm	111 ppm	1111 ppm
Males				
Albumin [g/dL]	3.3	3.2	3.2	2.6 *
Females				
Albumin [g/dL]	3.3	3.2	2.9 *	2.6 *
SAP [u/l]	64	70	89	168 *
Triglycerides [mg/dL]	59	61	52	46 *

Anova + Students t-tests (two-sided): * $p \le 5$ %

<u>Gross pathology, organ weights, histopathology</u>: Statistical significant increases in the relative liver weight were evident in the 111 and in 1111 ppm males and the 1111 ppm females (Table 5.3.2.4-2). Microscopic observation of minimal diffuse hepatocytomegaly (111 & 1111 ppm males, and 1111 ppm females) also suggested that the liver was the target organ (Table 5.3.2.4-3).

- 117 -

Appendix 7	Format for the Compilation of Tier II	Part 3	Section 3 Toxicological and Metabolism Studies
	Summaries - Annex II		on the Active Substance
			······

Company name	Month and year	Active Substance (Name)	page of

Table 5.3.2.4-2: Results of a 13-week feeding study in dogs: Organ weights

	0 ppm	11 ppm	111 ppm	1111 ppm
LIVER WEIGHT				
Relative (mg/100g) m	2.827	3.056	3.749 *	3.645 *
f	2.969	2.906	3.204	3.791 *

Anova + Students t-tests (two-sided): * $p \le 5$ %

Table 5.3.2.4-3: Results of a 13-week feeding study in dogs: Incidence of histopathological findings

	0 ppm m / f	11 ppm m/f	111 ppm m / f	1111 ppm m / f
LIVER (no. examined)	4/4	4/4	1/4	4/4
- hepathocytomegaly	0/0	0/0	2/0	4# / 4#

= significantly different from control ($p \le 0.05$)

Conclusion: No-observed-effect level: 11 ppm; equal to 0.11 mg/kg bw/day (males); 0.11 mg/kg bw/day (females) - based on the findings at 111 ppm in males (increased relative liver weight)

5.3.3 Other routes

5.3.3.1 Subacute inhalation studies on rats

Report: J. Parker (1992): XXXX Aerosol - Subacute inhalation toxicity in the rat according to OECD Guideline No. 412. Organics Inc, unpublished report No.: 21785 (July 07, 1996); Organics Inc, Institute of Toxicology, Castlebar, Ireland, (Dates of experimental work: April 1991 - May 1991).

Guidelines: OECD 412 » FIFRA § 82-4 » EEC B.8.

GLP: yes (certified laboratory)

Deviations: The exposure time was 1 hour a day for 5 days per week only. Test conditions and exposure data were not reported in detail.

Material and methods: Groups of 10 male and 10 female Wistar rats were exposed to XXXX aerosol concentrations (purity 95.3%; specification 00 - Document J) of 1.1, 11.1 or 111.1 mg/m³ air (mean content, analytically determined) under dynamic conditions for one hour per day, five days per week over a period of four weeks. The aerosol exhibited particle characteristics rendering it respirable to the rat in all groups. The technique corresponded to head nose-only exposure. Rats exposed to conditioned air or to an aerosol of the vehicle (blend of polyethylene glycol 400 and ethanol) under identical test conditions were used as control animals.

Findings:

<u>Physical parameters - test atmosphere:</u> The results show that exposure conditions which met the standards for stability and exhibited the necessary degree of reproducibility existed throughout the exposure period.

Appendix 7	Format for the Computation of Summaries - Annex II		Section 5	on the Active Substance		
Company name	Month and year	Active Substance (Name)			page	of

Table 5.3.3.1-1: Results of a 4-week inhalation study on rat: Physical parameters - test atmosphere

Nominal concentration	0	0	1.1	11.1	111.1
(mg PE/ m ³ air	[air]	[veh.]			
Aerosol concentrations	0	0	1.1	11.1	1111.1
(mg/m ³ air)					/

[air] = air control group; [veh.] = vehicle control group

<u>General observations</u>: Rats exposed to levels of 1.1 and 11.1 mg/m³ air tolerated the treatment without test substance-induced clinical symptoms or mortality. No evidence of neurological changes was observed (reflex tests). A toxicologically significant effect on rectal temperature was observed, as were effects on body weight gain. Rats exposed to a level of 111.1 mg/m³ air exhibited ungroomed fur and decreased motility during exposure weeks zero and one. Clinical symptoms could be observed starting at the beginning of exposure week two (among others: staggering gait, decreased motility, narrowed palpebral fissure, hypersalivation, ungroomed fur and piloerection, reddened conjunctivae, reddened and bloody rhinal zone, transient breathing sounds, abnormal digging and preening activities and an upright tail). Local dermal reactions, particularly at the less densely haired at the test substance aerosol contact sites, were predominant near the end of the study. The ophthalmic examinations afforded evidence for test substance-induced corneal damage in this group. No evidence of a change in reflex pattern was observed. Rectal temperature was depressed in the rats exposed to 111.1 mg/m³ air. A summary of the results obtained are provided in Table 5.3.3.1-2.

mg/m ³	0 (air)	0 [veh.]	1.1	11.1	111.1		
	Rectal temperatures	[°C] - males					
Day 0	37.6	37.2	37.2	37.4	37.2		
Day 7	37.9	38.1	37.5	37.8	36.1 +		
Day 21	37.9	37.4	37.6	37.6	36.1 +		
	Rectal temperatures [*C] - females						
Day 0	37.0	36.3	37.2	37.4	36.1		
Day 0 Day 7	38.0	37.5	38.1	37.9	36.2 +		
Day 21	38.4	38.0	37.9	37.9	36.0 +		

Table 5.3.3.1-2: Results of a 4-week inhalation study on rat: Rectal temperatures

<u>Haematology</u>: Examination of the differential diagnostically significant haematology parameters showed an increase in the blood coagulation time (H-Quick), depressed thrombocyte (THRO) and elevated leukocyte counts (LEU) in the 111.1 mg/m³ air group animals. The differential blood count exhibited a relative increase in the polymorphonuclear granulocyte fraction (SEGM) and a relative decrease in the lymphocyte fraction (LYM) at levels of 11.1 mg/m³ air and above. These effects are regarded as causally related to the inflammatory changes which occurred in the skin areas. Marginal decreases in the haemoglobin level (HGB) and hematocrit (HCT) reading were determined in female animals at levels of 11.1 mg/m³ air and above. With respect to changes in the haematology, a level of 1.1 mg/m³ air was tolerated without effect. The results are listed in Table 5.3.3.1-3.

<u>Clinical chemistry:</u> An effect on specific blood parameters was observed, particularly in the 111.1 mg/m^3 air group rats, in the clinical chemistry blood tests performed at the end of the study: elevated serum ALAT and ASAT activities, depressed plasma cholinesterase activity (CHE, females only), reduced total protein (PROT) and albumin levels, and an increase in the globulin fraction (GLOB) and relative reduction in the albumin fraction in protein electrophoresis. The cholesterol level (CHOL) underwent concentration-related reduction at levels of 11.1 mg/m³ air and above. Evidence for a significant change in the N-demethylase/O-demethylase (N-DEM/O-DEM) or cytochrome P-450 activities (P 450) was only found in the

- 119 -

Appendix 7	Format for the Compilation of Summaries - Annex II	f Tier II Part 3	Section 3	Toxicological and Metabolism Studies on the Active Substance
Company name	Month and year	Active Substance (Name)		page of

111.1 mg/m³ air group (N-DEM/P-450 depressed in males, not affected to a toxicologically significant extent in females; O-DEM slightly elevated in males and females). The results are listed in Table 5.3.3.1-4.

mg/m ³	0 [air]	0 (veh.)	1.1	11.1	111.1
Males					
HQUICK [sec]	33.1	33.8	32.9	34.5	37.1 ++
LEU [10E9/1]	6.4	6.0	6.0	5.1	8.1
THRO [10E9/1]	918	986	896	983	831
SEGM [%]	8.3	9.6	10.1	13.0 ++	28.8 ++
LYM [%]	87.5	85.1	86.8	84.0 +	67.6 ++
HGB [g/l.]	146	154 +	150	144	138
HCT [I/I]	0.479	0.497	0.485	0.468	0.448 +
Females					
HQUICK [sec]	29.7	30.3	30.6	28.9	33.7 ++
LEU [10E9/1]	3.8	4.6	5.6	4.1	6.5 +
THRO [10E9/1]	951	1052	1027	908	777 ++
SEGM [%]	8.4	9.5	9.9	12.2	27.4 ++
LYM [%]	88.0	88.0	86.8	85.4	69.9 ++
HGB [g/l.]	140	139	145	131 +	127 +
НСТ [1/]	0.446	0.443	0.471	0.425	0.415

+ U-test, 1 % significance level; ++ U-test, 5 % significance level

Table 5.3.3.1-4: Results of a 4-week inhalation	tudy on rat: Clinical chemistry parameters
---	--

mg/m ³	0 [air]	0 [veh.]	1.1	11.1	111.1
Males					
ASAT [U/I]	51.6	57.4	54.1	56.2	75.4 ++
ALAT [U/I]	43.9	47.0	46.0	45.4	84.4 ++
ALBUMIN [g/l]	31.7	32.4	31.7	31.0	27.6 ++
N-DEM [mU/g]	121.5	130.9	119.0	121.5	94.8 ++
P450 [nmol/g]	40.5	39.9	41.4	42.1	31.2 ++
Females					
ASAT (GOT) [U/I]	62.9	57.2	56.4	52.9	88.4 ++
ALAT (GPT) [U/I]	39.6	43.2	41.6	45.3	86.1 ++
ALBUMIN [g/l]	31.8	33.3	31.8	32.5	25.7 ++
CHE [kU/I]	1.66	1.78	1.71	1.47	0.78 ++
O-DEM [mU/g]	10.2	9.7	11.1	11.3	13.4 ++
N-DEM [mU/g]	78.7	67.4	63.5	69.0	88.5
P450 [nmol/g]	32.3	32.1	34.8	35.3	31.7

+ U-test, 1 % significance level; ++ U-test, 5 % significance level

<u>Urinalysis:</u> Elevated levels of proteins (PROT), bilirubin (BILI), ketone bodies (KETO), ammoniummagnesium (triple) phosphate and corpuscular components were observed in the 111.1 mg/m³ air group animals. A concentration-related increase in the triple phosphate level was present in female rats at levels of 11.1 mg/m^3 air and above. The results are listed in Table 5.3.3.1-5.

- 120 -

Appendix 7	Format for the Compilation of Tier II	Part 3 Section 3 Toxicological and Metabolism Studies	5
	Summaries - Annex II	on the Active Substance	

Active Substance (Name)

page of

Table 5.3.3.1-5	: Results of a	a 4-week	inhalation	study or	ı rat: L	J rinalysis

mg/m ³	0 [air]	0 [veh.]	1.1	11.1	111.1
Males					
PROT (GRADE 3)	1/10	0/10	0/10	0/10	6/10 +
BILI (GRADE 1)	2/10	0/10	0/10	0/10	9/10 ++
KETO (GRADE 1)	6/10	7/10	3/10	1/10	10/10 +
Females					
PROT (GRADE 3)	0/10	0/10	0/10	0/10	6/10 ++
BILI (GRADE 1)	0/10	0/10	0/10	0/10	8/10 ++
KETO (GRADE 1)	1/10	0/10	0/10	0/10	6/10 +

+ U-test, 1 % significance level; ++ U-test, 5 % significance level

<u>Organ weights</u>: Toxicologically and statistically significant changes in the organ-to-body weight relationship occurred in rats exposed to 111.1 mg/m^3 air. A large reduction in thymus weight was observed in both males and females. In males only, a marginal reduction in heart and spleen weights was reported. A toxicologically significant increase in liver and kidney weights was observed in the female animals of this group. The results are listed in Table 5.3.3.1-6.

Table 5.3.3.1-6: Results of a 4-week inhalation study on rat: Absolute orga	an weights
---	------------

mg/m ³	0 [air]	0 [veh.]	1.1	11.1	111.1
Males					
Thymus	308	290	338	268	94 ++
Heart	824	826	858	788	723 ++
Spleen	460	398	464	422	301 ++
Females					1
Liver	5399	- 5625	5740	5593	6341 +
Thymus	204	194	204	206	73 ++

+ U-test, 1 % significance level; ++ U-test, 5 % significance level

<u>Pathology</u>: On histopathological examination of the 111.1 mg/m³ air group, squamous epithelial metaplasia in the nasal cavity was observed, as well as epithelial hyperplasia and hyperkeratosis in the larynx zone. An elevated rate of bronchiolo-alveolar proliferation with an increase in alveolar macrophages was noted in the lungs, and hyperkeratosis in the oesophagus. The eyes exhibited corneal hyperplasia, and the eyelids hyperplasia accompanied by hyperkeratosis. The severest local dermal lesions - hyperkeratosis, epithelial hyperplasia, and extended inflammatory infiltration and scab - were found in the muzzle zone. Hyperkeratosis and epithelial hyperplasia were also seen in the mamma zone and on the tail. The male animals exhibited atrophic thymus changes which are considered to represent a secondary stress-related effect. The urinary bladder urothelium exhibited hyperplastic lesions in the 111.1 mg/m³ air group animals. The results are listed in Table 5.3.3.1-7.

Appendix 7	Format for the Compilation of	Tier II
	Summaries - Annex II	

Part 3

Section 3 Toxicological and Metabolism Studies on the Active Substance

```
Company name Month and year
```

Active Substance (Name)

page of

Table 5.3.3.1-7: Results of a 4-week inhalation study on rat: Incidence of histopathological findings

mg/m ³	0 [air]	0 [veh.]	1.1	11.1	111.1
Sex	m/f	m/f	m/f	m/f	m/f
EYES AND EYELIDS					
(no. of animals examined)	10 / 10	10 / 10	10 / 10	10 / 10	10 / 10
corneal hyperplasia	0/0	0/0	0/0	0 / 1	4/4
eyelid hyperplasia	0/0	0/0	0/0	0/0	9+/9+
eyelid hyperkeratosis	0/0	0/0	0/0	0/0	10+/10+
NASAL / PARANASAL CAVITIES					
(no. of animals examined)	10 / 10	10/10	10 / 10	10 / 10	10/10
squamous-cell hyperplasia	1/4	1/5	2/2	3/4	8+/3
goblet-cell hyperplasia	0/4	3/5	4/4	2/5	2/5
hyperaemia	6/8	7/7	3/5	8/7	5/4
LARYNX					T
(no. of animals examined)	10 / 10	10 / 10	10 / 10	10 / 10	10 / 10
hyperplasia	0/0	0/0	0/1	3/2	7+/ 8+
hyperkeratosis	0/0	0/0	0/1	2/2	7+/7+
round-cell infiltration	0/1	0/0	0/2 ·	0/1	6+/5
LUNGS					
(no. of animals examined)	10/10	10 / 10	10 / 10	10 / 10	10/10
hyperaemia	4/5	7/8	6/7	8/5	8/9
bronch./alveol. prolif.	0/0	1/0	0/0	0/0	7+/2
thickening of septa	1/0	1/0	1/1	0/3	8+/1
OESOPHAGUS		l .			1
(no. of animals examined)	10/10	10/10	10/10	10 / 10	10/10
hyperkeratosis	0/0	0/0	0/0	0/0	2/8+
LIVER					
(no. of animals examined)	10 / 10	10 / 10	10 / 10	10 / 10	10/10
hyperaemia	2/4	3/6	3/2	2/5	8+/7
vacuolation hepatocytes	0/6	5+/1	2/4	5+/1	9+/5
MESENTERIAL LYMPH NODES					
(no. of animals examined)	10 / 10	10 / 10	10 / 10	10 / 10	10/10
sinus catarrh	3/6	3/2	9+/5	7/4	10+/4
BLADDER					
(no. of animals examined)	10 / 10	10 / 10	10 / 10	10 / 10	10/10
hyperplasia	0/0	0/0	0/0	0/0	4/5+

+ U-test, 1 % significance level; ++ U-test, 5 % significance level

Conclusions:

NOEC: 11.1 mg/m³ air; equivalent to approx. 1.1 mg XXXX/kg bw/exposure day, based on haematology and clinical chemistry effects at 11 mg/m³ air (increase in the polymorphonuclear granulocyte fraction, haemoglobin, haematocrit, cholesterol)

A subchronic inhalation study is not necessary, since the 28-day study showed low toxicity based mainly on local effects. Furthermore the vapour pressure is $< 10^{-2}$ Pa.

5.3.3.2 Subacute dermal study on rabbits

Report:

H. Voss, M. Rink (1995): XXXX - Subacute dermal toxicity in the rabbit. Organics Inc, unpublished report No.: 23710 (July 07, 1996); Organics Inc, Institute of Toxicology, Castlebar, Ireland, (Dates of experimental work: April 1991 - May 1991).

Guidelines:

OECD 410 » FIFRA § 82-2 » EEC B.9.

Appendix 7	Format for the Compile Summaries - Annex		Part 3	Section 3	Toxicological and Metabolism Studies on the Active Substance
Company name N	lonth and year	Active Substa	ance (Name)	·	page of
GLP:	yes (certifie	ed laboratory)			
Deviations:	The test gr with abrade	-,	d of 3 anim	als/sex w	ith intact skin and 3 animals/sex
Material and m	Document substance v saline solut 1 and 11 m concentratiused per gr	J) was examined in was formulated wi ion. The animals g/kg bw for 6 hour ons were: 0, 0.011 roup. A satellite	a subacute ith Cremopl were treated rs per day ov , 0.01 and (group (1 mg	dermal to hor EL (with the ver a peri- 0.11 %). z/kg bw)	rity 95.5 %; specification 00 - oxicity study on rabbits. The test 2% v/v in sterile physiological test compound in doses of 0, 0.1, od of 3 weeks (the corresponding Five males and 5 females were and a further control group were for any lasting or reversible toxic

Findings:

The appearance, behaviour, feed consumption and body weights of the dose animals corresponded to those of the control animals. There were no mortalities. Skin erythema occurred in nearly all animals in the test substance groups (Table 5.3.3.2-1).

DOSE [mg/kg]	sei	day 1	day 10	day 20	day 21
0	m	0	0	0	0
0.1	m	0	0.4	0.4	0.4
1	m	0	0.6	1.0	0.8
11	m	0	3.7	3.7	3.3
0	f	0	0	0	0
0.1	f	0	0.2	0.2	0.2
1	f	0	1.0	0.6	0.8
11	f	0.1	3.5	3.9	3.6

Other findings such as scales, swelling, hardening and cracking occurred among all animals in the highest dose group, in some females in the mid-range dose group and in one male in the lowest dose group. Skin fold thickness was significantly increased among both sexes at the highest dose and among the females at the mid-range dose. No treatment-related haematological or clinical chemistry effects occurred. No treatment-related changes to the examined organs were observed in terms of gross pathological, gravimetric or histopathological findings.

The following histopathological changes of the skin were observed in all treated animals:

- diffuse epidermal hyperplasia,
- focal epidermal hyperplasia,
- hyperkeratosis,
- inflammation reaction.

These effects were mainly reversible at the end of the post-treatment period.

- 123 -

Appendix 7	Format for the Compilation of Tier II
	Summaries - Annex II
*	

Company name Month and year

Active Substance (Name)

page of

Table 5.3.3.2-2: Incidence of local skin findings

Local skin findings *	0 r (n =			mg = 5)	1 r (n =	ng = 5)		mg • 10)
	M	F	М	F	M	F	M	F
Scaly in places			1			2	10	10
Scaly						1	6	6
Slightly swollen				•			10	9
Swollen in places								1
Swollen							10	8
Cracked in places						1	9	8
Cracked							3	2
Hardened in places							2	4
Hardened							3	5

* where a finding occurs more than once during the course of the study (also each summarised finding where an incidence greater than N = 5 is possible), it is only shown once per animal in the incidence table.

DOSE [mg/kg]	sex	0	6	13	20
0	m	2.74	2.74	2.93	3.17
0.1	m	3.14	3.16	3.04	3.38
1	m	2.78	2.94	3.18	3.62
11	m	3.07	3.17	3.52	5.38
0	f	2.21	2.31	2.26	2.34
0.1	f	2.16	2.32	2.48	2.78
1	f	2.12	2.24	2.44	3.00
11	f	2.37	2.51	2.90	4.50

Table 5.3.3.2-3: Mean skin fold thickness [mm]

Conclusion:

NOEL: systemic: local: > 11 mg/kg bw/day
< 1.1 mg/kg bw/day</pre>

Appendix 7	Format for the Compilation of Tier II	Part 3	Section 3 Toxicological and Metabolism Studies
	Summaries - Annex II		on the Active Substance
· · · · · · · · · · · · · · · · · · ·			·

page of

Company name	Month and year	Active Substance (Name)	,
Company name	INIDIRII MIIU YCMI	Active Substance (Maine)	

5.3.4 Summary of short-term toxicity studies

Type of study	Animal speciesDose range testedN		· NOEL	Reference
oral, 4 weeks	rat	0, 11, 111 or 111 ppm, equivalent to 0, 1.1, 11.1 and 11.1 mg/kg bw in males and to 0, 1.1, 11.1 and 11.1 mg/kg bw in females	11 ppm	Keller and Gears (1992)
oral, 4 weeks	rat	0, 11, 11 or 11 mg/kg bw	11, 11 or 11 mg/kg bw 11 mg/kg bw	
oral, 13 weeks	rat	0, 11, 111 or 111 ppm 11 ppm equivalent to 0, 1.1, 11.1 and 11.1 mg/kg bw in males and to 0, 1.1, 11.1 and 11.1 mg/kg bw in females		Elbers and Hagen (1992a)
oral, 13 weeks	mouse	0, 11, 11, 111 or 1111 ppm	11 ppm	Elbers and Hagen (1992b)
oral, 13 weeks	mouse	0, 11, 111 or 111 mg/kg bw	11 mg/kg bw	Elbers et al. (1992
oral, 13 weeks	dog	0, 11, 111 and 1111 ppm equivalent to 0, 0.1, 1.1 and 11.1 mg/kg bw in males and to 0, 0.1, 1.1 and 11.1 mg/kg bw in females	11 ppm	Jones and Elcock (1994)
inhalation, 4 weeks	rat	11.1, 11.1 or 111.1 mg/m ³ air	11.1 mg/m³ air	Parker (1992)
dermal, 3 weeks	rabbit	0, 0.1, 1 and 1 mg/kg bw/day	local: 0.1, systemic: 1 mg/kg bw/day	Voss and Rink (1995)

Following repeated oral administration of high doses of XXXX, no evidence for cumulative toxicity was seen in rats, mice and dogs. A daily dose of 111 mg/kg bw (which is equivalent to about 1/6 of the LD_{50}) was tolerated in a 4-week study by rats without increased mortality. In rodents unspecified clinical signs such as reduced body weight development, reduced feed intake and poor general condition were observed.

In the three species investigated, the liver was the main target organ. In the mouse signs of liver enzyme induction occurred at doses of 111 mg/kg bw/day. At higher doses hypertrophy of hepatocytes, degenerative alterations (single cell necrosis, centrilobular fat deposition) and liver weight increase were seen. Fatty changes of hepatocytes were found in the rat and the dog together with an increase of transaminases activity in the serum. Investigation using recovery groups have shown that the liver effects were reversible following cessation of compound administration.

No systemic toxicological effects occurred in rabbits following daily dermal application of 11 mg/kg bw/day over a period of 3 weeks.

Appendix 7	Format for the C Summaries - A	ompilation of <i>Tier II</i> Annex II	Part 3	Section 3	Toxicological and Metabolism Studies on the Active Substance
Company name	Month and year	Active Substa	ance (Name)		page of

- 126 -

As in the case of oral administration, the liver was a target organ following subacute inhalation. 11.1 mg/m³ air was a clear no-observed effect concentration.

5.4 Genotoxicity testing

· · ·

· · ·

PART 4

Section 4 Format for the Presentation of Residue Date in Summary Form (Annex II, Point 6)

The example of a summary and assessment of data which follows is intended to illustrate the approach recommended for the preparation of *Tier II* summaries and assessments. The material included has not been critically assessed for its technical content. Although based on a real submission, the data included in the following summary and evaluation has been amended to protect the commercial interests of the owner of the data.

Applicant should be aware that these guidelines are intended to provide a degree of flexibility. Where in particular cases, it is more appropriate to present the data and information in another format, applicants may do so. In such cases it is recommended that the applicant discuss the format proposed with the Competent Authority of the Member State to which application is to be made.

1 Suggested format for the presentation of GAP information

Сгор	Country	Formulation type (code) and content of active	Application						
		substance (g/kg)	Method	Rate kg as/ha	Spray conc, kg as/hL	Number			
Barley	France			1.5			21		
Beans	Greece	WP 500	foliar	0.6-1.5	0.1-0.25	3-4	7		
Beans	Portugal	WP 500	foliar		0.13	1-2	7		
Beans, green	Spain	WP 500	foliar	1.6	0.16,		21		
Brassica vegetables	Italy	WP 500	foliar	0.35-0.40		,	10		
Lettuce	France ¹	WP 500	foliar	0.64			21-41 ²		
Lettuce	Israel ³	WP 500	foliar	2.0		weekly	11		

¹ g: glasshouse use.

² Summer PHI 21 days, winter PHI 41 days

proposed registration.

Notes: 1

2

۰.

Remarks can be added as footnotes, as in the example

a	aerial application	pr	propo	sed registration
fg	field and glasshouse use		st	seed treatment
g	glasshouse use only		t	table grapes only
gs	growth stage restriction		W	wine grapes only
Po	post-harvest use			

3

Application rates should be reported using the following units:

field treatment	kg as/ha
grain treatment, post-harvest	g as/t
furrow treatment	g as/m
space fumigation	g as/m ³
spray concentration	kg as/hL

. .

2 Suggested Format for the Presentation of Residue Data

CROP country, year	Application				Portion Analyzed	Residues, mg/kg after PHI days					Reference
	Formulation (type and content of as)	No	kg as/ha	kg as/hL		0	4	7	14	21	
BROCOLLI											
Germany,1976			1								PBH360/77
Netherlands, 1980											RL401-90NL
CABBAGES, HE	EAD				• <u></u>						· · · · · · · · · · · · · · · · · · ·
Canada, 1986											8013.86a
Germany, 1978		l			1						PBJ287/78

- Notes: 1 Include individual residue results in as far as is possible. If results are grouped avoid wide ranges. If there are a number of values at the same level they can be recorded as <0.05 (7), where there are 7 values of < 0.05 mg/kg.
 - 2 Underline residues resulting from treatments within GAP, but wherever such underlining is used its meaning must be explained in a footnote, a note in the table caption, or a note in the introduction to the tables.

3 Round numbers in tables to a practical level, usually 2 significant figures. A formulation concentration should be reported as 250 g as/kg, not 250.00 g as/kg. Residues should be reported as 0.36 and 4.5 mg/kg, not 0.363 and 4.47 mg/kg.

4 Near the LOQ (limit of quantification - determination) rounding to 1 significant figure is recommended. For example, if the LOQ is 0.05 mg/kg, report residue data from 0.05 to 0.09 mg/kg to 1 significant figure. ••

3 Alternative Format for the Presentation of Residue Data - where metabolite levels are also reported

CROP Country, year	Application					Residues,	Reference	
	Formulation (type and content of as)	No	kg as/ha	kg as/hL	PHI	Parent compound	Metabolite	
BROCCOLI								
Germany, 1976					0 4 7 14 21			PBH360/77
Netherlands, 1980					0 4 7 14 21			RL401-90NL
CABBAGES, HEAD				•••••		• <u></u> .	L	
Canada, 1986					0 4 7 14 21			8013.86a
Germany, 1978					0 4 7 14 21			PBJ287/78

•

۰.

.

.

.

•

- 130 -

Appendix 7 Format for the Compilation of Tier II Summaries - Annex II

PART 5

Section 5 Fate and Behaviour in the Environment (Annex II, Point 7)

The example of a summary and assessment of data which follows is intended to illustrate the approach recommended for the preparation of *Tier II* summaries and assessments. The material included has not been critically assessed for its technical content. Although based on a real submission, the data included in the following summary and evaluation has been amended to protect the commercial interests of the owner of the data.

Applicant should be aware that these guidelines are intended to provide a degree of flexibility. Where in particular cases, it is more appropriate to present the data and information in another format, applicants may do so. In such cases it is recommended that the applicant discuss the format proposed with the Competent Authority of the Member State to which application is to be made.

7.1 Fate and behaviour in soil

The fate and behaviour of XXXX in soils was investigated using [cyclopropyl-1- 14 C]-labelled compound - radiochemical purity > 99 %, specific radioactivity 1.11 MBq/mg (Specification 00 - Document J).

* indicates position of label



- 7.1.1 Route and rate of degradation
- 7.1.1.1 Route of degradation
- 7.1.1.1.1 Aerobic degradation
- **Report:** Schulz, K. (1995b): Aerobic degradation of XXXX in soil. Organics Inc, unpublished report No. 98476
- Guideline: BBA-Guidelines for the Testing of Plant Protection Products in Registration Procedures, Part IV, 4-1 (December 1986), no deviations.
- GLP: yes (certified laboratory)
- **Report:** Schulz, K. (1995d): Aerobic degradation and metabolism of XXXX in soil. Organics Inc, unpublished report No. 92564
- Guideline: BBA-Guidelines for the Testing of Plant Protection Products in Registration Procedures, Part IV, 4-1 (December 1986), no deviations.
- GLP: yes (certified laboratory)

Appendix 7	Format for the Compilation of Summaries - Annex II	Tier II	Part 5	Section 5 Fate and Behaviour in the Environment
Company name	Month and year	Active Substance (Name)		page of

Test System: The metabolism of [cyclopropyl-1-¹⁴C]XXXX was investigated in 4 soils in accordance with the BBA Guidelines. In one study (Schulz, 1995d) 3 soils were used (silt loam, 2 sandy loams), whilst in a further study (Schulz, 1995b) a loamy sand was used. The soil characteristics are summarized in Table 7.1.1.1.1-1. In all cases, the concentration of test substance used, corresponded to the maximum field application rate of 700 g as/ha, assuming 100 % soil interception and a soil depth of 10 cm. The incubation conditions were: aerobic; dark; 40 % max. water holding capacity (exc. Howe Indiana; 48 %); and temperature 20 ± 2 °C.

Table 7.1.1.1.1-1:	Soils used to investigate	e degradation and metabolism of XX	XXX
14040 / .1.1.1.1.1	DOMD MOCH TO METODESME	ace, addition and morae on one of the	

Soil designation	1 Location 1	2 Location 2	3 Location 3	4 Location 4
Origin	Hamburg (D)	Kent (UK)	Indiana (USA)	Mainz (D)
Soil type	silt loam	sandy loam	sandy loam	loamy sand
Textural analysis (USDA)				
2000 - 50 μm, sand	36.9 %	58.2 %	65.5 %	83.0 %
< 50 - 2 µm, silt	51.1 %	31.0 %	26.3 %	13.0 %
$< 2 \ \mu m$, clay	12.0 %	10.8 %	8.2 %	4.0 %
pH value Water	8.1	6.5	7.1	6.3
CaCl ₂ , 0.01 N	7.3	6.3	6.8	5.5
Organic C	0.9 %	1.98 %	1.09 %	2.15 %
Cation exchange capacity (meq/100 g)	10.0	10.0	10.0	10.0
Particle density (g/ml)	2.55	2.45	2.54	2.46
40 % of maximum water holding	13.1 g	16.6 g	11.3 g	17.67 g
capacity (g H ₂ 0 for 100 g dry soil)				_
Microbial biomass	307	246	285	256
(mg microbial carbon/kg soil)	1			
Reference		Schulz, 1995d		Schulz, 1995b

Findings: The results obtained, in terms of distribution of radioactivity and metabolites at different sampling dates are summarized in Table 7.1.1.1.1-2. Average total recoveries were high throughout, ranging from 99-101 %. The amount of radioactivity bound to soil increased during the early part of the experiment. In most cases binding attained a maximum after 30 days, and decreased towards the end of the study. However, in the case of loamy sand soil, the initial increase in bound residues was slower. XXXX was both degraded in the soil and bound to the soil during the period of incubation. In view of the fact that in 3 out of 4 soils, the bound residue reached a maximum after 30 days of incubation, it is evident that the bound residue was bio-available for degradation (mineralization) by micro-organisms.

The results obtained in these laboratory studies indicated that aerobic metabolism of [cyclopropyl-1- 14 C]XXXX proceeds via different pathways. Six metabolites (including CO₂) were identified. All the metabolites (excluding CO₂) occurred at levels lower than 9 % of the applied radioactivity (< 0.06 mg metabolite/kg soil) at all time intervals. The ultimate degradation product was carbon dioxide which accounted for 20-40 % of the applied radioactivity after 100 days.

- 132 -

Appendix 7	Format for the Compilation o Summaries - Annex II	f Tier II	Part 5	Section 5	Fate and Behaviour in the Environment
Company name	Month and year	Active Substance (Name)		<u></u>	page of

Table 7.1.1.1.1-2:	Recovery of radioactivity in % and distribution of metabolites after application of
	[cyclo-propyl-1- ¹⁴ C]XXXX to soil

Soil	Days	¹⁴ CO ₂	Vol.	XXXX	M1	M2	M3	M6	M11	Bound	Paper	Un-	Total
bom	after		org.		XXXXX	XXXX	XX			resi-	filter	known	
	appl.		com-							dues			
			pounds										
		(%)	(%)	(%)	(%)	(%)	(%)	(%)	(%)	(%)	(%)	(%)	(%)
1	0	-	< 0.1	11.1	1.1	1.1	1.1	1.1	1.1	11.1	1.1	-	99.9
	1	11.1	< 0.1	11.1	1.1	1.1	1.1	1.1	1.1	11.1	1.1	-	99.9
	3	11.1	< 0.1	11.1	1.1	1.1	1.1	1.1	1.1	11.1	1.1	-	99.9
	7	11.1	< 0.1	11.1	1.1	1.1	1.1	1.1	1.1	11.1	1.1	1.1	99.9
	14	11.1	< 0.1	11.1	1.1	1.1	1.1	1.1	1.1	11.1	1.1	-	99.9
	30	11.1	< 0.1	11.1	1.1	1.1	1.1	1.1	1.1	11.1	1.1	1.1	99.9
	60	11.1	< 0.1	11.1	1.1	1.1	1.1	1.1	1.1	11.1	1.1	-	99.9
	100	11.1	< 0.1	11.1	1.1	1.1	1.1	1.1	1.1	11.1	1.1	-	99.9
2	0	-	< 0.1	11.1	1.1	1.1	-	•	-	11.1	1.1	*	99.9
	1	11.1	< 0.1	11.1	1.1	1.1	-	1	-	11.1	1.1	*	99.9
	3	11.1	< 0.1	11.1	1.1	1.1	-	-	-	11.1	1.1	*	99.9
	7	11.1	< 0.1	11.1	1.1	1.1	-	-	-	11.1	1.1	*	9 9.9
	14	11.1	< 0.1	11.1	1.1	1.1	-	-	-	11.1	1.1	*	99.9
	30	11.1	< 0.1	11.1	1.1	1.1	-	-	-	11.1	1.1	*	99.9
	60	11.1	< 0.1	11.1	1.1	1.1	•	•	-	11.1	1.1	*	99.9
	100	11.1	< 0.1	11.1	1.1	1.1	-	-	-	11.1	1.1	*	99.9
3	0	ì	< 0.1	11.1	1.1	1.1	-	-		11.1	1.1	*	99.9
	1	11.1	< 0.1	11.1	1.1	1.1	-	-	-	11.1	1.1	*	99.9
	3	11.1	< 0.1	11.1	1.1	1.1	-	-	-	11.1	1.1	*	99.9
	7	11.1	< 0.1	11.1	1.1	1.1	-	-	-	11.1	1.1	*	99.9
	14	11.1	< 0.1	11.1	1.1	1.1	, i	-	-	11.1	1.1	*	99.9
	30	11.1	< 0.1	11.1	1.1	1.1	-	- `	-	11.1	1.1	*	99.9
	6 0	11.1	< 0.1	11.1	1.1	1.1	-	-	ŧ	11.1	1.1	*	99.9
	100	11.1	< 0.1	11.1	1.1	1.1	-	-	-	11.1	1.1	*	99.9
4	0	-	< 0.1	11.1	-	r	-	-	-	1.1	1.1	*	99.9
	1	11.1	< 0.1	11.1	1.1	-	1.1	-	-	1.1	1.1	*	99.9
	3	11.1	< 0.1	11.1	1.1	1.1	1.1	-	-	1.1	1.1	*	99.9
	7	11.1	< 0.1	11.1	1.1	1.1	1.1	1.1	-	11.1	1.1	*	99.9
	14	11.1	< 0.1	11.1	1.1	1.1	1.1	1.1	_	11.1	1.1	*	99.9
	30	11.1	< 0.1	11.1	1.1	1.1	1.1	1.1	-	11.1	1.1	*	99.9
	60	11.1	< 0.1	11.1	1.1	1.1	1.1	1.1	-	11.1	1.1	*	99.9
	100	11.1	< 0.1	11.1	1.1	1.1	1.1	1.1	-	11.1	1.1	*	99.9

analysis of as and main metabolites only

*

- 133 -

Appendix 7	Format for the Compilation of <i>Tier 11</i> Summaries - Annex 11			Section 5 Fate and Behaviour in the Environment			
Company name	Month and year	Active Substance (Name)				page of	

- Report: Schulz, K. (1994): Leaching behaviour of XXXX aged in soils. Organics Inc, unpublished report No. 63489
- Guideline: BBA: Versickerungsverhalten von Pflanzenschutmitteln (4-2) 1986, Teil IV. Deviations: during irrigation, leaching columns (A, B from the application rate 700 g as/ha, soil from location 1) became partly blocked (both on day 32). Irrigation continued for 23 days (7 days for the first 200 ml). Consequently, a study with a third column was performed using the irrigation time of 2 days specified. The soil sample originally set aside for the determination of microbial biomass at the end of the study, was instead used for a leaching experiment.
- GLP: yes (certified laboratory)
- Test System: Information on the degradation of XXXX was derived from a study on leaching behaviour of the compound aged in soils using [cyclopropyl-1-¹⁴C]XXXX. Three soils were used: loamy sand, location 1; sand, location 2; silty loam, location 3. The soil characteristics are summarized in Table 7.1.1.1.1-3. The concentration of test substance corresponded to either 350 g as/ha (loamy sand and silty loam) or 700 g as/ha (sand), assuming 100 % soil interception and a soil depth of about 4 cm. The incubation conditions were as follows: aerobic; dark; 40 % water holding capacity; a temperature of $20 \pm 1^{\circ}$ C.

Table 7.1.1.1.1-3:	Recovery of radioactivity and distribution of metabolites after application of
	[cyclopropyl-1- ¹⁴ C]XXXX to soil and incubation under aerobic conditions (for
	codes of metabolites see Figure 7.1.1.1)

Soil Details	Details Location 1			Location 2			Location 3		
Batch	SP 149		SP 1121		-				
clay (%)	5.3		0.1		11.0				
silt (%)	8.8		10.5		52.5				
sand (%)	85.9		89.4		36.5				
pH			6.0		6.1		7.0		
Org C (%)	0.54		0.57		1.08				
Microb. Bio. mg C/kg	81		84		310				
Application rate (as)	73.6 µg/100 g soil		146.7 µg/100 g soil			73.7 µg/100 g soil			
Ageing days	0	30	62	0	32	60	0	30	62
% Applied radioactivity		1.1							
¹⁴ CO ₂			11.1		11.1	11.1		11.1	11.1
XXXX	11.1	11.1	11.1	11.1	11.1	11.1	11.1	11.1	11.1
Metabolite 1	1.1	1.1	1.1	1.1	1.1	1.1	1.1	1.1	1.1
Metabolite 2	1.1	1.1	1.1	1.1	1.1	1.1	1.1	1.1	1.1
Metabolite 3	1.1	1.1	1.1	1.1	1.1	1.1	1.1	1.1	1.1
Metabolite 6		1.1	0.1		1.1	1.1		1.1	1.1
Metabolite 11		1.1	0.1		1.1	1.1		1.1	1.1
Metabolite 12		1.1	0.1		1.1	1.1		1.1	1.1
Metabolite 15			0.1	1.1					1.1
unknown			0.1			1.1			1.1
bound residues	11.1	11.1	11.1	11.1	11.1	11.1	11.1	11.1	11.1
paper filter	1.1	1.1	1.0	1.1	1.1	1.1	1.1	1.1	1.1
Total	99.9	99.9	99.9	99.9	99.9	99.9	99.9	99.9	99.9

Appendix 7	endix 7 Format for the Compilation of <i>Tier II</i> Summaries - Annex II		Part 5	Section 5	Fate and Behaviour in the Environment	e ·
Сотралу пате	Month and year	Active Substance (Name)			page	of

- 135 -

Findings: Results obtained, in terms of distribution of radioactivity and metabolites after ageing periods of 0 days, 1 and 2 months are presented in Table 7.1.1.1.1-3. Average total recoveries ranged from 99.9 - 101 %. In the case of each of the soils tested, the level of bound residue increased with time, and by day 60 to 62, had reached 11.1 - 22.2 %.

The metabolic profile observed, was essentially similar to that established in the aerobic degradation studies reported earlier in this section, however two additional trace metabolites were identified and quantified.

Report: Bird, K. (1995): (Cyclopropyl-1-¹⁴C)XXXX residues in following crops. Organics Inc, unpublished report No. 65489

Guideline: SETAC - Procedures for assessing the environmental fate and ecotoxicity of pesticides

GLP: yes (certified laboratory)

Test System: Further information on the metabolism of XXXX in soil can be derived from the controlled rotational crop study reported. Residues in following crops were investigated following application of [cyclopropyl-1-¹⁴C]XXXX formulated as a SC 400, to the surface of a sandy loam soil at an application rate equivalent to 1.4 kg as/ha. The proposed maximum annual rate of application is 1.1 kg as/ha. Swiss chard, turnips and wheat were sown after ageing periods of 30 days (1st interval) and 161 days (2nd interval) following application. Each crop was harvested at maturity. Soil samples were taken at days 0, 30 and 161 following application.

Findings: The findings are summarized in Table 7.1.1.1.4. Total residues in the 0-15 cm soil layer amounted to 1.11 mg/kg on day 0, 0.11 mg/kg on day 30 and 0.01 mg/kg on day 161. Residues consisted mainly of unchanged parent compound although some metabolites were present in low concentrations (at any one time less than 7 % of the radioactivity in the soil). The occurrence of tertbutylketone is an artefact resulting from soil extraction with hot acetonitrile.

Table 7.1.1.1.1-4:Distribution of metabolites after application of [cyclopropyl-1-14C]XXXX to a
sandy loam soil in a controlled rotational crop study (for codes of metabolites see
Figure 7.1.1.1)

	Days after application						
Metabolite/ Fraction	30		161				
	%	mg/kg	%	mg/kg			
XXXX	1.1	1.11	1.1	1.11			
Metabolite 1	1.1	1.11	1.1	1.11			
Metabolite 2	1.1	1.11	1.1	1.11			
Artefacts and unknown metabolites	1.1	1.11	1.1	1.11			
Solids	1.1	1.11	1.1	1.11			
Total	100.0	1.11	100.0	1.11			

Appendix 7	Format for the Compilation of <i>Tier 11</i> Summaries - Annex II		Part 5	Section 5 Fate and Behaviour in the Environment
Company name	Month and year	Active Substance (Name)		page of

- 136 -

7.1.1.1.2 Supplementary studies

7.1.1.1.2.1 Anaerobic degradation

Given the proposed usage pattern for XXXX, as a fungicide for post-emergence application in the form of a spray to cereal crops, it is suggested that an anaerobic soil degradation study is not required. Information on the degradation of XXXX in aquatic systems is included at point 7.2.1.3.2.

7.1.1.1.2.2 Soil photolysis

Report: Bond, B. (1995b): Photolysis of XXXX on soil surfaces (according to the EPA guidelines). Organics Inc, unpublished report No. 36544

Guidelines: US EPA Guidelines, § 161-3: Photodegradation Studies on soil. Deviations: none.

GLP: yes (certified laboratory)

. Test System: The photodegradation of XXXX was studied on thin layers of the Californian loam soil "X Ranch". The test material was [cyclopropyl-1-¹⁴C]XXXX at a concentration of about 11.1 μ g/g soil (dry weight). This equates to a field rate of *ca* 2.0 kg as/ha, *i.e.* greater than maximum recommended dose rate. The thin layers of soil were continuously irradiated with a Xenon lamp for the duration of the test period - 11 days. The temperature of the test system was maintained at 25 ± 1 °C. The water content of samples was adjusted to 75 % of the 1/3 bar moisture of the soil. Duplicate samples were taken for analysis at 0, 3, 7, 10 and 11 days after treatment.

Findings: Under the experimental conditions used, XXXX degraded with an experimental half-life (DT_{50}) of 9.9 days. A total of eight degradation products was observed in the soil extracts along with the parent compound. XXXX was degraded throughout the course of the experiment. The major metabolites were found to be Metabolite 1, Metabolite 2, Metabolite 3 and Metabolite 4. Each of them accounted for far less than 10 % of the applied radioactivity. Those metabolites appear in the proposed metabolic pathway for XXXX in soil, as presented in Figure 7.1.1.

Metabolite 3 was possibly in equilibrium with as and/or it was an intermediate to the 1- or 2- metabolites. During the test period of 11 days an amount equivalent to 1.1% of the applied radioactivity was degraded to carbon dioxide in both the irradiated as well as the dark samples. The amount of non-extracted radioactivity slightly increased to the end of the experiment and reached 11.1% of the applied radiocarbon in the irradiated samples and 11.1% in the dark samples. Recovery ranged from 99.0 to 101.1\% of the applied radioactivity. Degradation of XXXX observed in the dark samples was slower than in the irradiated samples.

Route of degradation - summary and conclusions

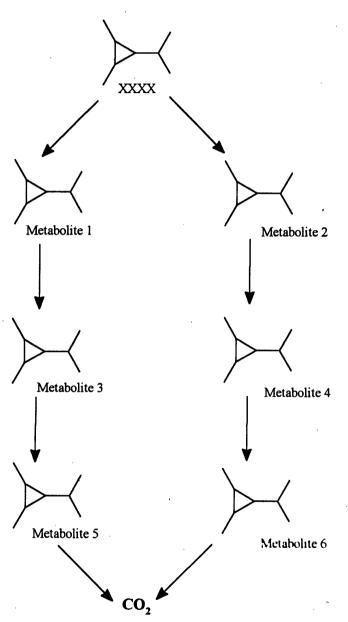
The following are the reactions that are believed to be involved in the breakdown of XXXX in soils:-

- desalkylation of the parent compound (formation of Metabolite 1 and Metabolite 2)
- oxidation of the parent compound (formation of Metabolite 3)
- hydrolysis of the parent compound and metabolites (formation of Metabolite 4)
- ring cleavage followed by formation of CO₂

Appendix 7	Format for the Compilation of <i>Tier II</i> Summaries - Annex II		Part 5	Section 5 Fate and Behaviour in the Environment
Company name	Month and year	Active Substance (Name)		page of

- 137 -

Figure 7.1.1.1: Metabolism of XXXX in soil



Proposed definition of the residue of relevance for the environment

On the basis of the studies and data presented in this section, it is evident that the parent compound only is the relevant residue for quantification in soil.

Appendix 7	Format for the Compilati Summaries - Annex II	on of Tier II	Part 5 Section 5	5 Fate and Behaviour in the Environment
Company name	Month and year	Active Substance (Name)		page of
7.1.1.2	Rate of degradation			
7.1.1.2.1 ·	Laboratory studies			
Report:	Schulz, K. (1995b): report No. 98476	Aerobic degradation of XX	XXX in soil. O	rganics Inc, unpublished
Guideline:		the Testing of Plant Protec er 1986). Deviations: none		Registration Procedures,
GLP:	yes (certified laborato	ry)		
Report:	Schulz, K. (1995d): A unpublished report No.	Aerobic degradation and met o. 92564	abolism of XXX	K in soil. Organics Inc,
Guideline:		the Testing of Plant Protec er 1986). Deviations: none		Registration Procedures,
GLP:	yes (certified laborato	ry)		

Findings: A summary of the results obtained on the rate of chemical and biological degradation of XXXXX in soil under laboratory conditions, for a number of soils, is provided in Table 7.1.1.2.1 and Figure 7.1.1.2.1. In all cases the studies reported relate to aerobic degradation. The amounts of test material used were equivalent to the maximum field rate of 700 g as/ha, assuming 100 % soil interception and a soil depth of 10 cm. Under the test conditions, the DT_{so} values were to range from 33-44 days. The shortest half-life was obtained from the soil with the highest biomass value. Since the DT_{so} was not reached within the incubation period of 100 days, an estimation was not made as to the disappearance time of 90 % of the applied compound.

The degradation of XXXX at lower temperature is covered by field experiments in the area of Northern Europe (see 7.1.1.2.2).

.

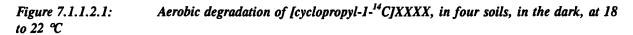
Table 7.1.1.2.1: Summary of laboratory studies on aerobic degradation of [cyclopropyl-1- ¹⁴ C]XXXX in four
soils (dark conditions, temp. 18 to 22 $^{\circ}$ C)

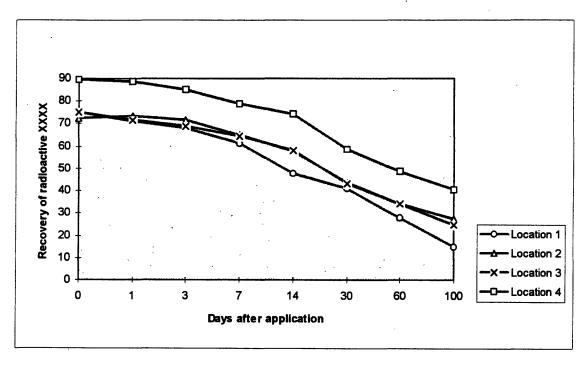
Report	Soil			DT _{so} in days	Remark
	Source	Type (sand %)	% Org. C	TLC System	
Schulz, 1995d	Location 1	silt loam (36.9)	0.9	33	1.5th Order
[Location 2	sandy loam (58.2)	1.98	33	2nd Order
	Location 3	sandy loam (66.5)	1.09	44	2nd Order
Schulz, 1995b	Location 4	loamy sand (83.0)	2.15	44	Sqrt 1st Order

- 138 -

Appendix 7	Format for the Compilation of <i>Tier II</i> Summaries - Annex II		Part 5	 Fate and Behaviour in the Environment
Company name	Month and year	Active Substance (Name)		page of

- 139 -





7.1.1.2.2 Field studies

Report: Winter, H. (1995a): Dissipation of XXXX in soils under field conditions. Organics Inc, unpublished report No. 2078

Guidelines: BBA Guideline, part IV, 4-1 (1986). Deviations: none.

GLP: yes (certified laboratory)

Report: Winter, H. (1995b): Dissipation of XXXX in soils under field conditions. Organics Inc, unpublished report No. 2002

Guidelines: BBA Guideline, part IV, 4-1 (1986). Deviations: none.

GLP: yes (certified laboratory)

Report: Winter, H. (1995c): Field rotational crop study with XXXX 500 EC in Germany and Great Britain. Organics Inc, unpublished report No. 2120

Appendix 7	Format for the Compilation Summaries - Annex II	of Tier II	Part 5	Section 5	Fate and B Environme	ehaviour in t ent	he
Company name	Month and year	Active Substance (Name)				page	of
Guidelines:	BBA Guideline IV, 3-10) (1988), ECPA Guideline	(1993).	Deviatio	ons: none.		
GLP:	yes (certified laboratory)					
Report:	Winter, H. (1995d): Di unpublished report No.	issipation of XXXX in so 2132	ils under	field cor	ditions.	Organics	Inc,
Guidelines:	BBA Guideline, part IV	, 4-1 (1986). Deviations:	none.				
GLP:	yes (certified laboratory)					
Test System:	France) to investigate of concentrations of Meta commercial usage (Wing	lies have been performed legradation and dissipatio abolite 1 and Metabolite ter, 1995a, b, d). These (containing 402.2 g of XX	n of XX 2 in so trials we	XX in so oil under re perforn	oil and to condition ned using	determine ns relevan the formul	e the it to lated

Findings: The results obtained are presented in summary form in Table 7.1.1.2.2-1. Information derived from field rotational crop studies (4 sites; Winter 1995c) has also been included. In trials performed without vegetation (bare soil), application of 0.7 kg as/ha in the spring period resulted in DT_{so} values for XXXX ranging from 11 to 11 days. DT_{so} values for XXXX determined in bare soil studies, ranged from 111 to 111 days. In trials performed with vegetation, application of 0.7 and 1.4 (two trials) kg as/ha in the spring period resulted in DT_{so} values for XXXX ranging from 11 to 11 days. DT_{so} values for XXXX ranging from 11 to 11 days. DT_{so} values for XXXX ranging from 11 to 11 days. DT_{so} values for XXXX ranging from 11 to 11 days. DT_{so} values for XXXX ranging from 11 to 11 days. DT_{so} values for XXXX ranging from 11 to 11 days. DT_{so} values for XXXX ranged from 111 to 111 days. DT_{so} values for XXXX ranged from 111 to 111 days. DT_{so} values for XXXX ranged from 111 to 111 days. DT_{so} values for XXXX ranged from 111 to 111 days. DT_{so} values for XXXX ranged from 111 to 111 days. DT_{so} values for XXXX ranged from 111 to 111 days. DT_{so} values for XXXX ranged from 111 to 111 days. DT_{so} values for XXXX ranged from 111 to 111 days. DT_{so} values for XXXX ranged from 111 to 111 days. DT_{so} values for XXXX ranged from 111 to 111 days. On the basis of these results it can be concluded that rates of dissipation of XXXX in cropped and bare soil are essentially similar, however, there was some evidence to suggest that dissipation rates were faster with vegetation.

did not have vegetation cover while the soils at 8 locations did have vegetation cover.

Following application of XXXX, residue concentrations declined with time. Starting from an application rate of 700 g XXXX/ha and a soil density of 1.5 g/cm³ a theoretical XXXX concentration of 0.5 mg as/kg was evenly disturbed in the 0-10 cm soil layer. Within 111 to 222 days residues of XXXX declined to between < 0.005 and 0.05 mg/kg (0.005 mg/kg = limit of determination). Taking account of the highest remaining residue, about 90 % of the applied XXXX was degraded within a growing season. Concentrations of the corresponding metabolites 1 and 2 declined to an amount of 0.01 and 0.01 mg/kg, respectively, at the end of the experimental period.

Although not designed to address the rate of degradation in soil, the results obtained in field crop rotational studies, confirmed the fairly rapid rate of degradation of XXXX.

Taking into account the relatively low concentrations remaining in soil after a growing season, the absence of phytotoxic effects even at higher concentrations and the lack of leaching potential into deeper soil layers, a soil accumulation study is not necessary.

- 140 -

Appendix 7	Format for the Compilation of <i>Tier 11</i> Summaries - Annex II		Part 5	Section 5 Fate and Beha Environment		wiour in the	
Company name	Month and year	Active Substance (Name)				page of	-

Table 7.1.1.2.2-1:Field dissipation of XXXX (as SC 400 formulation) in Northern Europe

Refe- rence	Soil source	Cropping situation	Appl rate			Soil properties		istical E XXX	
			as/ha		Organic carbon %	pН	DT ₅₀ (days)	DT ₉₀ (days)	Function
Winter, 1995a	Location 1, UK	cropped soil	0.7	Sandy loam	1.14	7.5	11	111	Sqrt 1.5th order
	Location 2, UK	cropped soil	0.7	Loamy sand	0.88	7.3	11	111	Sqrt 1.5th order
	Location 3, Germany	bare soil	0.7	Silt loam	0.97	6.5	11	111	Sqrt 1st order
	Location 4, Germany	cropped soil	0.7	Loam	1.08	6.8	11	111	2nd order
Winter, 1995b	Location 4, Germany	bare soil	0.7	Silt loam	0.87	6.4	11	111	2nd order
	Location 3, Germany	bare soil	0.7	Sandy loam	1.21	6.6	11	111	Sqrt 1st order
	Location 5, Germany	bare soil	0.7	Sandy loam	1.27	5.9	11	111	Sqrt 2nd order
,	Location 6, Germany	bare soil	0.7	Silt loam	1.00	6.7	11	111	Sqrt 1st order
	Location 7, Germany	bare soil	0.7	Silty clay loam	1.40	7.8	11	111	Sqrt 1st order
Winter, 1995d	Location 1, UK	cropped soil	1.4	Sandy loam	1.08	7.4	11	111	Sqrt. 2nd order
	Location 2, UK	cropped soil	1.4	Sandy loam	1.88	7.0	11	111	Sqrt 1st order
	Location 1, UK	cropped soil	0.7	Sandy loam	1.08	7.4	11	111	Sqrt 2nd order
	Location 2, UK	cropped soil	0.7	Sandy loam	1.88	7.0	11	111	Sqrt 1st order
	Location 1, France	cropped soil	0.7	Silt loam	1.29	7.2	11	111	Sqrt 1st order

- 141 -

Appendix 7	Format for the Compil Summaries - Annex		Part 5	Section 5	Fate and Behaviour in the Environment
Company name	Month and year	Active Substance (Name)			page of
7.1.1.2.3	Storage stability of	f soil residues			
Report:	Winter, H. (1995e) 747/95): Storage stability of XXXX.	Orgà	nics Inc,	unpublished report No.
Guidelines:	No official guidelin	e available			
GLP:	yes (certified labora	tory)			
Test System:		tabolites 1 and 2 were applied d at a temperature below -18		• •	

and 4.2.2 /02).

analyzed using the methods 00111 and 00222 (Winter, 1994a, b - cross references 4.2.2 /01

Findings: The results obtained demonstrate that there is no significant degradation of XXXX and the metabolites 1 and 2 in soil over a period of one year during storage below -18 °C:-

	Recovered amounts (%)				
Days after treatment	0	364			
XXXX	100.1	99.9			
Metabolite 1	100.1	99.9			
Metabolite 2	100.1	99.9			

7.1.2 Adsorption and desorption

Report: Bond, B (1995a): Adsorption/desorption of XXXX in soil. Organics Inc, unpublished report No.: 27566

Guidelines: US EPA-guideline § 163-1 of October 18, 1982. Deviations: none.

GLP: yes (certified laboratory)

Test System: Adsorption and desorption of XXXX was measured using a batch equilibrium procedure (based on EPA Guideline § 163-1) to determine the Kd and Koc values of [cyclopropyl-1-¹⁴C]XXXX in five soils, including one subsoil. Details of the soils used are provided in Table 7.1.2.

Findings: A summary of the results obtained can be found in Table 7.1.2. The adsorption process for XXXX, in the concentration range studied (0.01-5 mg as/ml), can be described with a high degree of accuracy using the Freundlich equation. The adsorption constants Kd calculated from the Freundlich isotherms for the five test soils range from 1.11 to 11.11. Koc values of 111-1111 were obtained.

The percentage adsorption of parent compound varied between 11.1 and 11.1 % of the applied as depending on soil type and concentration. A single desorption determination with 0.01 M CaCl₂ solution resulted in 1.1-11 % of absorbed as being desorbed. The calculated desorption Kd values obtained ranged from 1.11 to 11.11, with corresponding Koc values of 1111 to 1111.

Appendix 7	Format for the C Summaries -	Compilation of <i>Tier II</i> Annex II	Part 5	Section 5 Fate and Behaviour in the Environment
Company name	Month and year	Active Substance (Name)		page of

- 143 -

Table 7.1.2: Adsorption and Desorption of [cyclopropyl-1-¹⁴C] XXXX on a range of soils

	[Adsorption			Desorption		
Soil Reference	Soil Type	Org. C (%)	Kd (ml/g)	l/n	Koc (ml/g)	Kd (ml/g)	l/n	Koc (ml/g)	
Location 1, 0-30 cm horizon	loamy sand	1.8	11.11	0.1111	111	11.11	0.1111	1111	
Location 1, 30 - 60 cm horizon	loamy sand	0.3	11.11	0.1111	1111	1.11	0.1111	1111	
Location 2	silt loam	2.4	11.11	0.1111	1111	11.11	0.1111	1111	
Location 3	silty clay	0.64	11.11	0.1111	1111	11.11	0.1111	1111	
BBA 2.1	sand	0.7	11.11	0.1111	111	1.11	0.1111	1111	

Conclusion: On the basis of these findings XXXX should be classified as being of low mobility to immobile.

7.1.3 Mobility in soil

7.1.3.1 Column leaching studies

In the light of the findings reported in under point 7.1.2 with respect to absorption and desorption characteristics of XXXX, column leaching studies are not required.

7.1.3.2 Aged residue column leaching

- Report: Schulz, K. (1994): Leaching behaviour of XXXX aged in soils. Organics Inc, unpublished report No.: 63489
- Guidelines: BBA: Versickerungsverhalten von Pflanzenschutmitteln (4-2) 1986 Teil IV. Deviations: during irrigation, leaching columns (A, B from the application rate 700 g as/ha, soil from location 1) became partly blocked (both on day 32). Irrigation continued for 23 days (7 days for the first 200 ml). Consequently, a study with a third column was performed using the irrigation time of 2 days specified. The soil sample originally set aside for the determination of microbial biomass at the end of the study, was instead used for a leaching experiment.
- GLP: yes (certified laboratory)
- **Test System:** The leaching characteristics of aged [cyclopropyl-1-¹⁴C]XXXX was studied using three soils: Location 1: loamy sand, location 2: sand, location 3: silty loam. Details of the soil characteristics are included in Table 7.1.1.1.1.1. Soil samples containing labelled XXXX (at rates equivalent to 350 and 700 g as/ha, the latter being the maximum field rate) were incubated in the dark for 0, 30-33 and 60-62 days at a temperature of $20 \pm 1^{\circ}$ C, at 40 % water holding capacity. After ageing the incubated soil was packed on top of a column (inner diameter 5 cm) containing fresh soil. Water was applied to simulate rainfall (300 ml in two days). The leachate was collected in two fractions of about 180 ml each.

Appendix 7	Format for the Compilation Summaries - Annex II	of Tier II	Part 5	Section 5	Fate and Behaviour in the Environment
Company name	Month and year	Active Substance (Name)	<u></u>		page of

- 144 -

Findings: The results obtained for all tests are summarised in Table 7.1.3.2.

Table 7.1.3.2:	Leaching behaviour of [cyclopropyl-1- ¹⁴ C]XXXX in soil (Values in	% of applied
	radioactivity, except "Total residue" and " μ g as/leachate")	-

Applied amount		350 g/ha as					00 g/ha as			350 g/ha as			
Soil (type)	Loca	Location 1 (loamy sand)				Location 2 (sand)				Location 3 (silty loam)			
Ageing (days)	3	0	6	2	3	2	33	6	0	3	0	0 62	
Individual test	A	B	A	В	A	В	C	Α	В	Α	В	A	В
1. Volatile compounds	1.1	1.1	11.1	11.1	11.1	11.1	11.1	11.1	11.1	11.1	11.1	11.1	11.1
¹⁴ CO ₂	1.1	1.1	11.1	11.1	11.1	11.1	11.1	11.1	11.1	11.1	11.1	11.1	11.1
2. Soil (total)	11.1	11.1	11.1	11.1	11.1	11.1	11.1	11.1	11.1	11.1	11.1	11.1	11.1
Segment I	11.1	11.1	11.1	11.1	11.1	11.1	11.1	11.1	11.1	11.1	11.1	11.1	11.1
extract	11.1	11.1	11.1	11.1	11.1	11.1	11.1	11.1	11.1	11.1	11.1	11.1	11.1
as	11.1	11.1	11.1	11.1	11.1	11.1	11.1	11.1	11.1	11.1	11.1	11.1	11.1
Segment II	1.1	1.1	1.1	1.1	1.1	1.1	1.1	1.1	1.1	1.1	1.1	1.1	1.1
Segment III	1.1	1.1	1.1	1.1	1.1	1.1	1.1	1.1	1.1	1.1	1.1	1.1	1.1
3. Leachate (total as and ≥ 5 metabolites)	1.1	1.1	1.1	1.1	1.1	1.1	1.1	1.1	1.1	1.1	1.1	1.1	1.1
Total residue (µg)	1.11	1.11	1.11	1.11	1.11	1.11	1.11	1.11	1.11	.11	1.11	1.11	1.11
Fraction a	1.11	1.11	1.11	1.11	1.11	1.11	1.11	1.11	1.11	1.11	1.11	1.11	1.11
Fraction b	1.11	1.11	1.11	1.11	1.11	1.11	1.11	1.11	1.11	1.11	1.11	1.11	1.11
as	1.11	1.11	1.11	1.11	1.11	1.11	1.11	1.11	1.11	1.11	1.11	1.11	1.11
µg as/leachate (200 ml)	1.11	1.11	1.11	1.11	1.11	1.11	1.11	1.11	1.11	1.11	1.11	1.11	1.11
Σ (1-3) Total	99.9	99.9	99.9	99.9	99.9	99.9	99.9	99.9	99.9	99.9	99.9	99.9	99.9

XXXX and its metabolites displayed a very limited leaching capacity. Following overhead irrigation, segments II and III of the soil columns contained 1-11 % of the applied radioactivity. Almost all the total radioactivity still present, remained in the upper soil segment. The upper segments were processed separately and were found to contain 11-11 % (Location 1) and 11-11 % (Location 3) parent compound, respectively. The radioactivity in segment II (<5 %) was somewhat higher in the experiment with the higher application rate but the radioactivities in segments III were nearly identical (<1 % after 60 days).

•,

- 145 -

APPENDIX 8

FORMAT FOR THE COMPILATION OF TIER II SUMMARIES - ANNEX III

PART 1

Section 1

Identity of the Plant Protection Product; Physical, Chemical and Technical Properties of the Plant Protection Product; Data on Application; Further Information on the Plant Protection Product; Proposals including Justification of the Proposals for the Classification and Labelling of the Plant Protection Product; Proposals for Risk and Safety Phrases in Accordance with Article 16 (1) (g) and (h) and the Proposed Label (Annex III, points 1 to 4 and 12)

The example of a summary and assessment of data which follows is intended to illustrate the approach recommended for the preparation of *Tier II* summaries and assessments. The material included has not been critically assessed for its technical content. Although based on a real submission, the data included in the following summary and evaluation has been amended to protect the commercial interests of the owner of the data.

Applicant should be aware that these guidelines are intended to provide a degree of flexibility. Where in particular cases, it is more appropriate to present the data and information in another format, applicants may do so. In such cases it is recommended that the applicant discuss the format proposed with the Competent Authority of the Member State to which application is to be made.

1	Identity of the n	lant protection product			-	ν.
•		un protection product				
1.1	Applicant:	name and address	Person to c	contact:	xxxxxxxx x	xxxxxxxx
	•		Telephone	No	1111 1111 11	11111
			Telefax No	D	1111 1111 11	11111
1.2	Manufacturer:	name and address	Contact po	oint - as applica	nt	
	Location of plan	It: name and address	Person to c	contact:	XXXXXXXXX X	xxxxxxxx
	-	,	Telephone	No	1111 11111	1
			Telefax No)	1111 1111 11	11111
	Manufacturer o	f the active ingredient:	name and	address		
		U	Person to c	contact:	xxxxxxxx x	xxxxxxxx
			Telephone	No	1111 1111 11	
			Telefax No)	1111 1111 11	11111
1.3	Trade name:		XXXXI			
	Manufacturer's	code number:	0122915 (development nu	umber)	
1.4 ·	Composition of	the preparation				
	Identity of activ	e substance	xxxx			
	CAS, EU and C	IPAC numbers:	CAS: EINECS:	111111-11-1 not allocated	CIPAC: ELINCS:	not allocated not allocated

Appendix 8		e Compilation of <i>Tier I.</i> s - Annex III	7	Part 1	Section 1						
Company name	Company name Month and year Active Substance (Name)										
	ntent of active stance	content of pu	ure active substance:	400 g/I	L XXXX (dea	clared)					
		nce: 431.9 g	g/L XXXX te	chnical							
		at a typical p	ourity of the technical	as of 94 %.		,					
	ntity and content ormulants:	t refer to file o	of confidential inform	ation provided ser	parately (Doc	ument J)					
1.5 Phy:	sical state: liqu	uid : suspension co	oncentrate [Code:	SC]							
1.6 Fun	action fun	ngicide									
2 Phys	sical, chemical a	ınd technical prop	perties of the plant pro	otection product							
Test or Stud	- 1 1	Test material	Findings	Comments	GLP	Reference					
& Annex point	and t method	purity and specification			Y/N						
Colour and physical state											

Test or Study	Guideline	Test material	Findings	Comments	GLP	Reference
& Annex point	and method	purity and specification			Y/N	
Colour and						· ·
physical state						
(IIIA 2.1)				L		
Odour						
(IIIA 2.1)			•			
Explosive						
properties						
(IIIA 2.2.1)						
Oxidizing						
properties						
(IIIA 2.2.2)		· · · · · · · · · · · · · · · · · · ·				
Flash point						
(IIIA 2.3)		:				
Flammability						
(IIIA 2.3)						
Auto-						
flammability						
(IIIA 2.3)						
Acidity or						
alkalinity and						
pН						
(IIIA ² .4.1)						
pH of a 1 %						
aqueous						
dilution,						
emulsion or			9 - Contra 1997 - Contra 19			
dispersion						
(IIIA 2.4.2)						

- 146 -

Appendix 8	Format for the Compilation of <i>Tier II</i>
	Summaries - Annex III

Part 1 Section 1

Company name Month and year

Active Substance (Name)

page of

	~		1			
Test or Study	Guideline	Test material	Findings	Comments	GLP	Reference
&	and	purity and			NOT.	
Annex point	method	specification			Y/N	
Kinematic		N				
viscosity						·
(IIIA 2.5.1)						
Viscosity						
(IIIA 2.5.2)						
Surface tension					1	
(IIIA 2.5.3)						
Relative			,			
density						
(IIIA 2.6.1)		·				
Bulk or tap	•					
density					1	
(IIIA 2.6.2)						
Storage						
stability after 14 days at 54						-
°C				- · · · ·	1	
(IIIA 2.7.1)		ч.				
Stability after						
storage for	:					,
other periods						
and at other						
temperatures						
(IIIA 2.7.1)						
Minimum						
content after						
heat stability			,			
testing						
(IIIA 2.7.1)						
Effect of low			· .			X
temperatures on stability						
(IIIA 2.7.2)						
Ambient						
temperature						
shelf life						
(IIIA 2.7.3)						
Wettability		· · · · · · · · · · · · · · · · · · ·				
(IIIA 2.8.1)						
Persistence of		······				
foaming						
(IIIA 2.8.2)						
Suspensibility						
(IIIA 2.8.3)						
Spontaneity of						
dispersion						
(IIIA 2.8.3)				, 		· · · ·

Format for the Compilation of *Tier II* Summaries - Annex III Appendix 8

Part 1 Section 1

Company name Month and year

Active Substance (Name)

page of

Test or Study	Guideline	Test material	Findings	Comments	GLP	Reference
& Annex point	and method	purity and specification			Y/N	
Dilution	method					1
stability						
(IIIA 2.8.4)			· · · · · · ·			
Dry sieve test						
(IIIA 2.8.5)						
Wet sieve test			· · · · · · · · · · · · · · · · · · ·			
(IIIA 2.8.5)						
Particle size						
distribution -						
nominal size				•		
range of granules						
(IIIA 2.8.6.1)						
Dust content				<u> </u>	†	
and particle			· · · ·			l
size of dust						
(IIIA 2.8.6.2)				,		
Friabilty and						
attrition						
(IIIA 2.8.6.3)						
Emulsifiability,		,			1	
emulsion			· ·			
stability and re-					ļ	
emulsifiability						
(IIIA 2.8.7.1) Stability of						·····
dilute					1	
emulsions						
(IIIA 2.8.7.2)						[
Flowability						
(IIIA 2.8.8.1)						
Pourability						
(including					1	ļ
rinsed residue)					1	
(IIIA 2.8.8.2)					ł	
Dustability following				1	1	1 .
accelerated						
storage						
(IIIA 2.8.8.3)]		
Physical				1	1	1
compatibility of						· ·
tank mixes						
(IIIA 2.9.1)			N - 1			
Chemical						
compatibility of				1	1	
tank mixes					1	
(IIIA 2.9.1)		-		l		

Format for the Compilation of Tier II **Appendix 8** Summaries - Annex III

Part 1 Section 1

Company name Month and year

Active Substance (Name)

page of

Test or Study & Annex point	Guideline and method	Test material purity and specification	Findings	Comments	GLP Y/N	Reference
Adhesion to seeds (IIIA 2.10)		X				
Distribution in seed (IIIA 2.10)						

2.11 Summary and evaluation of data presented under points 2.1 to 2.10

XXXX 400 SC is not explosive, oxidising, or flammable. Its pH is within the range that occurs naturally e.g. in soil. Its stability allows storage under practical and normal commercial conditions. Its technical properties indicate that no particular problems are to be expected, when it is used as recommended.

3 Data on application

3.1 Field of use: agriculture

3.2 Nature of the effects on harmful organisms:

fungicidal XXXX is absorbed to a limited degree in plants and is translocated in the apoplast

3.3 **Details of intended use**

Сгор	Crop code	Disease	Disease code
Barley, spring and winter	HORVS, HORVW	Rhynchosporium secalis	RHYNSE
Winter wheat	TRZAW	Septoria tritici	SEPTTR

3.4 Rate of application per unit treated, in terms of g or kg of preparation and active substance

1.5 L product /ha= 0.6 kg as/ha

3.5 Concentration of active substance in material used (diluted spray) in g/L

1.5 - 3 g/L (1.5 L product = 0.6 kg as. in 200 - 400 L water /ha)

Appendix	8		for the Compilation amaries - Annex III	of Tier II	Part 1 Section 1	
Company	name	Month and	l year	Active Substa	nce (Name)	page of
3.6			the method of ap it of area or volu		of equipment used and type and volume	of
	Spray L/ha	applicatio	on with standard t	tractor mounted	hydraulic field sprayers, water volume 200	- 400
3. 7	Maxi	mum nun	iber of application	ons and their ti	ming	
	2 app	lications	first application last application	: in barley at th	e of disease, ne beginning of flowering (GS 61) ne end of flowering (GS 69)	
		• •	cation, growth st plants to be prote	0	For the first application the crop stage i important, for the last application see a	
			cation, developm organism concer	•	At appearance of disease	
		tion of pro applicatio	otection afforded	l by	3 - 6 weeks depending on disease press	ure
		-	otection afforded number of applic	-	6 - 12 weeks depending on disease pres	sure
	preca	utions be	ing periods or ot tween last applic ting succeeding c	ation and	No waiting period needed	
	Limit if any		choice of succeed	ding crops,	No limitations	
	-		uctions for use as 1, on labels:	s printed	Provided - see document C	
4	Furth	er inform	ation on the plan	t protection pro	oduct	
			d specification of s, types of closure		and materials used in packaging, size, c	apacity,
	1 L bo	ottle:	Material:	HDPE-COEX alternative: H	with barrier of E/VAL or PA DPE bottle	
			Shape/size:	Round / 88.5	x 234	
			Opening:	42 mm diame	ter	

Closure: Screw cap with additional tamper evident, *e.g.* sealing disk

Appendix 8		for the Compilation maries - Annex III	
Company name	Month and	year	Active Substance (Name) page of
5 L c	ontainer:	Material:	HDPE alternative: HDPE-COEX with barrier of E/VAL or PA
		Shape/size:	Square / 194 x 112 x 362, handle isolated from the content
		Opening:	54.7 mm diameter (GIFAP 63)
		Closure:	Screw cap with additional tamper evident, e.g. sealing disk

4.1.2 Suitability of the packaging and closures

Test results:

to areas to be grazed:

Strength, leakproofness, resistance to normal transport and handling

Satisfactory (ADR)

UN registration Nos.	1 litre bottle	xxxxxx	(10 x 1 L),
	,	xxxxxx	(20 x 1 L)
	5 litre container	XXXXXX	(4 x 5 L)

4.1.3 Resistance of the packaging material to its contents

The material proposed for use is known from experience to be very resistant to influences of chemicals: product odours from such container have never developed with any of our products; the material used in its construction is not permeable to solvents - including aromatic hydrocarbons; reactions of the product with oxygen are avoided by replacing all remaining air in the container with nitrogen before closing and sealing.

4.2	Procedures for cleaning applic. equipment and protective cloth		Rinsing with water and detergent
	Effectiveness of the cleaning p	rocedures:	The product is suspensible in water. It can be removed from surfaces with water. The addition of detergent enhances the cleaning process.
4.3.1	Pre-harvest intervals, re-entry plants, plant products, treated		ithholding periods to minimize residues in crops, es
	Pre-harvest interval (in days) for each relevant crop	Barley:	latest application at the beginning of flowering (GS 61)
		Wheat:	latest application at the end of flowering (GS 69)
,	Re-entry period (in days) for li	vestock,	

Not relevant, no grazing

Appendix 8	Format for the Compilation of 2 Summaries - Annex III	Fier II	Part 1	Section 1
Company name	Month and year	Active Substance (Name)		page of

Re-entry period (in hours or days) for man to crops, buildings or spaces treated

XXXX has only a very limited tendency to volatilize under practical use conditions. Estimates of the fate in the troposphere resulted in half lives < 6 hours. Under practical conditions of use there is no reason for workers to enter a cereal crop shortly after treatment. Therefore a specific re-entry period is not required.

Withholding period (in days) for animal feedingstuffs:	Not relevant, no use as a feedingstuff before harvest
Waiting period (in days) between application and handling treated products:	Not relevant, crop is not handled before harvest
Waiting period (in days) between last application and sowing or planting succeeding crops:	Not relevant, no phytotoxicity and no residue exposure for succeeding crops

4.3.2 Information on any specific agricultural, plant health or environmental conditions under which the preparation may or may not be used

None of the test results obtained or observations made were such that restrictions should be imposed.

4.4 Statement of the risks arising and the recommended methods, precautions and handling procedures to minimize those risks, relating to

Handling and storage

Information on safe handling:		tainers, use local exhaust ventilation to preading. Make provision for product and retained.
Information on storage:		store in a dry place. Store so that o not have access. Keep away from food, og stuffs.
Transport information		
GGVSee/IMDG Code: 1.1	UN No.: 1111	MFAG: 111 EmS: 1 11

PG: III	MPO: NO	
GGVE/GGVS: Class 3 No.	11C	RID/ADR: Class 1 No. 11C
Warning sign: Hazard no.	030	Substance no. 1111
ADNR: Class 3	No. 1 Cat 1	ICAO/IATA-DGR: 1 1111 III
Declaration for land shipment:	1.1% XXX 1111 / SOLV	VENT-SUSPENSION

- 153 -		153		
---------	--	-----	--	--

Appendix 8	Format for the Compilation Summaries - Annex III	n of <i>Tier II</i>	Part 1 Section 1	
Company name	Month and year	Active Substance (Name	;) p	age of
Decla	ration for sea shipment:	1.1% XXX 1111 / SC	DLVENT-SUSPENSION	
Decla	ration for shipment by air:	ICAO/IATA - labels	4.1 (flammable solids) UN-Nr.:xxxx	
Other information:		Flammable, flash po Avoid heat above + 0	int + 00 °C. Irritating to skin and 0 °C. Keep separated from foodstuffs.	
		Well ventilated areas	full face mask with combination e.g. ABEK-P2 (offers no protection carbon monoxide!)	
		Enclosed premises:	respirator with independent air su Contain fire fighting water.	ıpply.
Prote	ctive clothing and equipn	nent proposed		
	duct is handled while not e skin contact may occur:	Hand protect Keep work a Avoid contac Keep workin Change badh	ion: protective gloves for chemicals	K-P2
Fire-f	ighting measures:	Extinguishing media	sprayed water jet, foam, exting powder, CO ₂ , sand.	uishing
		Fight fire in early protection.	stages if safe to do so. Wear resp	oiratory
	dures to minimize the ation of waste:	the short ter necessary for	immediate requirements. Do not a pray solution greater than is requir	than is mix a
	nation on combustion pro to be generated in the ev :	ent In the event of	of fire, the formation of hydrogen cyani xide and nitrogen oxides must be antic	

Prevent entry into drains, waters or soil. Use adsorbent material to collect spillage (*e.g.* sawdust, peat, chemical binder). Place contaminated adsorbent in closable containers. Use a damp cloth to clean floors and other objects after removal of contaminated adsorbent. Also place used cleaning materials into closable receptacles.

Appendix 8	Format for the Compilation of 2 Summaries - Annex III	Fier II Part 1 Section 1
Company name	Month and year	Active Substance (Name) page of
	ection of emergency workers bystanders:	Use the personal protective equipment proposed above.
First	aid measures:	
Gene	ral information:	Remove victims from the danger zone. Remove soiled or soaked clothing immediately.
Upon	inhalation:	Bring accident victims out into the fresh air. Call doctor immediately.
Follo	wing skin contact:	Wash skin immediately with copious amounts of water and soap. Then seek medical advice.
Follo	wing eye contact:	Rinse eyes thoroughly with water. Consult an eye specialist.
Upon	swallowing:	Call emergency doctor immediately.

4.6.1 Neutralization procedures (*e.g.* reaction with alkali to form less toxic compounds) for use in the event of accidental spillages

A neutralization procedure cannot be proposed (see Annex II, 3.9).

4.6.2 Pyrolytic behaviour of the active substance under controlled conditions at 800° C and the content of polyhalogenated dibenzo-p-dioxins in the products of pyrolysis

Not applicable, as the product does not contain halogens.

Detailed instructions for safe disposal of the plant protection product and its packaging

Package product wastes. Close and label waste receptacles and, likewise, any uncleaned empty containers. Dispose of them at a suitable waste incineration plant in accordance with the official regulations. Where large quantities are concerned, consult the supplier.

Waste code number: 11111 old stock and remainders of crop protection and pest control products.

111111 production waste from crop protection and pest control products.


4.6.3 Methods other than controlled incineration for disposal of the plant protection product, contaminated packaging and contaminated materials

No other methods are currently available

- 154 -

Appendix 8	Format for the Compila Summaries - Annex	tion of <i>Tier 11</i> III		Part 1	Section 1	
Company name	Month and year	Active Sub	stance (Name)			page of
12.3				-		
						;
· .						
	,					,
	۱.					
	,					
		· .				
		,				,
						x

- 155 -



·

Appendix 8

۰.

Format for the Compilation of Tier II Summaries - Annex III

PART 2

Section 3 Toxicological Studies (Annex III, Point 7)

The example of a summary and assessment of data which follows is intended to illustrate the approach recommended for the preparation of *Tier II* summaries and assessments. The material included has not been critically assessed for its technical content. Although based on a real submission, the data included in the following summary and evaluation has been amended to protect the commercial interests of the owner of the data.

Applicant should be aware that these guidelines are intended to provide a degree of flexibility. Where in particular cases, it is more appropriate to present the data and information in another format, applicants may do so. In such cases it is recommended that the applicant discuss the format proposed with the Competent Authority of the Member State to which application is to be made.

7.2 Data on exposure

7.2.1 **Operator exposure**

7.2.1.1 Estimation of operator exposure

7.2.1.1.1 Estimation of operator exposure using the German model

XXXX 400 SC is applied using tractor mounted field crop sprayers with hydraulic boom and nozzles. Only applications to field crops are intended. Operator exposure estimates were calculated using the following model:

Uniform Principles for Safeguarding the Health of Applicators of Plant Protection Products (Uniform Principles for Operator Protection); Mitteilungen aus der Biologischen Bundesanstalt für Land- und Forstwirtschaft, Berlin-Dahlem, no. 277, 1992 ("German model")

Data used for the calculation

The following assumptions have been made in calculating operator exposure:

the area treated in one day is:	20 ha/day for field crops / tractor mounted
the application rate is:	750 g as/ha for field crops

The estimation of operator exposure was completed for two situations with regard to personal protective equipment (PPE):

no PPE: disregarding the recommendations on the label, no personal protective equipment used when handling the undiluted product and during application

Appendix 8		r the Compi aries - Anne	ation of <i>Tier 11</i> x III	Part 2	Section 3	Toxicological Studies (Annex III, Point 7)
Company name	Month and y	/ear	Active Subs	ance (Name)		page of
with	PPE:	the follow	ing personal protec	tive equipme	nt used	
		- W	hen handling the	undiluted pro	oduct: glo	wes, standard protective garment

- 158 -

- (plant protection) and sturdy footwear
- when handling the diluted product: standard protective garment (plant protection) and sturdy footwear.

It should be noted that this selection of protective measures is not intended to be a recommendation for the PPE necessary PPE when handling XXXX 400 SC. It does not take into account specific requirements which may arise in individual Member States or the necessity to wear tight-fitting goggles because of irritant effects for eyes. Additional PPE can be used to further reduce the exposure of the operator.

Calculation for field crops / tractor mounted

Amount handled per day = treated area x use rate = 20 ha/day x 0.75 kg as/ha = 15.0 kg as/day

No PPE

Im	= 0.0006	mg/kg as x 15.0 kg as/day	=	0.009	mg/person and day
$\mathbf{D}_{\mathbf{m}}$	= 2.4	mg/kg as x 15.0 kg as/day	=	36.0	mg/person and day
Ia	= 0.001	mg/kg as x 15.0 kg as/day	=	0.015	mg/person and day
$\mathbf{D}_{\mathbf{a}(\mathbf{c})}$	= 0.06	mg/kg as x 15.0 kg as/day	=	0. 9 0	mg/person and day
$\mathbf{D}_{\mathbf{a}(\mathbf{h})}$	= 0.38	mg/kg as x 15.0 kg as/day	=	5.70	mg/person and day
$\mathbf{D}_{\mathbf{a}(\mathbf{b})}$	= 1.6	mg/kg as x 15.0 kg as/day	=	24.0	mg/person and day

With PPE

Abbrariationa	T	1.4			
$D_{a(b)}$	= 1.6	mg/kg as x 15.0 kg as/day x 0.05^*	'=	1.20	mg/person and day
$\mathbf{D}_{\mathbf{a}(\mathbf{h})}$	= 0.38	mg/kg as x 15.0 kg as/day	=	5.70	mg/person and day
$\mathbf{D}_{\mathbf{a}(\mathbf{c})}$	= 0.06	mg/kg as x 15.0 kg as/day	=	0.90	mg/person and day
Ia	= 0.001	mg/kg as x 15.0 kg as/day	=	0.015	mg/person and day
$\mathbf{D}_{\mathbf{m}}$	= 2.4	mg/kg as x 15.0 kg as/day x 0.01*	* =	0.36	mg/person and day
I _m	= 0.0006	mg/kg as x 15.0 kg as/day	==	0.009	mg/person and day

Abbreviations:	I = estimated inhalation exposure; m	= during mixing/loading;	a = during application
	D = estimated dermal exposure	(c) = head;	(h) = hands;
	(b) body	* reduction coefficien	t

A summary of the expected operator exposures is provided in the following tables

Table 7.2.1.1.1-1	Estimated operator	r exposure / no PPE
--------------------------	--------------------	---------------------

Dermal exposure	[mg/person/day]
Mixing/loading	36.0
Application	30.6
Total	66.6
Inhalation exposure	
Mixing/loading	0.009
Application	0.015
Total	0.024

Appendix 8	8 Format for the Compilation of <i>Tier II</i> Summaries - Annex III		Part 2 Section 3 Toxicological Studies (A Point 7)		nex III,	
Company name	Month and year	Active Substand	e (Name)			page of

- 159 -

Table 7.2.1.1.1-2: Estimated operator exposure / with PPE

Dermal exposure	[mg/person/day]
Mixing/loading	0.36
Application	7.80
Total	8.16
Inhalation exposure	
Mixing/loading	0.009
Application	0.015
Total	0.024

Determination of the tolerable exposure (see also 5.10.2.2 of Annex II, *Tier II*)

The following NOELs were obtained in toxicological studies relevant to operator safety with XXXX:

Study type	NOEL
subacute dermal rabbit	5 mg/kg bw/day (systemic NOEL)
subacute inhalation rat	14.3 mg/m ³ air (corresponding to 5.1 mg/kg bw/day)

In the subacute dermal study, 5 mg/kg bw/day was the highest dose tested, because of animal welfare considerations - the irritant action of XXXX. It can be assumed from the results of the subacute and subchronic oral toxicity studies that the actual systemic NOEL after dermal application is substantially higher than 5 mg/kg bw/day.

Using a safety factor of 25 the tolerable dermal (D_{tol}) and inhalation exposure (I_{tol}) are calculated to be:

 $D_{tol} = 5 \text{ mg/kg bw x } 70 : 25 = 14 \text{ mg/person/day}$

 $I_{tol} = 5.1 \times 70$: 25 = 14.28 mg/person/day

Comparison of estimated and tolerable exposure

Using the following equation, the total degree of exposure (E) can be calculated for the two conditions of operator protection assumed; values of E < 1 indicate that no risk for the applicator exists.

$$E = \frac{I}{Itol} + \frac{D}{Dtol}$$

Appendix 8	Format for the C Summaries	ompilation of <i>Tier II</i> Annex III	Part 2	Section 3	Toxicological Studies (A Point 7)	ınex III,
Company name	Month and year	Active Substar	nce (Name)			page of
a)	no PPE	$E = \frac{0.024}{14.28} + \frac{66.6}{14}$	= 0.001	7 + 4.757 	= 4.76	
b)	with PPE	$E = \frac{0.024}{14.28} + \frac{8.16}{14}$	= 0.001	7 + 0.583	= 0.58	

- 160 -

Assessment

The results of the calculations using the German model show, that inhalation exposure is not critical. When assessing the risk of dermal exposure to XXXX, it must be taken into account that the highest dose tested in the subacute dermal study was determined in the light of the irritation potential for rabbits. The actual systemic NOEL is assumed to be substantially higher. Nevertheless, when applying the model with the available NOEL, a sufficient margin of safety exists for XXXX with regard to systemic toxicity if standard protective equipment is used.

7.2.1.1.2 Estimation of operator exposure using the UK model

XXXX 400 SC is applied using tractor mounted field crop sprayers with hydraulic boom and nozzles. Only applications to field crops are intended. Operator exposure estimates were done using the "UK model" (Predictive Operator Exposure Model (POEM), UK MAFF, 1992).

Data used for the calculation	Area treated per day:	50 ha
,	Application dose: Container:	750 g as/ha 5 litres with 51 mm opening

Penetration of gloves

Results of tests to measure the penetration of XXXX 400 SC through gloves have shown that only extremely low amounts penetrate (Maasfeld, 1995). Therefore, no relevant exposure of the operator's hands is expected when gloves are worn. The 5 % penetration value used for the calculation (mixing/loading and application) must be regarded to be a worst case assumption which overestimates exposure.

Absorption data

The absorbed dose, following inhalation exposure, was calculated on the basis of the assumption that there is 100 % retention and absorption of inhaled material.

The dermal absorption of XXXX from the product (XXXX 400 SC) was investigated under *in vivo* conditions in the rat and *in vitro* using rat and human skin. Tests were done with the undiluted product and a 1:100 dilution, which slightly exceeds the maximum field use concentration (1.5:200).

A summary of the dermal absorption data on XXXX 400 SC is provided at point 7.3.

Appendix 8	Format for the Compilation of Summaries - Annex III	f <i>Tier II</i> Pa	art 2 8	Section 3	Toxicological Studies (Annex I Point 7)	II,	
Company name	Month and year	Active Substance (Na	me)	<u></u>	p	age (of

- 161 -

The calculations that follow were done using a 5 % skin absorption figure for both mixing/loading and application.

Personal protective equipment

The calculation of the estimated operator exposure was made for different scenarios with respect to personal protective equipment (PPE):

no PPE:	disregarding the recommendations on the label, no personal protective equipment used, when handling the undiluted product and during application
with PPE:	gloves, standard protective garment (plant protection) and sturdy footwear, worn when handling the diluted and the undiluted product
glovés:	during mixing/loading and during application.

Poem calculations

The calculations were performed using the relevant spreadsheet. Results obtained are given in the following table.

Table 7.2.1.1.2-1: POEM calculation for tractor mounted field crop application

A PRODUCT DATA

1 Product name	XXXX 400 SC
2a Active ingredient	XXXX
2b Concentration	500 mg/ml
3 Formulation type	EC
4a Main solvent	
4b Concentration of solvent	na
5 Maximum in-use as concentration	3.750 mg/ml

B EXPOSURE DURING MIXING AND LOADING

la Container size	5	litres		
1b Hand contamination/operation	0.01	ml		
2 Application dose	1.5	litres product/ha	37.5	kg as/day
3 Work rate	50	ha/day		., ,
4 Number of operations	15	/day		
5 Hand contamination	0.15	ml/day		
6 Protective clothing	None		Gloves	
7 Transmission to skin	100		5	%
8 Dermal exposure to formulation	0.15	•	0.0075	ml/dav
9 Concentration of as	500		500	mg/ml
10 Dermal exposure to as	75,000			mg/day
11 Percent absorbed	5			%
12 Absorbed dose	0.063		0.003	mg/kg bw/day

Арре	endix 8	Format for the Compilation Summaries - Annex II		Part 2	Section 3 Toxicologica Point 7)	l Studies (Annex 1	(11,
Com	pany name	Month and year	Active Substa	nce (Name)	Westerner	J	bage of
С	EXPOSUR	E DURING SPRAY APPLI	CATION				
		technique - Vehicle with a	cab boom hydraulic	nozzles			
	Applicatior			sprav/ha			
		surface contamination		ml/h			
4	Distribution	n	Hands		Trunk	Legs	
_			65		10	25	%
	Clothing		NONE			PERMEABL	
	Penetration	-	100	-	5	15	%
	Dermal exp		6.5	0.325	0.05	0.375	ml
8	Duration of	exposure	6	h			
	PPE		NONE	GLC	VES		
		al exposure to spray	41.55		4.5 ml/day	•	
	Concentrat		3.750		3.750 mg/ml		
		posure to as	155.813	10	6.875 mg/day		
	Percent ab:		5		5 %		
12	Absorbed	dose	0.130	(0.014 mg/kg bw/day		
ΕI	NHALED I	EXPOSURE DURING SPRA	AY APPLICATION	· .			
1	Inhalation e	exposure	0.01	ml/h			
2	Duration of	exposure	· 6	h			
3	Concentrati	on of as	3.750	mg/ml			
4	Inhalation e	exposure to as	0.225	mg/day			
5 1	Percent abs	orbed	100				
6	Absorbed o	lose	0.004	mg/kg bw/d	Ry		
F	PREDICT	ED EXPOSURE					
	No gloves	·	0.196	mg/kg bw/da	v		
		when mixing/loading		mg/kg bw/da			
3 (Gloves only	during spray application		mg/kg bw/da			
	Gloves duri mixing/load	ng spray application &	0.021	mg/kg bw/da	y		

- 162 -

Determination of tolerable exposure

For XXXX an acceptable operator exposure level (AOEL) of 0.4 mg/kg bw/day has been proposed (see Annex II point 5.10.2.2). For a 60 kg person this corresponds to 24 mg active substance per day. The AOEL is based on the systemic NOEL established in subacute/subchronic toxicological studies (10 mg/kg bw/day). In the context of the quality, extent and consistency of the toxicological data base available and the results of the absorption, distribution, and excretion studies reported, a safety factor of 25 is considered to be appropriate for XXXX.

Appendix 8	Format for the Compi Summaries - Anne		Part 2	Section 3	Toxicological Studies (Annex III, Point 7)	
Company name	Month and year	Active Substance (Name)			pag	e of

Assessment

The portion of the AOEL which is accounted for by the estimated exposure, was calculated to be as follows:-

	% of AOEL claimed
no PPE	49.00 %
gloves only when mixing/loading	34.25 %
gloves only during spray application	19.25 %
gloves during mix/loading and spray application	5.25 %

Table 7.2.1.1.2-2:

2-2: Portion of AOEL claimed by the expected operator exposures

The results of the POEM calculations show that only 50 % of the AOEL is accounted for under practical conditions of use, where no personal protective equipment is used. Therefore harmful effects from exposure to XXXX do not arise for operators wearing the recommended personal protective equipment. However, because of the skin irritant properties of XXXX 400 SC it is absolutely necessary to wear gloves during mixing/loading. Where gloves are worn during mixing/loading, the estimated exposure is no more than 34 % of the proposed AOEL.

It can be concluded that XXXX 400 SC can be handled safely under the recommended conditions of use.

7.2.1.2 Measurement of operator exposure

Since the risk assessment carried out indicated that the health-based limit value (AOEL) will not be exceeded under practical conditions of use, a study to provide a measure of operator exposure to XXXX 400 SC under field conditions, was not necessary and therefore was not carried.

7.2.2 Bystander exposure

Given the low vapour pressure of XXXX 400 SC and its low inhalation toxicity, problems for bystanders by the inhalation route are not anticipated. Dermal exposure due to drift of spray material, calculated using spray drift rates established under practical conditions of use, indicated that the worst case exposure (person standing at the edge of the area being treated during a full working day) was likely to be less than 00 % of the AOEL.

Appendix 8	Format for the Compilation of <i>Tier II</i> Summaries - Annex III		Part 2	Section 3	Toxicological Studies (Annex III, Point 7)			
Company name	Month and year	Active Subst	ance (Name)		page	of		

- 164 -

7.2.3 Worker exposure

XXXX 400 SC is normally used at times, when it is not necessary to enter crops shortly after spraying. It is therefore not necessary to determine a particular re-entry time for workers. In cases where re-entry is not avoidable, personal protective equipment similar to those of the operator (gloves and standard protective garment) is regarded to provide sufficient protection.

7.3 **Dermal absorption**

The dermal absorption of XXXX from the product (XXXX 400 SC) was investigated under in vivo conditions in the rat and in vitro using excised rat and human skin. Tests were done with the undiluted formulation and with a 1:100 dilution, a dilution rate which slightly exceeds the maximum field use concentration (1.5 : 200).

The results are summarised in the following table.

		neat product	1:100	Reference
in vivo - rat	8 hr	13.1 %	62.4 %	Weber, 1994
	24 hr	23.6 %	60.7 %	
in vitro - rat skin	8 hr	0.26 %	5.18 %	Brain <i>et al</i> , 1994
	24 h	1.69 %	26.84 %	
in vitro - human skin	8 hr	0.02 %	030%	Brain <i>et al</i> , 1994

0.35 %

184 %

24 hr

in vivo human =

Table 7.3-1: Dermal absorption of XXXX in different test systems; results are expressed as % active ingredient absorbed during 8 and 24 h.

From these data, dermal absorption figures for "human skin in vivo" can be calculated, using the following formula:-

in vitro human x in vivo rat

in vitro rat

Appendix 8	Format for the Compliation of <i>Tier II</i> Summaries - Annex III		Part 2	Section 3 Toxicological Studies (Annex 1 Point 7)			s (Annex III,	,
Company name	Month and year	Active Substanc	e (Name)	J			pag	e of

- 165 -

The calculated results obtained are given in the next table:-

Table 7.3-2:Dermal absorption of XXXXextrapolated for human skin in vivo

	neat product	1 : 100
8 h	1.0 %	3.6 %
24 h	4.9 %	4.2 %

It is to be noted that the operator exposure calculations referred to at point 7.2.1, were done using a 5 % dermal absorption figure for mixing/loading and application.

7.4

- 166 -

Appendix 8

PART 3

Section 6 Ecotoxicological Studies (Annex III, Point 10)

The example of a summary and assessment of data which follows is intended to illustrate the approach recommended for the preparation of *Tier II* summaries and assessments. The material included has not been critically assessed for its technical content. Although based on a real submission, the data included in the following summary and evaluation has been amended to protect the commercial interests of the owner of the data.

Applicant should be aware that these guidelines are intended to provide a degree of flexibility. Where in particular cases, it is more appropriate to present the data and information in another format, applicants may do so. In such cases it is recommended that the applicant discuss the format proposed with the Competent Authority of the Member State to which application is to be made.

10.1 Effects on Birds

Birds and mammals may be exposed to XXXXXX mainly by the consumption of contaminated feed. The expected typical maximum residue levels on leaves, insects and seeds were calculated according to Hoerger and Kenaga (1972). Information relating to crops, application rates and intervals is given in Table 10.1-1. The values of the expected initial residue concentrations of XXXXXX and for the highest possible level of daily intake by birds and mammals are provided in Table 10.1-2 and 10.1-3.

To calculate the highest possible level of daily intake of XXXXXX by birds and mammals, it was assumed that small birds ($ca \ 20 \ g$ bw) consume approximately 30 % of their body weight per day, whereas bigger animals (>100 g bw) ingest approximately 10 % of their body weight daily.

Long term predicted environmental concentrations (PEC_{lt}), were calculated as the time weighted average concentration for the respective time interval according to the formula

$$PEC_{1} = PEC_{1} \cdot \frac{DT50}{t_{1} \cdot \ln(2)} (1 - e^{(-t_{1} \cdot \ln(2)/DT50)})$$

where PEC_{lt} = time weighted average concentration, PEC_i = initial concentration, DT50 = half-life for dissipation and t_i = time period concerned.

For these calculations, the mean of the measured half-life in plant material of XXXXXX in different crops of 7.6 days was used (average from 21 studies, RA-reports: XXX, YYY, ZZZ; see Annex II, point 6). For the purposes of the calculation, the application rates and intervals given in Table 10.1-1 were used. That application scenario was chosen in order to approach a realistic worst-case situation relevant to commercial practice.

The estimated time weighted average concentration in green mass was arrived at by extrapolation from the *normalized* area under the curve for the actual estimated concentration values. This concept is depicted in Figures 10.1-1 and 10.1-2, while the values are given in Tables 10.1-4 and 10.1-5.

Appendix 8	Format for the Compilation of Summaries - Annex III	Tier II Part 3	Section 6	Ecotoxicological Studies (Annex III Point 10)
Company name	Month and year	Active Substance (Name)		page of

Table 10.1-1: Crops, application rates and intervals

Сгор	Application (maximum frequency)	mean or highest rate assigned g as/ha
grapes	3 applications/10d interval	500
tomatoes	3 applications/10d interval	750
fruit trees	4 applications/10d interval	750
berries	4 applications/10d interval	1000

Table 10.1-2 Exposure of birds and mammals

Target culture / crop	Application rate	typical maximum initial residue concentration (mg as/kg feed) according to Hoerger & Kenaga, 1972				
	kg as/ha	leaves	seeds or bigger insects			
grapes	0.5	15.63	14.73	8.04	1.34	
tomatoes	0.75	23.44	22.10	12.05	2.01	
fruit trees	0.75	23.44	22.10	12.05	2.01	
berries	1.0	31.25	29.46	16.07	2.68	

Target culture / crop	Application rate	leaves / s	Maximum daily intake of as (mg/kg bw/day): leaves / small insects / diet of small and bigger insects / seeds or bigger insects						
	kg as/ha	sma	small animals (ca 20 g bw) *				r animals (> 100 g bv	v) **
grapes	0.5	4.69	4.42	2.41	0.40	1.56	1.47	0.80	0.13
tomatoes	0.75	7.03	6.63	3.62	0.60	2.34	2.21	1.21	0.20
fruit trees	0.75	7.03	6.63	3.62	0.60	2.34	2.21	1.21	0.20
berries	1.0	9.38	8.84	4.82	0.80	3.13	2.95	1.61	0.27

* for small animals (ca. 20 g bw) daily feed consumption of 30 % of body weight is assumed,

** for bigger animals (> 100 g bw) daily feed consumption of 10 % of body weight is assumed

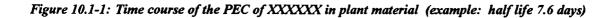
Appendix 8	Format for the Compilation of <i>Tier II</i> Summaries - Annex III		Part 3	Section 6	Ecotoxicological Studies (Annex III Point 10)	
Company name	Month and year	Activ	e Substance (Name)		page of	ſ

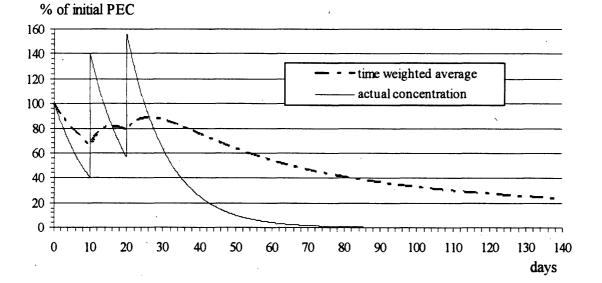
- 169 -

Spray schedule based on 3 applications with an interval of 10 days in between as used in grapes and tomatoes:-

(d)	actual concentration (% of initial)	time weighted average (% of initial)
0	100.00	100.00
1	91.28	95.21
2	83.33	91.06
4	69.43	83.47
5	63.38	80.00
7	52.81	73.63
14	97.32	80.70
21	142.68	82.62
28	75.35	88.23
42	21.02	72.95
60	4.07	54.15
90	0.26	36.56
91	0.24	36.16
147	0.00	22.40
161	0.00	20.46
360	0.00	9.15

Table 10.1-4: Time course of the PEC of XXXXXX in plant material (example: half life 7.6 days)





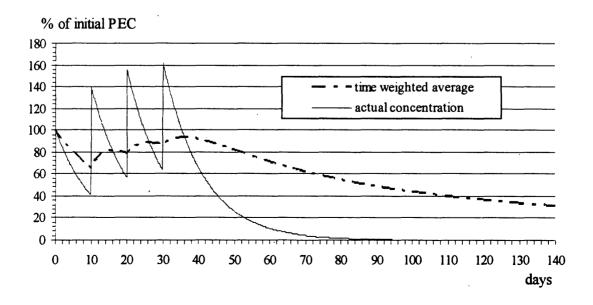
Appendix 8	Format for the Compilation of <i>Tier II</i> Summaries - Annex III		Part 3	Section 6	Ecotoxicological Point 10)	Studies (A	nnex III	
Company name	Month and year	Active Substa	nce (Name)			~	page o	ſ

Spray schedule based on 4 applications with an interval of 10 days in between as used in fruit trees and berries:-

Table 10.1-5: Time course of th	e PEC a	of XXXXXXX in	plant material	(example:	half life 7.6 days)
---------------------------------	---------	---------------	----------------	-----------	---------------------

(d)	actual concentration (% of initial)	time weighted average (% of initial)
0	100.00	100.00
1	91.28	95.21
2	83.33	91.06
4	69.43	83.47
5	63.38	80.00
7	52.81	73.63
14	97.32	80.70
21	142.68	82.62
28	75.35	88.23
42	54.49	90.45
60	10.55	71.31
90	0.68	48.74
91	0.62	48.21
147	0.00	29.89
161	0.00	27.29
360	0.00	12.21

Figure 10.1b: Time course of the PEC of XXXXXX in plant material (example: half life 7.6 days)



- 170 -

+	171	-
---	-----	---

Appendix 8	Format for the Compilation Summaries - Annex III	n of <i>Tier II</i>	Part 3	Section 6	Ecotoxicological Studies (Annex III Point 10)
Company name	Month and year	Active Subs	tance (Name)		page of
10.1.1	Acute oral toxicity			,	
Report:	Grau, R. (1995): XXX Bayer AG, unpublishe			toxicity to	bobwhite quail.
Guidelines:	EPA § 71-1 Deviations: Only two o	dose levels			
GLP:	yes	,			
			a .a		TT maint 1) aim-1- am

Material and methods: XXXXXX, purity: 95.7%, Specification (see Annex II, point 1), single oral administration in gelatine capsules without any carrier to adult Bobwhite Quail (26-week-old): 1050 or 2000 mg as/kg bw; subsequent observation period of 14 days.

Findings:

Acute oral toxicity to birds

Test substance	TG as
Test object	Bobwhite quail ♂& ♀
LD ₅₀ mg as/kg bw	> 2000
Lowest observed effect level (LOEL) mg as/kg bw	2000
Highest tested dose without toxic effect (NOEL) mg as/kg bw	1050
Toxic threshold effect level, TEL (mean LOEL-NOEL) mg as/kg bw	1449

Observations: The LD_{50} value, the lowest observed effect level (LOEL), and the no effect dose (NOEL) are listed in the Table. The LD_{50} value was determined to be greater than 2000 mg as/kg bw.

Single oral doses of 1050 and 2000 mg as/kg bw were given. No mortalities were observed. The no observed effect level (NOEL) was 1050 mg as/kg bw based on dose dependent statistically significant differences in body weight development over the full observation period in female birds. On the basis of visible symptoms, the NOEL was \geq 2000 mg as/kg bw.

Gross pathology: No visible effects on body organs were visible at post-mortem examination of birds from the 2000 mg as/kg bw treatment level.

Conclusion: XXXXX has no acute oral toxicity to birds. In view of these findings, further studies using the formulated product were not conducted

Risk assessment: The highest potential levels of intake of XXXXXX by small birds are associated with residues on seeds or insects (1:1 ratio, small and bigger insects). At application rates between 0.5 and 1.0 kg as/ha the highest likely daily XXXXXX intake by small birds was calculated as 4.82 to 0.4 mg as/kg bw/day (Table 10.1-3). Accordingly, the minimum acute toxicity/exposure ratio (TER_a = LD₅₀/ETE_i) for small birds is > 415 (insects) to > 4978 (seeds).

Larger birds with a body weight of greater than 100 g, that feed partly on leaves (diet of 10 % leaves and 90 % insects) may be exposed to higher residue levels but their *body weight/daily feed intake* ratio is lower (assumed

¹⁴ The description of this test, which relates to the toxicity of the active substance, is repeated here for the convenience of the reader

Appendix 8	Format for the Compilation of Summaries - Annex III	<i>Tier II</i> Part 3	Section 6	Ecotoxicological Studies (Annex III Point 10)
Company name	Month and year	Active Substance (Name)		page of

- 172 -

to be 0.1, or 10%). In this case, the TER_a for application rates between 0.5 and 1.0 kg as/ha is >1137 to >14933 based on intake figures for XXXXXX of 1.76 to 0.13 mg as/kg bw/day (Table 10.1-3).

The time weighted average concentration for a time period of 5 days is expected to be 80 % of initial concentration (cf Table 10.1-4 and 10.1-5). On the basis of diets of 90 % insects and 10 % leaves or of seeds, the short term TER_{st} (LC₅₀/PEC_{5d}) for birds is calculated to be > 355 and > 4667, respectively [see Annex II, chapter 8.1.2; 5-day dietary for Bobwhite quail and mallard duck LC50 > 5000 mg as/kg feed].

The time weighted average concentration (cf Table 10.1-4 and 10.1-5) for a time period of 23 weeks would be 20.46 or 27.29 % of an initial concentration, based on 3 or 4 repeated applications for the different crops concerned. Based on diets of 90 % insects and 10 % leaves or of seeds, the long term TER_t (NOEC/PEC_{161d}) for birds is calculated to be between 432 and 7569 [see Annex II, chapter 8.1.3; 23-week reproduction Bobwhite quail NOEC = 2074 mg as/kg feed].

Furthermore, it is very unlikely that birds under field conditions would consume exclusively contaminated feed. Therefore a risk to birds arising from dietary exposure can be excluded.

10.1.2 Supervised cage or field trials

Due to the high acute, short term and long term toxicity/exposure ratios (TER_a , TER_{st} , TER_{lt}) for the active substance, no further studies are considered necessary. Risks to birds from residues of XXXXXX can be excluded.

10.1.3 Acceptance of bait, granules, or treated seeds by birds

Not applicable for plant protection products intended for application by spraying.

10.1.4 Effects of secondary poisoning

Use of plant protection products containing active substances having a high bioaccumulation potential could theoretically result in risks for birds as a result of secondary poisoning. The steady state bioconcentration factor for XXXXXX in a laboratory study with bluegill sunfish (whole fish), was determined to be in the range of 132-185 (mean 159, see Annex II, paragraph 8.2.3). The initial aquatic PEC, based on 1m and 30 cm water depth and different drift rates of 0.6-1.5 %, is in the range of 0.45 to 3.75 μ g as/L (*cf* Table 10.2-1). Theoretically, maximum concentrations in fish could, for a short time, reach a level of about 0.072 - 0.596 mg as/kg (PEC - values multiplied by the mean BCF of 159). Based on the acute toxicity for birds of XXXXXX (LD₅₀ of > 2000 mg as/kg bw - *cf* paragraph 10.1.1), the maximum concentration in fish of 0.072-0.596 mg as/kg and the assumption of a daily feed intake of 10 % of the body weight, the TER_a was calculated to be > 279525 to > 33543. For short term exposure, a TER_{st} of > 69881 to > 8386 was calculated, based on the LC₅₀ for birds of >5000 mg as/kg feed (see Annex II, paragraph 8.1.2) and on XXXXXX concentrations of 0.072-0.596 mg as/kg fish.

In conclusion, a risk to birds as a consequence of the bioaccumulation of XXXXXX does not arise.

Appendix 8	Format for the Compilation of <i>T</i> Summaries - Annex III	ier II Part 3	Section 6	Ecotoxicological Studies (Annex III Point 10)	i
Company name	Month and year	Active Substance (Name)		page	of

- 173 -

10.2 Effects on aquatic organisms

Aquatic organisms may be exposed to plant protection products as a result of emissions from treated fields. The studies and date provided permit a risk assessment to be generated relevant to exposure to XXXXXX under practical conditions of use of plant protection products containing the compound.

PEC_{sw} in standing water bodies ¹⁵

The initial maximum PEC value (PEC_i) was calculated on the basis of spray drift rates established for different crops by the German BBA/UBA (Ganzelmeier *et a*, 1995), for water depths of 0.3 and 1.0 m in a standing water body.

Relevant information with respect to crops, application rates and intervals is provided in Table 10.1-1. Assuming first order kinetics for decline in concentrations, longer term predicted environmental concentrations (PEC_1) were calculated as the time weighted average concentration for the respective time interval from first application onwards (*cf* Table 10.2-1).

If in such a scenario, the drift assumptions developed by the German BBA/UBA are used (95 percentile of single point values in a water body), the probability of reaching (or exceeding) the predicted concentrations after all applications will drop from 0.05 (5 % or once in 20 years) after 1 application to 0.0025 (0.25 % or once in 400 years) after 2 applications and to 0.000125 (0.0125 %) after 3 applications.

The time weighted average (TWA) was calculated according to the formula

 $PEC_{l} = PEC_{i} \cdot \frac{DT50}{t_{l} \cdot \ln(2)} (1 - e^{(-t_{l} \cdot \ln(2)/DT50)})$

where PEC_l = time weighted average concentration, PEC_i = initial concentration, DT50 = half-life of dissipation and t_l = considered time period.

For these calculations, the half-life measured in the supernatant water of the two water sediment studies reported (mean: 2.1 d = 50.4 h) was used (Brumhard, 1997).

The estimated time weighted average concentration in water was arrived at by extrapolation from the *normalized* area under the curve for the actual estimated concentration values. This concept is depicted in Figures 10.2-1 and 10.2-2, while the values given in Tables 10.2-2 and 10.2-3.

¹⁵ The PEC calculations provided in this Annex III Tier II summary, at point 9.2, are repeated here for the convenience of the reader

Appendix 8	Format for the Compilation Summaries - Annex III	of <i>Tier II</i> Part 3	Section 6	Ecotoxicological Studies (Annex III Point 10)
Company name	Month and year	Active Substance (Name)		page of

Table 10.2-1: Exposure of aquatic organisms – ground application # (standing water = worst case)	Table 10.2-1:	Exposure of aquatic organisms	– ground application #	(standing water = worst case)
--	---------------	-------------------------------	------------------------	-------------------------------

Сгор	Distance (m)	Drift (%)		tion rate as)		of drift Is)	(µg	PECsw as/L) water depth of
			kg/ha	mg/m²	kg/ha	mg/m ²	1 m	30 cm
grapes *	10	1.5	0.500	50.0	0.008	0.750	0.75	2.50
tomatoes	5.	0.6	0.750	75.0	0.005	0.450	0.45	1.50
fruit trees *	20	1.5	0.750	75.0	0.011	1.125	1.13	3.75
berries °	15	0.8	1.000	100.0	0.008	0.800	0.80	2.67

Ganzelmeier et al, 1995

* late growth stages

° more than 50 cm high

PEC_{sw} in slow moving water bodies ¹⁵

The initial concentration calculated for the purposes of risk assessment with respect to stagnant waters was based on measured drift rates (Ganzelmeier *et al*, 1995). The data are generally above the 95-percentile of downwind measured values and therefore represent a worst-case situation, which can only be expected in exceptional cases. For the purposes of calculation it was also assumed that drift reaches standing shallow waters or the benches of larger surface waters without water exchange or circulation.

For the calculation of long-term exposure the time weighted average concentration, taking into account degradation in aqueous systems, is provided. This time weighted average concentration depends not only on the initial concentration but also on the half-life value of the substance in the water column of a water-sediment-system. It must be emphasized that the use of 2 or 3 times the highest concentration (95 percentile) in a spray sequence is an unrealistic worst case (probability about zero). This scenario is exceptionally used pending the availability of more realistic calculation methods which are under development.

In principle the same assumptions are valid for moving waters. Following similar levels of contamination the half-life in moving waters is necessarily lower than in standing waters, as in addition to degradation and adsorption (*e.g.* into the sediment) dilution occurs (inflow). In addition, exposure at the location observed is quickly diminished, since the contaminated water is carried forward (outflow). Therefore both the extent and duration of exposure are reduced, the faster the waters are moving

Consequently exposure in stagnant waters is regarded as the worst case Corresponding exposure calculations for moving waters always provide a more favourable result at equal levels of contamination. If exposure, as calculated for standing waters, does not result in any unacceptable effects. no unacceptable effects can be assumed in the case of moving waters. Therefore the calculation of exposure in moving waters is deemed to be unimportant for the purposes of risk assessment.

Appendix 8	Format for the Compilation of Summaries - Annex III	<i>Tier II</i> Part 3	Section 6	Ecotoxicological Studies (Anr Point 10)	nex III
Company name	Month and year	Active Substance (Name)			page of

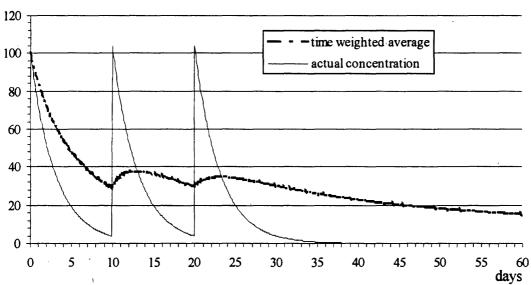
- 175 -

Spray schedule based on 3 applications with an interval of 10 days in between as used in grapes and tomatoes (+ remark on probability, point 10.2):-

(d)	actual concentration (% of initial)	time weighted average (% of initial)
0	100.00	100.00
1	71.89	84.01
2	51.68	72.20
4	26.71	54.75
5	19.20	48.29
7	9.92	38.45
14	27.69	37.37
21	74.63	32.86
28	7.40	31.82
42	0.07	21.74
58	0.00	15.74
96	0.00	9.51
147	0.00	· 6.21

 Table 10.2-2:
 Time course of the PEC of XXXXXX in water (example: half life 2.1 days)





% of initial PEC

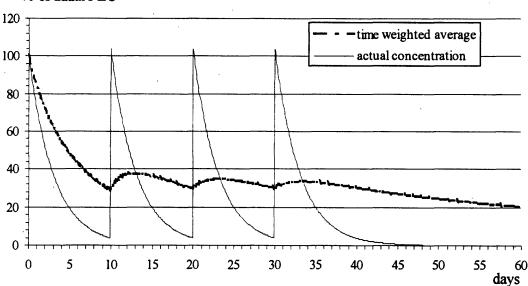
Appendix 8 ,	Format for the Compilation of Summaries - Annex III	Tier II Part 3	Section 6	Ecotoxicological Studies (Annex I Point 10)	II
Company name	Month and year	Active Substance (Name)		. page	of

Spray schedule based on 4 applications with an interval of 10 days in between as used in fruit trees and berries. (see remark on probability, point 10.2):-

(d)	actual concentration (% of initial)	time weighted average (% of initial)
0	100.00	100.00
1	71.89	84.01
2	51.68	72.20
4	26.71	54.75
5	19.20	48.29
. 7	9.92	38.45
14	27.69	37.37
21	74.63	32.86
28	7.40	31.82
42	1.98	28.91
58	0.01	21.04
96	0.00	12.71
147	0.00	8.30

Table 10.2-3: Time course of the PEC of XXXXXX in water (example: half life 2.1 days)

Figure 10.2-2: Time course of the PEC of XXXXXX in water (example: half life 2.1 days)



% of initial PEC

Appendix 8	Format for the Compils Summaries - Annex		Part 3	Section 6	Point 10)	Idies (Annex III	1
Company name	Month and year	Active Subst	ance (Name)			page	of

10.2.1 Acute toxicity to fish, aquatic invertebrates or effects on algal growth

Acute toxicity to fish

Report:Dorgerloh, M.(1996):XXXXX WG 50 - Acute toxicity (96 hours) to rainbow trout
(Oncorhynchus mykiss) in a semi-static test.
Bayer AG, unpublished report No: YYYY

- Guidelines: OECD 203 and EEC C.1 Deviations: none
- GLP: yes (certified laboratory)

Material and methods: XXXXX WG 50, purity: 49 %, Specification: (Batch No.: 0222 based on 04258/0214, Development No.: 170928), rainbow trout (*Oncorhynchus mykiss*/ lot F3/ 96): 10 fish per test concentration (mean body length 4.7 cm, mean body weight 1.2 g) for 96 h under semi-static conditions.

Findings:

Toxicity to fishTest substance50 WGTest objectrainbow troutExposure96h, semi-staticLC₅₀ mg as/L1.30lowest tested conc. with effect (LOEC) mg as/L0.92highest tested conc. without effect (NOEC) mg as/L0.46Threshold effect concentration, TEC (mean LOEC-NOEC) mg as/L0.65

Observations: The results are provided in summary form in the Table. Nominal test substance concentrations ranged from 0.94 to 15.0 mg/L. Analytical data showed mean measured levels from 91-96% of the nominal values, so nominal values were used in reporting results. The 96-hour LC₅₀, NOEC and LOEC values were 2.66, 0.94 and 1.88 mg test substance/L, equivalent to 1.30, 0.46 and 0.92 mg as/L respectively. In comparison to these results the LC₅₀ and NOEC values found in a similar test on rainbow trout but using XXXXXX technical as were 1.24 and 0.94 mg as/L respectively (*cf* Annex II, paragraph 8.2.1).

Conclusion: XXXXXX 50 WG is of moderate toxicity to rainbow trout.

Risk assessment: The PEC_i varies depending on distance from and the depth of the water body. For the use pattern presented in Table 10.1-1 and the distances from water body as well as the resulting drift rates presented in Table 10.2-1, initial concentrations of between 0.45 and 3.75 μ g as/L for 1 m and for 30 cm water depths were calculated (Table 10.2-1). On the basis of the acute LC₅₀ value for fish (1.3 mg as/L) and the PEC_i, acute TERs between 2889 and 347 were derived.

The chronic toxicity of XXXXXX technical, to early life stages of rainbow trout was determined under flowthrough test conditions with a study duration of 96 days (*cf* Annex II, paragraph 8.2.2.2). The lowest NOEC for XXXXXX technical was found to be 101 μ g as/L, on the basis of the most sensitive end point (time to swim-up).

Appendix 8	Format for the Co Summaries - A	ompilation of <i>Tier II</i> Annex III	Part 3	Section 6	6 Ecotoxicological Studies (Annex II Point 10)		I
Company name	Month and year	Active Substa	nce (Name)			page	of

- 178 -

Concentrations in natural water bodies decrease over time (cf Figures 10.2-1 and 10.2-2). Consequently the PEC_{lt} for a specified time period (e.g. duration of the test) will be lower than the PEC_i (cf Tables 10.2-1, 10.2-2 and 10.2-3). The time weighted average concentration for the exposure period of the chronic test was calculated to be 9.51 or 12.71 % of the initial PEC, based on 3 or 4 repeated applications for the different crops. Accordingly, a long term TER (NOEC/PEC_{96d}) for fish of 212 to 2360 can be derived.

Acute toxicity to Daphnia magna

Report:Heimbach, F. (1995): Acute toxicity of XXXXXX WG 50 to waterfleas (Daphnia magna).Bayer AG, unpublished report No: YYYY

Guidelines: OECD 202 and EPA-FIFRA 72-2 Deviations: none

GLP: yes (certified laboratory)

Material and methods: XXXXX WG 50, purity: 49.6 %, Specification (Batch No.: 0222 according to 4258/0214); first instars of *Daphnia magna* (< 24 h old) in a static test system were exposed for 48 h to nominal concentrations ranging from 2.02 to 202 mg formulation./L.

Findings:

Test substance	50 WG
Test object	Daphnia magna
Exposure	48h, static
EC ₅₀ mg as/L	105
lowest tested conc. with effect (LOEC) mg as/L	32
highest tested conc. without toxic effect (NOEC) mg as/L	18
Threshold effect concentration, TEC (mean LOEC-NOEC) mg as/L	24

Observations: The results are provided in summary form in the Table. Analytical data showed measured levels from 103 - 111% of nominal. Nominal values were therefore use in reporting results. The 48-hour EC₅₀ value for *Daphnia magna* exposed to XXXXXX WG 50 was 211 mg/L test substance, equivalent to 105 mg as/L. The NOEC and LOEC values were 36 and 65 mg/L test substance, equivalent to 18 and 32 mg as/L.

In comparison to the EC_{50} and NOEC values found in a similar test on waterfleas using XXXXXX technical as (> 18.8 and 10.1 mg as/L respectively; Annex II, paragraph 8.2.4) there is very close agreement with the values from the 50 WG study.

Conclusion:

XXXXXX WG 50 has a low acute toxicity to Daphnia magna.

Appendix 8 Format for the Comp Summaries - Ann		-	Part 3	Section 6	6 Ecotoxicological Studies (Annex III Point 10)	
Company name	Month and year	Active Substan	ce (Name)			page_of

- 179 -

Risk assessment: The PEC_i varies depending on distance from and the depth of the water body. For the use pattern presented in Table 10.1-1 and the distances from water body as well as the resulting drift rates presented in Table 10.2-1, initial concentrations between 0.45 and 3.75 μ g as/L for 1 m and for 30 cm water depth were calculated (*cf* Table 10.2-1). On the basis of the acute EC₅₀ value for *Daphnia* (105 mg as/L) and the PEC_i, acute TERs between 233333 and 28000 can be derived.

The effect of XXXXXX technical on the reproduction of water fleas was determined in a 21-days laboratory study under semistatic test conditions (*cf* Annex II, paragraph 8.2.5). The highest concentration tested which was without toxic effect (NOEC) was 1.0 mg as/L.

Concentrations in natural water bodies decrease over time (cf Figures 10.21 and 10.2-2). Consequently the PEC_{lt} for a specified time period (e.g. duration of the test) will be lower than the PEC_i (cf Tables 10.2-1, 10.2-2 and 10.2-3). The time weighted average concentration for the exposure period of the chronic test is calculated to be 32.86 % of the initial PEC value. Accordingly, a long term TER (NOEC/PEC_{21d}) for Daphnia of 812 to 6763 can be derived.

Effects on algal growth

Report:	Anderson, J. P. E. (1995):Influence of XXXXXX WG 50 on the growth of the green alga, Selenastrum capricornutum. Bayer AG, unpublished report No: YYYY
Guidelines:	OECD 201, EEC Directive 79/831/E, ISO 8692 Deviations: None

GLP: yes (certified laboratory)

Material and methods: XXXXXX WG 50, purity: 49.6 %, Specification (Batch No.: 0222 after 4258/0214); Selenastrum capricornutum (strain 61.81) under static conditions (shake cultures) were exposed for 72 h to concentrations (nominal) from 1.00 to 56.0 mg/L.

Findings:	
Test Substance	50 WG
Test Object	Selenastrum capricornutum
Exposure	72h, static
ErC ₅₀ (growth rate) mg as/L	5.52
lowest tested conc. with effect (LOErC) mg as/L	0.89
highest tested conc. without toxic effect (NOErC) mg as/L	0.50
Toxic threshold effect concentration (mean LOEC-NOEC) mg as/L	0.66

Observations: The results are provided in summary form in the Table. Analytical data showed that the measured levels about 99 % of nominal, so nominal values were used in reporting results. The 72-hour ErC_{50} was 5.52 mg as/L. The NOEC and LOEC values were 0.5 and 0.89 mg as/L.

Conclusion:

XXXXXX WG 50 is moderately toxicity to Selenastrum.

Appendix 8 Format for the Compilation of 7 Summaries - Annex III		<i>Fier II</i> Part 3	Section 6	Ecotoxicological Studies (Annex III Point 10)	
Company name	Month and year	Active Substance (Name)		page (of

- 180 -

Risk assessment: PEC_i values vary depending on distance from and the depth of the water body. For the use pattern presented in Table 10.1-1 and the distances from water body as well as the resulting drift rates presented in Table 10.2-1, initial concentrations of between 0.45 and 3.75 μ g as/L for 1 m and for 30 cm water depth were calculated (*cf* Table 10.2-1). On the basis of the growth rate EC₅₀ value for algae (5.52 mg as/L) and the PEC_i value, acute TERs between 12267 and 1472 can be derived.

The algae test is a chronic test with a short term exposure period. Thus the TER_{st} is deemed the appropriate figure for the formal hazard assessment. However, in the case of XXXXXX, the consideration the acute situation demonstrated safety factors high enough to exclude potential risks. Therefore it can be concluded that a more detailed risk assessment is not necessary.

APPENDIX 9

FORMAT FOR THE LISTING OF END POINTS TO BE INCLUDED IN THE TIER III OVERALL SUMMARY AND ASSESSMENT ¹⁶

Chapter 1: Identity, Physical and Chemical Properties, Details of Uses, Further Information, and Proposed Classification and Labelling

Active substance (ISO Common Name)

Function (e.g. fungicide)

Rapporteur Member State

Identity (Annex IIA, point 1)

Chemical name (IUPAC)

Chemical name (CA)

CIPAC No

CAS No

EEC No (EINECS or ELINCS)

FAO Specification (including year of publication)


Minimum purity of the active substance as manufactured (g/kg)

Identity of relevant impurities (of toxicological, environmental and/or other significance) in the active substance as manufactured (g/kg)

Molecular formula

Molecular mass

Structural formula



- 181 -

¹⁶ Other end points will be relevant in particular cases - decisions as to the additional end points to be included can only be made on a case by case basis.

Appendix 9	Format For The Listing	Of End Points to t	e Included in the <i>Tier III</i> Overall Summ	ary And Assessment
Company name	Month and year	Active Su	bstance (Name)	page of
Physical-cher	mical properties (Anne	ex IIA, point 2)		
Melting poin	it (state purity)			
Boiling poin	t (state purity)			······
Temperature	of decomposition			
Appearance	(state purity)			
Relative dens	sity (state purity)			
Surface tensi	ion			
Vapour press	sure (in Pa, state temper	rature)		
Henry's law	constant (Pa m ³ mol ⁻¹)			· · · · · · · · · · · · · · · · · · ·
Solubility in water (g/l	water (g/l or mg/l, state	e temperature)	pH:	
			pH :	
			pH:	
Solubility in organic sol	organic solvents (in g/l	or mg/l, state temperature)		
Partition co-e	efficient (log P_{OW}) (state	e pH and temperature)	pH:	· · · · · · · · · · · · · · · · · · ·
			pH:	
			pH:	
Hydrolytic sta	ability (DT ₅₀) (state pH	and temperature)	pH:	
		•	pH:	
			pH:	
Dissociation				
UV/VIS abso	rption (max.) (if absorp state ε a	tion > 290 nm at wavelength)		
Photostability	(DT ₅₀) (aqueous, sunli	ght, state pH)		
Quantum yiel	ld of direct phototransfo water at	prmation in $λ > 290$ nm		
Flammability				
Explosive pro	operties			

- 182 -

Summary of intended uses

npany name	Month and y	ear		 		Ac	tive S	ubsta	nce (N	lame)	 		pag
Remarks:	E)												of ell, ms of use
PHI (days)	Ð		·				, ,						nt - type , Blackw applicatic
reatment	kg as/ha min max												etween the pla F Plants, 1997 son at time of under practice
Application rate per treatment	water L/ha min max												ridual plant, b wth Stages of mation on seas ation possible ce/restrictions
Applicati	kg as/hL min max												ing, row, indiv onograph, Gre elevant, infor ober of applic
	interval between applications (min)												Kind, e.g. overall, broadcast, aerial spraying, row, individual plant, between the plant - type of equipment used must be indicated g/kg or g/l Growth stage at last treatment (BBCH Monograph, Growth Stages of Plants, 1997, Blackwell, ISBN 3-8263-3152-4), including where relevant, information on season at time of application Indicate the minimum and maximum number of application possible under practical conditions of use PHI - minimum pre-harvest interval Remarks may include: Extent of use/economic importance/restrictions
Application	number min max (k)												Kind, e.g. overall, broadcast, aerial s equipment used must be indicated g/kg or g/l Growth stage at last treatment (BBC ISBN 3-8263-3152-4), including wh Indicate the minimum and maximum PHI - minimum pre-harvest interval temarks may include: Extent of use/
Υ	growth stage & season (j)												Kind, e.g. or equipment v g/kg or g/l Growth stag ISBN 3-826 Indicate the PHI - minim Remarks ma
	method kind (f-h)			,									ê es 2eî
llation	Conc. of as (i)			 									(1) Ite) Ite drench
Formulation	Type (d-f)				×								d; where of a structu plication (eds the (GR) ling, dusti
Pests or Group of pests controlled	٤	-											both) should be used ed (e.g. fumigation co ed (c.g. fumigation co (C) or indoor ap scts, foliar fungi, we centrate (EC), granu i No 2, 1989 ime spraying, spread
- 5 C -	ê												 (a) For crops, the EU and Codex classifications (both) should be used; where relevant, the use situation should be described (e.g. fumigation of a structure) (b) Outdoor or field use (F), glasshouse application (G) or indoor application (I) (c) e.g. biting and suckling insects, soil born insects, foliar fungi, weeds (d) e.g. wettable powder (WP), emulsifiable concentrate (EC), granule (GR) (e) GCPF Codes - GIFAP Technical Monograph No 2, 1989 (f) All abbreviations used must be explained (g) Method, e.g. high volume spraying, low volume spraying, spreading, dusting,
Product name													
Member State or Country													 EU and Co. EU and Co. leld use (F), i d suckling in powder (WP GIFAP Tei ons used mu high volume
Crop and/or situation	(a)												For crops, the relevant, the Outdoor or fi 2.g. biting and 3.CPF Codes VII abbreviati

- 183 - -

Format For The Listing Of End Points to be Included in the Tier III Overall Summary And Assessment

Appendix 9

Appendix 9	Format For The Listing Of End Points to be Included in the Tier III Overall Summary And Assessment							
Company name	Month and year	Active Substance (Name)	page of					
Classification	and proposed labelli	ng (Annex IIA, point 10)						
with regard	to physical/chemical da	ta	· · · · · · · · · · · · · · · · · · ·					
with regard	to toxicological data							
with regard	to fate and behaviour d	ata						

with regard to ecotoxicological data

٠.

Chapter 2: **Methods of Analysis**

Analytical methods for the active substance (Annex IIA, point 4.1)

Technical as (principle of method)

Impurities in technical as (principle of method)

Plant protection product (principle of method)

Analytical methods for residues (Annex IIA, point 4.2)

Food/feed of plant origin (principle of method and LOQ for methods for monitoring purposes)

Food/feed of animal origin (principle of method and LOQ for methods for monitoring purposes)

Soil (principle of method and LOQ)

Water (principle of method and LOQ)

Air (principle of method and LOQ)

Body fluids and tissues (principle of method and LOQ)

	 	· · · · · · · · · · · · · · · · · · ·	
		-	
· · · · · · · · · · · · · · · · · · ·	 		

Appendix 9	Format For The Listing Of End Po	- 185 - ints to be Included in the <i>Tier III</i> Overall Sun	nmary And Assessment
Company name	Month and year A	ctive Substance (Name)	page of
Chapter 3:	Impact on Human and Ani	mal Health	
Absorption,	distribution, excretion and me	tabolism in mammals (Annex IIA, po	oint 5.1)
Rate and ext	ent of absorption:		
Distribution:			······································
Potential for	accumulation:		
Rate and exte	ent of excretion:		
Metabolism i	in animals	· · · · · · · · · · · · · · · · · · ·	
Toxicologica	Illy significant compounds (anim plants and environn		
Acute toxici	ty (Annex IIA, point 5.2)		
Rat LD ₅₀ ora			·······
Rat LD ₅₀ der	mal		
Rat LC ₅₀ inh	alation		
Skin irritatio	n		
Eye irritation	I	```````````````````````````````````````	·····
Skin sensitiz	ation (test method used and resu	lt)	· · · · · · · · · · · · · · · · · · ·
Short term t	oxicity (Annex IIA, point 5.3)		·
Target / critic	cal effect		- <u> </u>
Lowest releva	ant oral NOAEL / NOEL	······································	
Lowest releva	ant dermal NOAEL / NOEL		· · · · · · · · · · · · · · · · · · ·
Lowest releva	ant inhalation NOAEL / NOEL		
Constantist			
Genotoxicity	(Annex IIA, point 5.4)		

- 186 -

,

Company name Month and year Active	Substance (Name)		page
Long term toxicity and carcinogenicity (Annex	IIA, point 5.5)		
Target/critical effect	-		
Lowest relevant NOAEL / NOEL			
Carcinogenicity			
Reproductive toxicity (Annex IIA, point 5.6)			
Reproduction target / critical effect			
Lowest relevant reproductive NOAEL / NOEL		····	
Developmental target / critical effect			
Lowest relevant developmental NOAEL / NOEL			
Neurotovicity / Delayed neurotovicity (Annay I	(A maint 6.7)		
Neurotoxicity / Delayed neurotoxicity (Annex I	(A, point 5.7)	·····	
		. ,	
Other terior legical studies (Amery IIA spint 5			
	2)		
Other toxicological studies (Annex IIA, point 5.	8) 		~
Other toxicological studies (Annex IIA, point 5.	8) 		~
	8)		-
Medical data (Annex IIA, point 5.9)	8) 		
	8) 		
Medical data (Annex IIA, point 5.9)			
Medical data (Annex IIA, point 5.9) Summary (Annex IIA, point 5.10)	8) 	Study	Safety facto
Medical data (Annex IIA, point 5.9) Summary (Annex IIA, point 5.10) ADI		Study	Safety facto
Medical data (Annex IIA, point 5.9) Summary (Annex IIA, point 5.10) ADI AOEL		Study	Safety facto
Medical data (Annex IIA, point 5.9) Summary (Annex IIA, point 5.10) ADI AOEL Drinking water limit		Study	Safety facto
Medical data (Annex IIA, point 5.9) Summary (Annex IIA, point 5.10) ADI AOEL		Study	Safety facto
Medical data (Annex IIA, point 5.9) Summary (Annex IIA, point 5.10) ADI AOEL Drinking water limit		Study	Safety facto
Medical data (Annex IIA, point 5.9) Summary (Annex IIA, point 5.10) ADI AOEL Drinking water limit ARfD (acute reference dose)		Study	Safety facto
Medical data (Annex IIA, point 5.9) Summary (Annex IIA, point 5.10) ADI AOEL Drinking water limit ARfD (acute reference dose)		Study	Safety facto
Medical data (Annex IIA, point 5.9) Summary (Annex IIA, point 5.10) ADI AOEL Drinking water limit ARfD (acute reference dose)		Study	Safety fact
Medical data (Annex IIA, point 5.9) Summary (Annex IIA, point 5.10) ADI AOEL Drinking water limit ARfD (acute reference dose) Dermal absorption (Annex IIIA, point 7.3)		Study	Safety fact
Medical data (Annex IIA, point 5.9) Summary (Annex IIA, point 5.10) ADI AOEL Drinking water limit ARfD (acute reference dose) Dermal absorption (Annex IIIA, point 7.3) Acceptable exposure scenarios (including method		Study	Safety factu

Company name	Month and year	Active Substance (Name)		page of
Chapter 4:	Residues		, , ,,,,,,,,,,,,,,,,,,,,,,,,,,,,,,,,,,	
Metabolism	in plants (Annex IIA,	point 6.1 and 6.7, Annex IIIA, point	8.1 and 8.6)	
Plant groups	covered			
Rotational ci	rops	,		
Plant residue	e definition for monitori	ng	······································	
Plant residue	e definition for risk asse	ssment		,,,,,,,,
Conversion f	factor (monitoring to ris	k assessment)		
Metabolism	in livestock (Annex II.	A, point 6.2 and 6.7, Annex IIIA, po	int 8.1 and 8.6)	
Animals cov	ered			
Animal resid	lue definition for monit	oring		<u> </u>
Animal resid	lue definition for risk as	sessment	····	
Conversion f	actor (monitoring to ris	k assessment)		
Metabolism i	in rat and ruminant sim	ilar (yes/no)		
Fat soluble re	esidue: (yes/no)		· · · · · · · · · · · · · · · · · · ·	
Residues in	succeeding crops (Ann	ex IIA, point 6.6, Annex IIIA, point	8.5)	
	• •			
	· · · · · · · · · · · · · · · · · · ·	······		
Stadinity of 1	residues (Annex IIA, po	bint 6 introduction, Annex IIIA, poir	it 8 introduction)	
			, 	
	-	dies (Annex IIA, point 6.4, Annex I		1
Intakes by liv	$estock \ge 0.1 \text{ mg/kg die}$	t/day: Ruminant: yes/no	Poultry: yes/no	Pig: yes/no
Muscle		<u> </u>		
liver			- · · · · · · · · · · · · · · · · · · ·	
Kidney			· · · · · · · · · · · · · · · · · · ·	
fat				
Milk			· · · · · · · · · · · · · · · · · · ·	

- 187 -

mpany name	nth and	year		 A	uve Sul	stance (ivanic;	 	
STMR (b)									
MRL			-						
Recommendation/comments			·						x 0.08, 2 x 0.1, 2 x 0.15, 1 x 0.17 as to the critical GAP
Trials results relevant to the critical GAP (a)			•						(a) Numbers of trials in which particular residue levels were reported e.g. 3 x <0.01, 1 x 0.01, 6 x 0.02, 1 x 0.04, 1 x 0.08, 2 x 0.1, 2 x 0.15, 1 x 0.17 (b) Sumervised Trials Median Residue i e the median residue level estimated on the basis of sumervised trials relating to the critical GAP
Northern or Mediterranean Region									ich particular residue level an Residue <i>i e</i> the median
Crop						,			(a) Numbers of trials in wh

Summary of critical residues data (Annex IIA, point 6.3, Annex IIIA, point 8.2)

Appendix 9

Company name

Month and year

..

Format For The Listing Of End Points to be Included in the Tier III Overall Summary And Assessment

Active Substance (Name)

page of

Appendix 9	Format For The Listing Of End Points to be Included in the Tier III Overall Summary And Assessment					
Company name	Month and year	Active Substance (Name)	page of			
Consumer ris	sk assessment (Annex)	IIA, point 6.9, Annex IIIA, point 8.8)				
ADI		· ·				
TMDI (Euro	pean Diet) (% ADI)	······································				
NEDI (% Al	DI)	· · · · · · · · · · · · · · · · · · ·				
Factors inclu	ided in NEDI					
ARfD	·					
Acute expos	ure (% ARfD)					

Processing factors (Annex IIA, point 6.5, Annex IIIA, point 8.4)

Crop/processed crop	Number of studies	Transfer factor	% Transference *
		· ·	
			1
· · · · · · · · · · · · · · · · · · ·	·		
			5

* Calculated on the basis of distribution in the different portions, parts, or products as determined through balance studies

Proposed MRLs (Annex IIA, point 6.7, Annex IIIA, point 8.6)

· · · · · · · · · · · · · · · · · · ·	
·	

- 189 -

Appendix 9	Format For The Listing Of End Points to be Included in the Tier III Overall Summary And Assessment
------------	--

•.			
Company name	Month and year	Active Substance (Name)	page of

Chapter 5: Fate and Behaviour in the Environment

Route of degradation (aerobic) in soil (Annex IIA, point 7.1.1.1.1)

Mineralization after 100 days

Non-extractable residues after 100 days

Relevant metabolites - name and/or code, % of applied (range and maximum)

Route of degradation in soil - Supplemental studies (Annex IIA, point 7.1.1.1.2)

Anaerobic degradation

Soil photolysis

Rate of degradation in soil (Annex IIA, point 7.1.1.2, Annex IIIA, point 9.1.1)

Method of calculation

Laboratory studies (range or median, with n value, with r^2 value)

DT_{50lab} (10°C, aerobic): DT_{50lab} (20°C, anaerobic):

degradation in the saturated zone:

DT_{50lab} (20°C, aerobic):

DT_{90lab} (20°C, aerobic):

DT_{50f}:

DT_{90f}:

Soil accumulation and plateau concentration

Field studies (state location, range or median with

Soil adsorption/desorption (Annex IIA, point 7.1.2)

K_f/K_{oc}

n value)

Kd

pH dependence (yes / no) (if yes type of dependence)

Mobility in soil (Annex IIA, point 7.1.3, Annex IIIA, point 9.1.2)

Column leaching

Aged residues leaching

Lysimeter/ field leaching studies

<u> </u>			
······································		 	
	ţ		

point 9.1.2)

- 190 -

- 191 -

ppendix 9	Format For The Listing Of End Points to be Included in the <i>Tier III</i> Overall Summary And Assessment
-----------	---

Company name	Month and year	Active Substance (Name)		page of
PEC (soil) (An	nex IIIA, point 9.1.3)			
Method of cal	culation			
Application ra	ite			·····
PEC _(s)	Single	Single	Multiple	Multiple
	application	application	application	application
	Actual	Time weighted	Actual	Time weighted

	Actual	Time weighted average	Actual	Time weighted average
Initial		average	1	avelage
Short term 24h	······································			
2 d				
4d				
Long term 7d				
28d				·
50d		,		
100 d				

Route and rate of degradation in water (Annex IIA, point 7.2.1)

Hydrolysis of active substance and relevant metabolites (DT_{50}) (state pH and temperature)

Photolytic degradation of active substance and relevant metabolites

Readily biodegradable (yes/no)

Degradation in - DT₅₀ water water/sediment - DT₉₀ water

> - DT_{50} whole system - DT_{90} whole system

Mineralization

Non-extractable residues

Distribution in water / sediment systems (active substance) Distribution in water / sediment systems (metabolites)

pH:
pH:
pH:
· · · · · · · · · · · · · · · · · · ·
· · · · · · · · · · · · · · · · · · ·
· ·····

Appendix 9 Format For The Listing Of End Points to be Included in the Tier III Overall Summary And Assessment

•.			
Company name	Month and year	Active Substance (Name)	page of

Г

PEC (surface water) (Annex IIIA, point 9.2.3)

Method of calculation

Application rate

Main routes of entry

1

PEC _(sw)		Single application	Single application	Multiple application	Multiple application
		Actual	Time weighted average	Actual	Time weighted average
Initial					
Short term	24h				
	2d				
	4d				
Long term	7d				
	14d				
	21d				
	28d				
	42d		А	-	

PEC (sediment)

Method of calculation

Application rate

PEC _(sed)	Single application	Single application	Multiple application	Multiple application
*	Actual	Time weighted average	Actual	Time weighted average
Initial				
Short term				
Long term				

PEC (ground water) (Annex IIIA, point 9.2.1)

Method of calculation and type of study (e.g. modelling, monitoring, lysimeter)

Application rate

· ····	

Company name M	onth and year	Active Substance (Name)	page of
PEC _(gw)			
Maximum conc	entration		
Average annual	concentration		
Fate and behavi	our in air (Annex II	A, point 7.2.2, Annex III, point 9.3)	
Direct photolysi	s in air		
Quantum yield	of direct phototrans	formation	
Photochemical of	oxidative degradation	n in air Latitude: Season:	DT ₅₀
Volatilization		from plant surfaces:	
	•	from soil:	· · · · · · · · · · · · · · · · · · ·
PEC (air)			
Method of calcu	lation		
PEC _(a)		· ·	· · · · · · · · · · · · · · · · · · ·
Maximum conc	entration	_	

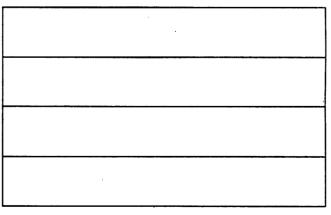
Relevant to the environment

Monitoring data, if available (Annex IIA, point 7.4) Soil (indicate location and type of study)

Surface water (indicate location and type of study)

Ground water (indicate location and type of study)

Air (indicate location and type of study)



Appendix 9	Format For The Listing Of End Points to be Included in the <i>Tier III</i> Overall Summary And Assessment

Company name	Month and year	Active Substance (Name)	page of

Chapter 6: Effects on Non-target Species

Effects on terrestrial vertebrates (Annex IIA, point 8.1, Annex IIIA, points 10.1 and 10.3)

reate tomerty to manification	Acute	toxicity	to	mammals	
-------------------------------	-------	----------	----	---------	--

Acute toxicity to birds

Dietary toxicity to birds

Reproductive toxicity to birds

Toxicity/exposure ratios for terrestrial vertebrates (Annex IIIA, points 10.1 and 10.3)

Application rate (kg as/ha)	Сгор	Category (e.g. insectivorous bird)	Time-scale	TER	Annex VI Trigger
					,
					····*

Toxicity data for aquatic species (most sensitive species of each group) (Annex IIA, point 8.2, Annex IIIA, point 10.2)

Group	Test substance	Time-scale	Endpoint	Toxicity (mg/l)
Laboratory tests		L	l	(IIIg/1)
		T	Γ	
		•		•••••
			***************************************	•••••
			•	
Microcosm or mesocosm te	sts			

Appendix 9 Format For The Listing Of End Points to be Included in the Tier III Overall Summary And Assessment

۰.			
Company name	Month and year	Active Substance (Name)	page of

Toxicity/exposure ratios for the most sensitive aquatic organisms (Annex IIIA, point 10.2)

Application rate (kg as/ha)	Сгор	Organism	Time-scale	Distance (m)	TER	Annex VI Trigger
	,					
						,


Bioconcentration

Bioconcentration factor (BCF)

Annex VI Trigger for the bioconcentration factor

Clearance time (CT_{50})

(ĈT₉₀)



Level of residues (%) in organisms after the 14 day depuration phase

Effects on honeybees (Annex IIA, point 8.3.1, Annex IIIA, point 10.4)

Acute oral toxicity

Acute contact toxicity

Hazard quotients for honey bees (Annex IIIA, point 10.4)

Application rate (kg as/ha)	Сгор	Route	Hazard quotient	Annex VI Trigger					
Laboratory tests									
•									
				'n					
``````````````````````````````````````				•••••••••••••••••••••••••••••••••••••••					
		•••••••••••••••••••••••••••••••••••••••							
		•••••••••••••••••••••••••••••••••••••••							
	<b>.</b>	h		l					

Field or semi-field tests			
		,	
		1	

_____

## Appendix 9 Format For The Listing Of End Points to be Included in the Tier III Overall Summary And Assessment

Company name Month and year Active Substance (Name) page	e (	of	
----------------------------------------------------------	-----	----	--

# Effects on other arthropod species (Annex IIA, point 8.3.2, Annex IIIA, point 10.5)

Species	Stage	Test Substance	Dose (kg as/ha)	Endpoint	Effect	Annex VI Trigger
Laboratory tes						
	[					

Field or semi-field tests			 
	,		
	<b>`</b>		
		· ·	

# Effects on earthworms (Annex IIA, point 8.4, Annex IIIA, point 10.6)

Acute toxicity

۰.

Reproductive toxicity

# Toxicity/exposure ratios for earthworms (Annex IIIA, point 10.6)

Application rate (kg as/ha)	Сгор	Time-scale	TER	Annex VI Trigger
				······

# Effects on soil micro-organisms (Annex IIA, point 8.5, Annex IIIA, point 10.7)

Nitrogen mineralization

.

Carbon mineralization


### - 197 -

## **APPENDIX 10**

## FORMAT FOR THE COMPILATION OF TIER III SUMMARIES AND OVERALL ASSESSMENTS

### 1.1 Identity

All the Annex IIA points (active substance) and IIIA points (XXXX1, XXXX2 and XXXX3 formulations) concerned have been addressed in the relevant *Tier II* Section 1 summaries.

#### 1.2 *Physical and chemical properties*

XXXX is an abc fungicide which can be formulated as an emulsifiable concentrate, suspension concentrate or wettable powder. Data submitted on the active substance show no evidence of adverse physical and chemical properties although the compound is highly photolabile in air and aqueous media. Data submitted on the formulations indicate that they are stable under the accelerated storage conditions used (*i.e.* do not appear to be photolabile as formulated products in commercial packaging) although no data on shelf life are presently available.

### 1.3 **Details of uses and further information**

All the Annex IIA and IIIA points concerned have been addressed in the Tier II Section 1 summaries.

### 1.4 Classification and labelling

### 2 *Methods of analysis*

Adequate methodology exists for the determination of XXXX in the technical substance, plant protection products, plants, soil, water and products of animal origin. Full details are provided in section 2 of the Annex II and Annex III *Tier II* summaries. Some further data on the validation of these methods is required.

### 3 Impact on human and animal health

3.1 Effects having relevance to human and animal health arising from exposure to the active substance or to impurities contained in the active substance or to their transformation products

XXXX and/or its metabolites have been shown to be rapidly and extensively absorbed, metabolised, distributed and eliminated, following oral gavage dosing of rats. Elimination was principally in the faeces as a result of biliary excretion. XXXX was poorly absorbed dermally in monkeys, but was slightly better absorbed from formulations tested in rabbits. There would appear to be a number of metabolic pathways yielding a large number of metabolites (see Figure 1).

Figure 1

### Metabolic pathways for XXXX in animals, plants, soil and water

(pro memoria)

•.			
Сотралу пате	Month and year	Active Substance (Name)	page of

XXXX is of low acute toxicity by the oral and dermal routes. XXXX may also be of low acute toxicity by the inhalation route but the available evidence is not conclusive. The acute oral  $LD_{50}$  value was **** mg/kg bw for rats and > **** mg/kg bw for mice. The acute dermal  $LD_{50}$  value was > **** mg/kg bw for rabbits. No deaths or overt signs of toxicity were noted in rats exposed (nose only) to a solid particulate aerosol of * mg/l (mass median aerodynamic diameter of 12  $\mu$ m).

In according with the EU classification criteria, XXXX is neither a skin nor eye irritant - standard tests with rabbits. It was found not to be a skin sensitizer when tested using the maximisation method of Magnusson and Klingman.

Following repeated dietary exposure of rats for 3 months, there was some evidence of toxicity (slightly reduced body weight gain in males and slightly increased fatty change in some animals) at the highest dose tested, **** ppm. There was also evidence of hepatic enzyme induction at lower dose levels. The overall NOAEL was *** ppm (equivalent to approximately *** mg/kg bw/day).

Histological evidence of toxic effects in the liver and kidney (principally fatty change) was observed, as well as hepatic enzyme induction was observed in mice, following dietary administration of up to **** ppm XXXX for 3 months. On the basis of histological evidence of hepatic toxicity at *** ppm and above, the NOAEL was found to be *** ppm (equivalent to approximately ** mg/kg bw/day).

XXXX was administered orally in gelatine capsules to dogs for up to 12 months. No evidence of systemic toxicity was seen when doses up to ****** mg/kg bw/day were administered for 3 months. Following administration of up to ******* mg/kg bw/day for 12 months the principal adverse finding was mild bile stasis in a small number of dogs at the top dose, an effect which was still present at the end of the 3-month recovery period. There was also evidence of hepatic enzyme induction in animals administered with ******* mg/kg bw/day. The NOAEL in the 12 month dog study was ******* mg/kg bw/day.

Following repeated dermal application of ******** mg/kg bw/day to rabbits for 21 consecutive days, no treatment related adverse systemic effects, or effects at the site of application, were noted.

Long-term toxicity and carcinogenicity studies were conducted in rats and mice. The liver was found to be the principle target organ, with fatty change being the main finding. Rats were the more sensitive species with an overall NOAEL for rats of ** ppm (equivalent to *** mg/kg bw/day), in contrast to the NOAEL for mice of *** ppm (equivalent to approximately ** mg/kg bw/day). On the basis of the carcinogenicity studies reported, there is no evidence that XXXX is tumorigenic in rats or mice.

The genotoxic potential of XXXX was investigated in a comprehensive range of *in vitro* and *in vivo* assays. Although some of the studies were not conducted in accordance with current requirements and standards, on the basis of the overall weight of evidence, it can be concluded that XXXX is not genotoxic.

In single/multi-generation studies, no adverse effects on reproduction were observed in either rats or mice. In the rat studies, the NOAEL was found to be ** ppm (equivalent to approximately * mg/kg bw/day) and in the mice studies the NOAEL was found to be ** ppm (equivalent to approximately * mg/kg bw/day).

The only human toxicology information available is that derived from an evaluation of the medical records of ****** employees involved in the manufacture of XXXX. There was no evidence of adverse health effects as a result of potential exposure to XXXX, apart from three cases of transient rashes from skin contact and one case of transient nausea and vomiting following accidental ingestion. The cases resolved without evidence of residual medical effects.

۰.			
Company name	Month and year	Active Substance (Name)	page of

### 3.2 *ADI*

In order to set an acceptable daily intake (ADI) for XXXX it is relevant to consider that although there is clear evidence of systemic toxicity in animals, as a result of prolonged dietary exposure, with the liver being the target organ, there is no evidence that XXXX is genotoxic or tumorigenic or toxic to reproduction.

No suitable human data are available which would serve as a basis for setting an ADI.

In chronic exposure dietary studies with rats and mice, rats were the more sensitive species. The overall NOAEL for rats in the chronic studies appeared to be ****** ppm, equivalent to ****** mg/kg bw/day - based on increased fatty liver at ****** ppm, the next highest dose level tested.

It is appropriate to apply an uncertainty factor of 100 to the NOAEL of ****** mg/kg bw/day and thus derive an ADI for XXXX of ******* mg/kg bw.

### 3.3 *AOEL*

The plant protection products XXXX1, XXXX2 and XXXX3 are to be applied by mistblower or hydraulic sprayer. Such means of application are likely to lead to exposure of operators by the dermal route predominantly and to a lesser extent by the inhalation route. Exposure by inhalation is not likely to result in significant, secondary oral exposure. The exposure of operators is likely to occur repeatedly, but not persistently, throughout their life-time.

Oral absorption of XXXX was extensive in rats at a relevant dose level (** % absorption within 24 h of a single oral dose of * mg/kg bw/day). Accordingly no adjustment of any AOEL proposed is necessary to take this factor into account.

No suitable human data are available on which to base and AOEL.

A repeated exposure dermal study with rabbits exposed to **** mg/kg bw/day is available. However, the value of using a dermal study to set a systemic AOEL can be questioned. Since there was no clear evidence of a compound related effect following dermal exposure for only 21 days, and adverse effects (including developmental toxicity) have been seen following subacute/ subchronic oral exposure, it is not appropriate to use this dermal study as a basis for setting an AOEL.

The lowest NOAEL determined following subacute/subchronic oral exposure was that observed in a 12-month dog study (*** mg/kg bw/day). Bearing in mind the nature of the adverse effects seen in this study (principally mild bile stasis), it is considered appropriate to apply a 100-fold uncertainty factor to the NOAEL, thereby deriving a short term AOEL for XXXX of ** mg/kg bw/day.

- 200 -

Appendix 10 Format for the Compilation of *Tier III* Summaries and Overall Assessments

۰.			
Company name	Month and year	Active Substance (Name)	page of

### 3.5 Drinking water limit

No suitable human data are available and there are no chronic exposure animal studies in which XXXX has been administered in drinking water. The maximum allowable concentration (MAC) in drinking water therefore should be based on the ADI derived from dietary studies.

In order to calculate the MAC for drinking water it is appropriate to divide the ADI by an additional uncertainty factor of 10 and thus derive a daily intake of **** mg/kg bw. The International Programme on Chemical Safety (WHO, 1994) proposed that for risk assessment purposes, a reference human be considered to weigh 64 kg and to have a daily intake of drinking water of 1.4 litres. Hence, a daily intake of **** mg XXXX/kg bw would be achieved by 64 kg human consuming ** litre drinking water/day containing **** mg XXXX/litre. Thus a MAC for XXXX in drinking water of **  $\mu g/l$  is derived.]

- 3.6 Impact on human or animal health arising from exposure to the active substance or to impurities contained in it
- 3.6.1 Operators, bystanders and workers.
- 3.6.1.1 Exposure as a proportion of the AOEL, UK model.

	Total system	nic exposure	% of AOEL	
Plant Protection Product/ Application method	60 kg pe (mg/kg b			
	no PPE worn	PPE worn ¹	no PPE worn	PPE worn ¹
XXXX1		<u></u>		
Orchard Broadcast Air Assisted Spray	***	***	**	**
Hand Held Sprayer - low level crop	***	***	**	**
Field Crop Sprayer	***	***	**	**
XXXX2				
Orchard Broadcast Air Assisted Sprayer	***	*** 2	**	** 2
Hand Held Sprayer - low level crop	***	*** 2	**	** 2
Field Crop Sprayer	***	**** 2	**	<b>*</b> 2
XXXX3				
Orchard Broadcast Air Assisted Sprayer	***	<b>***</b> ²	***	** 2
Hand Held Sprayer - low level crop	***	***	***	**
Field Crop Sprayer	***	****	***	*

¹ PPE is gloves during mixing/loading only unless where indicated otherwise

² Gloves worn during application as well as mix/loading

- 201 -

Appendix 10 Format for the Compilation of Tier III Summaries and Overall Assessments

۰.			
Company name	Month and year	Active Substance (Name)	page of

3.6.1.2 Exposure as a proportion of the AOEL, German model

	Total system	nic exposure	% of A	OEL
Plant Protection Product/ Application Method	60 kg p	erson		
	no PPE worn	PPE worn ¹	no PPE worn	PPE worn ¹
XXXX1				
Tree Broadcast Air Assisted Sprayer	***	**** 2	**	<b>*</b> ²
Hand Held Sprayer - high level crop	***	****	**	*
Field Crop Sprayer	***	***	**	**
XXXX2				• / 、
Tree Broadcast Air Assisted Sprayer	***	**** 2	**	<b>*</b> 2
Hand Held Sprayer - high level crop	***	****	**	*
Field Crop Sprayer	***	****	**	*
XXXX3	, ·			
Tree Broadcast Air Assisted Sprayer	***	<b>***</b> ²	**	<b>**</b> 2
Hand Held Sprayer - high level crop	***	****	**	*
Field Crop Sprayer	***	****	**	*

¹ PPE is gloves during mixing/loading only unless where indicated otherwise

² "Coverall" and sturdy footwear worn during application

The operator exposure estimates generated using the UK and German models, generally indicate that the short term AOEL (** mg/kg bw/day) will not be exceeded during mixing, loading and application of XXXX1, XXXX2 and XXXX3 even when no PPE is worn. An exception is the exposure estimated in the orchard sprayer use of XXXX1 which, using the UK model, is predicted to exceed the short term AOEL by up to * times. Significant dermal exposure occurs during application in orchards using vehicles without cabs. If the German model is used, the reduction in potential dermal exposure provided by wearing a coverall is sufficient to reduce the estimate of actual dermal exposure (and hence total systemic exposure) to a level below the AOEL. The UK model does not have the facility to take account of the effect of the use of coveralls, but the protection afforded by the use of protective gloves is predicted to be sufficient to reduce exposure to a level below the AOEL. The use of coveralls (the use of which is recommended with the use of gloves) would reduce exposure still further.

The UK model outdoor low level knapsack data set is not appropriate for the estimation of exposure associated with applications to tomato plants, and similar crops, since the higher level of the target is likely to increase the amount of potential exposure, and since there is also a potential for exposure resulting from contact with treated foliage, an aspect that is not addressed by the model. Similarly, estimates made using the German model high level crop hand held sprayer scenario do not provide an estimate of exposure likely in application to tomatoes in protected cropping situations. The high level crop hand held sprayer scenario and the sprayer scenario relates to hand held mist blower equipment. A data base on

•	2	0	2	-	
---	---	---	---	---	--

•			
Company name	Month and year	Active Substance (Name)	page of

exposure levels associated with application to protected crops (glass houses or polythene tunnels) is not available for use with either the UK or German models.

Reports of studies in which operator exposure levels were measured during application to grapes and apples in the USA, and during use on glasshouse grown roses in both the USA and UK, were submitted.

The predicted systemic exposure of operators not wearing PPE applying XXXX1 to grapes was at or below the short term AOEL (** mg/kg bw/day). From studies using XXXX2 systemic exposure of operators applying XXXX2 to grapes, and apples were predicted to be at or below the short term AOEL when no PPE was worn, or to be below ** % of the AOEL when gloves were worn during mixing and loading. These conclusions are based on the assumption that mixing, loading and spraying continues for a full day and the assumption that large areas are covered. The studies reported relating to glasshouse grown roses, showed that the systemic exposure of operators was below the short term AOEL when gloves were used for mixing and loading. Therefore it can be concluded that the risks to operators associated with these uses are at acceptable levels.

The predicted levels of exposure of bystanders present outside the treatment area, as a result of either contact with spray drift during application or contact with airborne XXXX after application, are below the short term AOEL (** mg/kg bw/day), and therefore the potential risk is considered to be at an acceptable level.

Predicted levels of exposure of workers re-entering treated crops, estimated on the basis of the estimates of initial levels of dislodgeable foliar residues (DFR) present, were such that levels of exposure of workers in both tomatoes and ornamental crops are at acceptable levels. The upper limits of the ranges of predicted exposures of workers in grapes and apples were *-* times higher that the short term AOEL (** mg/kg bw/day). However, actual measurements of exposure of workers trimming table grapes and harvesting apples in the USA indicated that exposures will be below the level of the short term AOEL (** mg/kg bw/day) (see point 7.2.3 for further details).

## 3.6.2 Consumers

The estimated consumer intake levels do not exceed the proposed ADI of *** mg/kg bw/day. It can therefore be concluded that acceptable margins of safety exist for consumers. A further assessment of consumer intake levels, using proposed and adopted MRLs will be necessary as additional uses are proposed (TMDI calculations). (see Section 7.1.2 for further details)

#### 4 Residues

### 4.1 Definition of the residue relevant to MRLs

Based on the metabolism data submitted for certain plants and domestic animals (where XXXX was the main component present or was present at levels which are appropriate for monitoring), residues for plants, plant products and products of animal origin should be defined in terms of XXXX alone.

Company name	Month and year	Active Substance (Name)	page of

4.2 *Residues relevant to consumer safety* 

#### 4.2.1 Nature and levels of residues

In both apples and grapes, XXXX was metabolised to give a large number of metabolites which were present at very low levels. It is considered highly likely that these metabolites are photodegradation products as they generally show very similar chromatographic properties to the products of photodegradation of XXXX in aqueous systems. The major metabolic product in apples, grapes and cucumbers was XXXXx.

In goats, a number of metabolites which were not detected in rats were formed. These occurred at very low levels and would be unlikely to be present at levels > *** mg/kg following feeding of apple pomace to domestic animals which had been treated according to current GAP. XXXX was also detected in liver and kidney samples at low levels. In pigs, the major metabolic product was found to be XXXXx. The identity of metabolites formed in chickens was not determined. Current GAP is such that it is not likely that there could be significant intakes of XXXX (*i.e.* >** mg/kg diet) by poultry.

Based on the metabolism data submitted for certain plants and domestic animals (where XXXX was the main component present or was present at levels which are appropriate for monitoring), residues for plants, plant products and products of animal origin should be defined in terms of XXXX alone.

Sufficient residue data were not submitted - further data are required to permit proposals to be made for the establishment of MRLs. The highest residues detected in the residue trials reported was used to calculate theoretical consumer intakes.

Residues present in wine, grapes and cherries were found to be stable for at least ***, *** and *** days, respectively, following storage at -20°C. On the basis of extrapolation to other relevant crops, it can be assumed that residues of XXXX are stable at -20°C in other crops within the group of 'fruiting crops' (metabolism studies).

Data provided with respect to the effects of processing on residues, demonstrated that there will be no adverse effects for consumer safety as a result of concentration processes.

Cattle and pigs were fed for ** days at various rates including a rate equivalent to ** N for cattle (* mg/kg diet) (apple pomace is not fed to other domestic animals). At this dose, residues of XXXX in all tissue except liver were  $\leq$  *** mg/kg. Residues in liver reached a maximum level of *** mg/kg. On the basis of the available residue data, it is apparent that intakes by domestic animals are likely to be low (*ca.* ** mg/kg diet/day) although residue data for all contributors to animal diet are not currently available (peas and pea haulm).

### 4.2.2 Dietary exposure of consumers

Consumer intake levels were estimated using the highest levels recorded in currently available supervised trials conducted in accordance with the critical GAP identified. Using the UK total dietary model and the WHO standard European diet, intakes were calculated to be  $\leq$  ***** mg/kg bw/day (UK diet) and < ***** mg/kg bw/day (WHO standard European diet). Dietary intake levels resulting from any individual crop (based on the UK dietary model) were estimated to be  $\leq$  ***** mg/kg bw/day. Full details of these estimates are provided in Section 4 of the *Tier II* summary of the Annex II dossier provided.

2			
Company name	Month and year	Active Substance (Name)	page of

The estimated intake levels do not exceed the proposed ADI of ******* mg/kg bw/day. It can therefore be concluded that acceptable safety margins exist for consumers. A further assessment using proposed and adopted MRLs is necessary and should be conducted once the additional residue data necessary to support such MRLs are available (TMDI calculations).

On the basis of the available residue data, it is clear that intake by domestic animals will be low (*ca.* *.* mg/kg diet/day).

### 4.3 *Residues relevant to worker safety*

### 4.3.1 Exposure estimates for workers from dislodgeable foliar residues (DFR)

Сгор	<b>DFR</b> mg/cm ²	Transfer factor cm ² /hr	Potential dermal exposure mg/kg bw/day	Systemic exposure mg/kg bw/day	% AOEL (** mg/kg bw/day)
Apple	***** (max) ¹	**** (min)	***	***	** %
		***** max)	**	***	*** %
Grape	***** (max) ¹	***** (min)	***	****	** %
-		****** (max)	**	***	*** %
Tomato	**** ¹	*** (min)	****	*****	** %
		**** (max)	****	****	* %
Ornamentals	**** ²	****	***	****	** %

¹ Based on maximum Day 0 residues from multiple treatments (which are higher than estimates 1 and 2)

² Estimate 4, above (which is higher than estimate 3)

The calculated potential dermal exposures are based on the predicted DFR immediately following application. It can be expected that the level of the potential dermal exposure falls as a result of loss of DFR over time following application, as the residue level declines. However, repeat applications are likely. Therefore the level of DFR may be dependent on the DFR remaining from previous applications. This is taken into account where the maximum Day 0 residues are used as the basis of the estimate of DFR. The estimate for ornamentals is for a single application.

These estimates, which can only be regarded as being approximate indications, suggest that:

- (i) immediately following application predicted systemic exposures for workers in tomatoes and ornamental crops are below the AOEL (** mg/kg bw/day); and
- (ii) exposure for workers in apple and grape crops ranges from less than twice the AOEL for apples and from less than to about 5 times the AOEL for grapes.

4 Proposed EUMRLs and compliance with existing EUMRLs

4.4

- 205 -

Appendix 10 Format for the Compilation of *Tier III* Summaries and Overall Assessments

•			
Company name	Month and year	Active Substance (Name)	page of
Company name	Within and year	Active Substance (Maine)	P-B-

4.6 Basis for differences, if any, in conclusions reached having regard to established or proposed CAC MRLs

#### 5 Fate and behaviour in the environment

#### 5.1 Definition of the residue relevant to the environment

In soil, residues consist primarily of the parent compound. The levels of extractable metabolites and non-extractable residues formed are likely to be low. Due to the slow rates of degradation of XXXX the compound persists in soil ( $DT_{90} > * y$ ). A considerable number of different metabolites are formed, none of which are individually considered to be significant. The residue should be defined in terms of XXXX alone.

### 5.2 Fate and behaviour in soil

XXXX is persistent in soil. In laboratory studies at **-**°C first order  $DT_{50lab}$  values were ***-**** days. Shorter values were obtained in six field dissipation studies conducted in Germany and although some anomalies occurred which reduce the confidence that can be placed on the  $DT_{50}$  field values (**-*** days), it can be concluded that  $DT_{90field}$  is more than one year, thus exceeding the Annex VI trigger. Photolysis was shown to occur at the soil surface but the rate of photolysis was not determined. Since XXXX is to be applied after a crop canopy has formed, photolysis is not considered to be a significant mechanism for subsequent degradation in soil.

Annual applications of XXXX could be as high as * kg as/ha (XXXX2) on turf which would give an initial  $PEC_{soil}$  of *** mg/kg if it is assumed that all of the applied XXXX reached the soil. In horticulture annual applications could be **** g as/ha (XXXX1) in apple orchards but would be rather lower on other crops. If it is assumed that no interception of XXXX by apple trees or by any ground cover occurs (orchards may not have a large amount of grass cover) initial PEC values in soil could be as high as *** mg/kg. Based on these PECs and degradation rates, concentrations in the soil would reach a plateau of ca * mg/kg and ca ** mg/kg for horticultural and turf use respectively after approximately four years. It is submitted that on the basis of these predictions it is apparent that long-term concentrations in soil will be low and accumulation will not occur and that therefor a field accumulation study is not required.

- 206 -

Appendix 10 Format for the Compilation of *Tier III* Summaries and Overall Assessments

••				
Company name	Month and year	Active Substance (Name)	page	of

5.3 Fate and behaviour in water

### 5.3.1 Groundwater

On the basis of sorption (Koc ***-***) and column leaching (no significant radioactivity was leached from columns of fresh or aged residues) studies provided, it is clear that the mobility in soil of XXXX is low under laboratory conditions. In field dissipation studies one depth segment only was analysed and, hence, no conclusions could be drawn concerning vertical movement of XXXX. Despite its long  $DT_{50}$  value, on the basis of computer simulations and expert judgement it is suggested that no movement to groundwater will occur following any of the uses proposed. This conclusion is consistent with the low risk use pattern for XXXX *i.e.* use occurs only in summer to crops with established canopies.

### 5.3.2 Surface water

XXXX does not hydrolyse but is somewhat photolabile (half life ****** day). The significance of aqueous photolysis is generally considered to be low in turbid waters and as XXXX also partitions rapidly into sediment (partition  $DT_{50}$  in water << * day) the likelihood of significant degradation by photolysis is not high. However, whether removal is by photolytic degradation or partitioning to sediment, it is concluded that XXXX will not persist in water. Initial PEC values in surface water were determined on the basis of overspray of a single application and were calculated to be ******  $\mu g/l$  from field crop uses, ******  $\mu g/l$  for orchard uses and ****** mg/l for use on turf. Over ****** days these levels could be expected to decrease to ****** ng/l, ****** ng/l and ****** ng/l respectively. These values are based on direct overspray of the highest application rate proposed and will therefore be reduced for other uses or if a buffer zone is required. The conclusion reached through a simulation study was that run-off water would not contain > ****** % of the applied dose and hence erosion and run-off are not likely to be a major route of contamination of watercourses. Studies have shown that once in sediment, XXXX remains extractable. Little degradation occurring over ****** days.

### 5.4 Fate and behaviour in air

6 Effects on non-target species

## 6.1 *Effects on terrestrial vertebrates*

Exposure of birds and mammals to XXXX is considered to arise mainly from feeding either on grass or fruit treated with XXXX or by feeding on XXXX contaminated insects or earthworms present in XXXX treated crops. XXXX was generally of low toxicity to birds ( $LD_{50} > ****$  mg as/kg bw) and mammals ( $LD_{50} ****$  mg as/kg bw) and consequently the TER values were greater than the 91/414/EEC Annex VI triggers for unacceptable effects. It can therefore be concluded that the use of XXXX presents a low acute risk to wild birds and mammals.

Exposure of reproducing birds to XXXX is considered to only occur as a result of the multiple applications made in orchards throughout the year. Since the NOEC determined in reproductive toxicity testing was *** mg/kg, the reproductive TER value is above the 91/414/EEC trigger (5) for

- 207 -

Appendix 10	Format for the Compilation of <i>Tier III</i> Summaries and Overall Assessments
-------------	---------------------------------------------------------------------------------

	Month and year	Active Substance (Name)		page of
company name	women and year	Active Substance (Raine)		P=60 01
			•	

unacceptable effects. It can therefore be concluded that the risk to reproducing birds from the use of XXXX in orchards is low.

### 6.2 *Effects on aquatic species*

Technical XXXX and preparations containing XXXX were of moderate acute toxicity to aquatic organisms with  $LC/EC_{50}$  values of *** mg as/l, *** mg as/l and *** mg as/l for the most sensitive fish, aquatic invertebrate and algal species tested, respectively. Worst case assessments (overspray) showed that there was an acute risk (TER < ***) to all 3 aquatic groups associated with the use of XXXX, particularly its uses on turf and in orchards. However, on the basis of a spray drift assessment, it was evident that the risk to aquatic life associated with use on turf was acceptable, particularly when a  $DT_{50}$  of approx. * day for XXXX in the aqueous phase of water/sediment systems was taken into account. Although a spray drift assessment indicated that the acute risks to fish and algae associated with the remaining agricultural/horticultural uses were acceptable, an acute risk to aquatic invertebrates was identified for air assisted spray application such as those made in orchards. Consequently, a 15m buffer zone restriction around watercourses is recommended for air assisted spray applications of the formulation to tree/bush crops.

XXXX was of moderate chronic toxicity to fish and aquatic invertebrates with NOECs of **** mg as/l and **** mg as/l respectively. On the basis of worst case overspray assessments, it became apparent that there was a chronic risk (TER <10) to fish and aquatic invertebrates associated with use of XXXX on turf and with the agricultural/horticultural uses of XXXX. The more serious risks were associated with its use on turf and in orchards. An assessment conducted to assess the risks associated with spray drift showed that risk associated with chronic exposure to both fish and aquatic invertebrates resulting from use on turf use was acceptable, particularly when the  $DT_{50}$  of approx. * day for XXXX in the aqueous phase of water/sediment systems was taken into account. XXXX did not present a bioaccumulation risk since the fish maximum BCF was *** and  $DT_{50}$  for XXXX in the aqueous phase of water/sediment systems was approx. * day.

Although XXXX was rapidly removed from the aqueous phase of natural sediment water systems, it was found to partition and persist in the sediment phase of such water sediment systems. An overspray and a spray drift assessment carried out using *Daphnia magna* toxicity data as an indicator of the potential toxicity of XXXX to sediment dwelling invertebrates indicated that there may be a chronic risk to sediment dwelling invertebrates associated with the use of XXXX by air assisted spray application to tree/bush crops such as orchards. Therefore, a study to permit assessment of the chronic toxicity of XXXX has been initiated (to be submitted in June ****). Pending the assessment of that study, a 15m buffer zone restriction around watercourses is proposed for application of XXXX to tree/bush fruit using air assisted spray applications equipment.

### 6.3 *Effects on bees and other arthropod species*

XXXX was of low acute toxicity to honeybees with acute oral and contact  $LD_{50}$  values of > ** and > *** µg as/bee respectively. Although the hazard quotients associated with use on turf (< ***) may have exceeded the Annex VI trigger of 50, the risk to bees was considered to be low, given the timing of applications - mainly in winter/autumn when bees were unlikely to be foraging. The hazard quotients associated with the remaining uses were below 50 indicating a low risk to bees.

Data are not presently available which satisfy the Annex II and III non-target arthropod data requirements. Therefore, non-target arthropod toxicity data will be supplied in line with the current Annex II and III data requirements (to be submitted in June ****).

Appendix 10 Format for the Compilation of *Tier III* Summaries and Overall Assessments

,			
Company name	Month and year	Active Substance (Name)	page of

#### 6.4 Effects on earthworms and other soil macro-organisms

XXXX was of moderate toxicity to earthworms with an acute  $LC_{50}$  value of **-** mg as/kg soil and a reproductive NOEC of **** g as/ha. On the basis of multiple overspray assessments, the acute and sub-lethal risk to earthworms associated with both the worst case turf (maximum application rate) and orchard (maximum multiple applications) uses, was considered to be low. On the basis of the low risk associated with use of XXXX for earthworms and soil micro-organisms (below), the risk to other soil macro-organisms is also considered to be low.

#### 6.5 *Effects on soil micro-organisms*

The data provided showed that XXXX elicited no effect of XXXX on soil respiration and nitrification processes at application rates of up to ****** times the maximum recommended application rate. On the basis of the worst case exposure scenarios for turf and orchard uses (representative of worst case multiple oversprays at maximum application rate) of XXXX as exposure estimates, it is clear the risk to soil micro-organisms associated with use of XXXX is low.

### 6.6 Effects on other non-target organisms (flora and fauna)

No data are available. It is suggested data on the effects of XXXX on other non-target organisms (flora and fauna) are not necessary.

### 6.7 *Effects on biological methods of sewage treatment*

It is not considered likely that the normal use of XXXX will result in contamination of sewage treatment plants. However, data were submitted which indicated that XXXX at concentrations up to **** ppm had no effect on sewage treatment processes. This indicates that the risk to sewage treatment processes from the use of XXXX is considered low.

- 209 -

Appendix 10 Format for the Compilation of *Tier III* Summaries and Overall Assessments

*			
Company name	Month and year	Active Substance (Name)	page of

**Overall** conclusions

An ADI of 0.01 mg/kg bw/day is proposed.

An AOEL of 0.1 mg/kg bw/day, based on short-term exposure, is proposed.

A drinking water limit - maximum allowable concentration (MAC) - 0.05 mg/l is proposed.

It is expected that residues of XXXX, consequent on application consistent with good plant protection practice, will not have harmful effects on human or animal health or on groundwater or any unacceptable influence on the environment. Such residues can be measured by methods using conventional analytical equipment. Some further data are required to confirm this assessment.

The following provisional EU MRLs are proposed:-

cereals	*** mg/kg	solanacea	*** mg/kg
citrus fruit	*** mg/kg	cucurbits (edible peel)	*** mg/kg
bulb vegetables	*** mg/kg	cucurbits (inedible peel)	*** mg/kg
leafy vegetables	*** mg/kg	root and tuber vegetables	*** mg/kg
flowering brassicas	*** mg/kg	potatoes	*** mg/kg
head brassicas	*** mg/kg	pulses	*** mg/kg
leafy brassicas	*** mg/kg	oil seeds	*** mg/kg

The following import tolerances are proposed:-

bananas	*** mg/kg	tea	*** mg/kg
---------	-----------	-----	-----------

It is expected that the use of XXXX, consistent with good plant protection practice, will not have any harmful effects of human or animal health or any unacceptable effects on the environment. However some further data are required to confirm this assessment.

#### **Proposed decision**

It is proposed that XXXX be included in Annex I of Council Directive 91/414/EEC and that the inclusion be conditional on:-

- (i) a minimum purity of 95 %; and
- (ii) the tests and studies listed below being provided by the dates specified.

It is also proposed that the following restriction be associated with the inclusion of XXXX in Annex I of Council Directive 91/414/EEC:-

that authorizations granted for preparations containing XXXX, which permit application by means of air assisted spray application equipment to bush or tree crops, require the maintenance of a 15m buffer zone between water courses, drains and treated areas.

Appendix 10 Format for the Compilation of *Tier III* Summaries and Overall Assessments

Company name	Month and year	Active Substance (Name)	page of

### Further information to be submitted

The following data will be provided within ..... months.

Physical, chemical properties

- (i) UV/VIS spectra of pure XXXX, molecular extinction at relevant wavelengths (IIA 2.5)
- (ii) solubility in organic solvents (IIA 2.7)

### Methods of analysis

- (i) repeatability data for the determination of XXXX in technical material and plant protection products (Annex IIA 4.1.3.4; Annex IIIA 5.1.3.4)
- (ii) confirmation of the identity of XXXX residues in all substrates (specificity) (Annex IIA 4.2.1; Annex IIIA 5.2)
- iii) method for determining the presence of the xxxxx isomer of XXXX in the active substance as manufactured (annex IIA 4.1.2)

Residues data for the crops as indicated below (IIA 6.3)

Сгор	GAP (N/S)	Recommendation
Pears	S	Further data required to support critical GAP (14 day PHI) (x trials)
Peaches	Ν	No GAP
	S	Data from x trials supports GAP. Further data required (x trials)
Cherries	N	Further data required (x trials)
	S	No GAP
Wine grapes	N	Data from x trials support GAP. Further data required (x trials)
	S	Further data required to assess whether S GAP could give rise to higher levels than N GAP. Since GAP for table grapes is identical these data will be submitted to support this use.
Table grapes	N	Further data required. Data from N GAP wine grapes will be used to support this GAP since PHI has little effect on XXXX residues in grapes.
	S	Further data required. Since GAP for wine grapes is identical these data will be submitted to support use.
Strawberries	N	Further data required (x trials)
	S	Further data required (extrapolation between NMS and SMS GAP proposed)
Raspberries	N	Further data required (x trials)
-	S	No GAP
Currants	N	Further data required (x trials)
	S	No GAP

- 211 -

Appendix 10 Format for the Compilation of *Tier III* Summaries and Overall Assessments

••			
Сотралу пате	Month and year	Active Substance (Name)	page of

Effects on non-target species

(i) Study on the toxicity of XXXX to both *Aphidius rhopalosiphi* and *Typhlodromus pyri* using application rates relevant to the maximum approved application rate (IIA 8.3.2)

- (ii) Study on the toxicity of XXXX to both a ground dwelling predator species and a foliage dwelling species at the relevant maximum recommended application rates for both the arable and horticultural uses of XXXX (IIA 8.3.2)
- (iii) Extended laboratory or semi-field/field studies on the effect of multiple applications of XXXX on non-target arthropods in orchards. This study must reflect the proposed conditions of use (*e.g.* max application rate, minimum re-application interval). (IIA 8.3.2)
- (iv) Laboratory study to investigate the risks associated with chronic exposure of sediment dwelling invertebrates (*e.g.* Chironomid sp.) resulting from application of XXXX by means of air assisted spray equipment to tree/bush crops. (IIA 8.2.7)

A listing of the end points relevant to the active substance, presented in the format specified in Appendix 9, should be attached to each *Tier III* Summary and Overall Assessment submitted.

· .

.

1

.

. .

.

· · · · · ·

.

.

ч .

# **APPENDIX 11**

### FORMS FOR USE IN CHECKING DOSSIERS FOR COMPLETENESS

Part 1

**Evaluation Form 1 -**

for use in checking that the required	
supporting documentation has been provide	ed

Active substance:	
Applicant:	
Date:	

Document Official Document provided Description of the document - circumstances in which required use only * Data Gap Y/N[#] Y/N A Statement of the context in which the dossier is submitted - always required В Documentation relating to the joint submission of dossiers -* Claim that all reasonable steps were taken * Documentation to support the claim made - required for existing active substances for which there is more than one notifier. where a joint dossier was not submitted by all notifiers С Existing or proposed labels, and where relevant leaflets for each preparation for which an Annex III dossier is submitted - required where requested Existing or proposed labels relevant to the uses on the basis of which existing MRLs or import tolerances are supported or new MRLs or import tolerances are proposed - required where requested D-1 Details of intended uses (supported by the applicant and for which data are provided or are to be provided) and the conditions of use, on food and feed crops, and on non food and feed crops, in the territory of the EU, presented using the appropriate form - always required **D-2** A list of the authorized uses in the EU, an indication of whether actually used and of the extent of use, presented using the appropriate form - required for existing active substances **D-3** Details of the intented uses (supported by the applicant and for which data are provided or are to be provided) and conditions of use (GAPs) in exporting countries, for which import tolerances are required, presented using the appropriate form - required for food or feed crops which are imported in significant quantities into the territory of the EU

* To be completed by the Competent Authority of the Member State to which application is made Y = yes; N = no

Evaluation Form 1 Supporting Documentation

Active substan	ce: Applicant:	Date:	
Document	Description of the document - circumstances in which required	Document provided	Official use only
		Y/N	Data Gap Y/N
E-l	Listing of EU MRLs, presented using the appropriate form - required for existing active substances		
	Listing of MRLs established by Member States, presented using the appropriate form - required for existing active substances	—	
E-2	Listing of MRLs established in exporting countries, presented using the appropriate form - required where an import tolerance is proposed		
	Listing of MRLs in non-EU OECD countries, presented using the appropriate form - required where an import tolerance is proposed	_	
F	A copy of each notification submitted to the Commission - required for existing active substances		· · · · · ·
G	Whether permitted in food, animal feeding stuffs, medicines or cosmetics in accordance with EU legislation - required for each formulant unless an Annex II dossier is provided for the formulant		
Н	Safety data sheet prepared in accordance with Directive 67/548/EEC - required for each formulant	_	-
I	Other available toxicological and environmental data on the formulant - required if requested	_	
J	Confidential data and information, to include -		
	* A listing of the data and information for which confidentiality is requested, cross referenced to the relevant test and study reports, dossier summaries and supporting documentation - always required		
	<ul> <li>A justification for the claim to confidentiality for each item for which confidentiality is requested - always required</li> </ul>	—	
	<ul> <li>Highlighting of information contained in relevant study reports, dossier summaries and supporting documentation - required where</li> </ul>		
	the information concerned is provided in those documents * File containing confidential data and information - optional		
	requirement		

.

Part 2

**Evaluation Form 2** 

Dossier Summaries and Overall Assessment

Forms for use in checking dossiers for completeness

Appendix 11

<b>D</b>				
Part 2	Evaluation Form 2 -	Active subst	ance:	
	for use in checking that the required Applicant:		,	
	Annex II and Annex III dossier summaries			
	and an overall assessment, have been provided	Date:		
Document	Description of the document - circumstances in which required		Document provided	Official use only * Data Gap
			Y/N [#]	Y/N*
L-II	Annex II, <i>Tier I</i> reports as to the quality of individual test reports - always required	and study		
L (Reference List)	e Listing of test and study reports, test guidelines and publis relevant to the Annex II dossier:-	hed papers		
	- papers and reports submitted listed by Annex point		_	
	- papers and reports submitted listed by alphabetically by			
	<ul> <li>list of papers and reports not submitted, arranged alphab author</li> </ul>			
	- always required			
M-II	Annex II, <i>Tier II</i> dossier summary and overall assessment required	- always		
L-III	Annex III, <i>Tier I</i> reports as to the quality of individual test reports for each Annex III dossier submitted - always require			
	* First preparation		,	
	* Second preparation			
	* Third preparation			
	* Fourth preparation		—	
L (Reference List)	Listing of test and study reports, test guidelines and publish relevant to each Annex III dossier - always required	ned papers		
	* First preparation			
	- papers and reports submitted listed by Annex point			
	- papers and reports submitted listed by alphabetically by a	uthor		
	- list of papers and reports not submitted, arranged alphab author	etically by	—	
	* Second preparation			
	- papers and reports submitted listed by Annex point			
	- papers and reports submitted listed by alphabetically by a			
	- list of papers and reports not submitted, arranged alphab author	etically by		—

To be completed by the Competent Authority of the Member State to which application is made Y = yes; N = no* #

Page 2 of 2

Official use only Data Gap Y/N

Appendix 11	for completeness Part 2 Evaluation For	m 2 aries and Overall	1.
Active substance	e: Applicant:	Date:	
Document	Description of the document - circumstances in which required	Document provided	
		Y/N	
	<ul> <li>* Third preparation</li> <li>papers and reports submitted listed by Annex point</li> <li>papers and reports submitted listed by alphabetically by author</li> <li>list of papers and reports not submitted, arranged alphabetically by author</li> </ul>		
	<ul> <li>* Fourth preparation</li> <li>papers and reports submitted listed by Annex point</li> <li>papers and reports submitted listed by alphabetically by author</li> <li>list of papers and reports not submitted, arranged alphabetically by author</li> </ul>		
M-III	Annex III, <i>Tier II</i> dossier summary and overall assessment - always required		
	<ul> <li>* First preparation</li> <li>* Second preparation</li> <li>* Third preparation</li> <li>* Fourth preparation</li> </ul>		

Ν

An overall summary and assessment of the application - always required

...

Assessment

Part 3

**Evaluation Form 3** 

Annex IIA Test and Study Reports

Forms for use in checking dossiers

for completeness

Appendix 11

Part 3	<b>Evaluation Form 3</b> -		Active enh	stance:		
	for use in checking that all test and study reports required in accordance with Annex			Active substance: Applicant:		
	IIA have been provided		Date:			
Annex IIA point	Information, test or study - circumstances in which required	Information, test or study provided Y/P/N [#]	Justification provided L/N [#]	Undertaking provided Date/N [#]	Official use only * Data Gap Y/N [#]	
1.1	Applicant (name, address, contact, telephone and telefax numbers) - always required					
1.2	Manufacturer(s) (name, address, contact, telephone and telefax numbers) - always required	_		_		
1.3	ISO common name proposed or accepted, and synonyms - always required			_	·	
1.4	Chemical name as in Annex I to Directive 67/548/EEC, if not included in that Annex, in accordance with IUPAC and CA nomenclature - always required	_		_	· · · · · · · · · · · · · · · · · · ·	
1.5	Manufacturer's code number(s), for the active substance and formulations, materials concerned, countries in which used and periods for which used - always required					
1.6	Existing CAS, CIPAC, EINECS and ELINCS numbers - always required	_				
1.7	Molecular formula, molecular mass and structural formula - always required		,			
1.8	Method of manufacture (pathways, by- products and impurities) for each					

* To be completed by the Competent Authority of the Member State to which application is made

plant, whether or not relevant to a

pilot plant - always required

Y = yes; P = in part; N = no; L = location (volume and page) where justification can be found; Date = date report to be submitted

Appendix 11	Forms for use in checking dossiers
	for completeness

Part 3 Evaluation Form 3 Annex IIA Test and Study Reports

### Page 2 of 41

Active Substance:

Applicant:

		4			
Annex IIA point	Information, test or study - circumstances in which required	Information, test or study provided Y/P/N	Justification provided L/N	Undertaking provided Date/N	Official use only Data Gap Y/N

1.9	Minimum content (g/kg) of pure active substance (excluding inactive isomers), whether or not relevant to a pilot plant - always required				
1.10	Inactive isomers ¹⁷ -				
	* IUPAC and CA names			·	
	* ISO common name proposed or				-
	accepted * CAS, CIPAC, EINECS and	—	—		
	ELINCS numbers	_			· · · · ·
	* Molecular and structural formula * Molecular mass		'		· ·
	* Ratio of the content of		—		`_ <del>`_</del>
	isomers/diastereo-isomers			· _	
	* Maximum content in g/kg	_			
	* Whether or not relevant to a pilot plant				· · · · · · · · · · · · · · · · · · ·
	- required for all inactive isomers				х.

¹⁷ To be completed for each individual inactive isomer, impurity and additive

### - 219 -

Page 3 of 41

### Appendix 11 Forms for use in checking dossiers Part 3 for completeness

.

Evaluation Form 3 Annex IIA Test and Study Reports

		Applicant:		ate:	
Annex IIA point	Information, test or study - circumstances in which required	Information, test or study provided Y/P/N	Justification provided L/N	Undertaking provided Date/N	Official use only Data Gap Y/N
	Impurities and additives ¹⁷ -				
	* IUPAC and CA names * ISO common name proposed or	<b>—</b>	_		
	accepted * CAS, CIPAC, EINECS and		—		
	ELINCS numbers				·
	* Molecular and structural formula	_	_		
	* Molecular mass				
Ņ	<ul> <li>* Maximum content in g/kg</li> <li>* Whether or not relevant to a pilot plant</li> </ul>		_	—	
	* In the case of additives, their# function and trade names	—	、		
	* In the case of impurities and by- products of particular environmental	_			
	concern, details of the analytical methods	—	_	_	
	- required for all impurities and by-products of particular toxicological and environmental concern				
	- required for other components present in quantities > 1 g/kg				×
.11	Analytical profile of batches - always required				
				·	
	Results of analyses of batches produced in laboratory or pilot scale production systems and used in toxicological testing - required where available and relevant				
		`			
.1.1	Melting point, freezing point or solidification point of purified active		۱. م		х.
	substance - always required				<u> </u>
.1.2	Boiling Point of purified active substance - required for liquid and low				н - ^н
	melting substances				

,

Appendix 11	Forms for use in checking dossiers for completeness

Part 3 Evaluation Form 3 Annex IIA Test and Study Reports

# Page 4 of 41

#### Active Substance:

. . .

Applicant:

Date:

	· · · · · · · · · · · · · · · · · · ·				
		Information,	Justification	Undertaking	Official
Annex IIA	Information, test or study -	test or study	provided	provided	use only
point	circumstances in which required	provided	-	_	Data Gap
		Y/P/N	L/N	Date/N	Y/N

2.1.3	Temperature at which decomposition
	or sublimation occurs - required where
	melting and/or boiling point cannot be
	determined because of decomposition or
	sublimation

2.2	Relative density of purified active
	substance - required for active substances
	which are liquids or solids

- 2.3.1 Vapour pressure of purified active substance always required
- 2.3.2 Henry's law constant required for solids and liquids
- 2.4.1 . Description of the physical state and colour of both the purified active substance and active substance as manufactured - always required
- 2.4.2 Description of the odour of the purified active substance and active substance as manufactured - always required

		·	
_	_	_	_
_			
-	-		
_		_	· · · ·
	—		

Part 3 Evaluation Form 3 Annex IIA Test and Study Reports

Active Substar	ice:	Applicant: Date:		ate:		
Annex IIA point	Information, test or study - circumstances in which required	Information, test or study provided Y/P/N	Justification provided L/N	Undertaking provided Date/N	Official use only Data Gap Y/N	
					1	
2.5.1	Spectra, a table of signal characteristics and molecular extinction at relevant wavelengths for purified active substance					
	* Ultraviolet/visible (UV/VIS)					
	* Infrared (R)	_				
	* Nuclear magnetic resonance (NMR)					
	* Mass spectra (MS)					
	- always required					
	Wavelengths at which UV/VIS molecular extinction occurs, where appropriate, to include a wavelength at the highest absorption value above 290 nm - always required				· · ·	
	Optical purity - required for active substances which are resolved optical isomers					
2.5.2	Spectra for impurities					
	<ul> <li>* Ultraviolet/visible (UV/VIS)</li> <li>* Infrared (R)</li> <li>* Nuclear magnetic resonance (NMR)</li> <li>* Mass spectra (MS)</li> </ul>	v 				
	- required for impurities of toxicological or environmental concern		_			
2.6	Solubility of purified active substance in water determined in the neutral range - required for compounds which do not form ions	_	;			
	Solubility of purified active substance in water determined in the acidic range (pH 4 to 6) and in the alkaline range (pH 8 to 10) - required for					
	compounds which form ions		_			

.

Appendix 11	Forms for use in checking dossiers for completeness	Part 3		form 3 lest and Study Repo	rts
Active Substa	nce:	Applicant:	D	ate:	
Annex IIA point	Information, test or study - circumstances in which required	Information, test or study provided Y/P/N	Justification provided L/N	Undertaking provided Date/N	Official use only Data Gap Y/N
2.7	Solubility in organic solvents at 15 to 25° C - always required	_		_	
2.8	n-octanol/water partition coefficient - always required	_		_	
	Effect of pH (4 to 10) on the n-octanol/water partition coefficient - required for acids of pKa value < 2, and bases of pKa value > 2	_		_	
2.9.1	Hydrolysis rate of purified active substance at pH values 4, 7 and 9 under sterile conditions, in the absence of light		t		
	Identity of hydrolysis products - always required				× ×
	Rate constant observed - always required		_		· · · · · · · · · · · · · · · · · · ·
	Estimated DT ₅₀ value - always required	_	—		
2.9.2	Direct phototransformation of purified active substance in water using artificial light (simulating sunlight and excluding wavelengths $\lambda < 290$ nm) under sterile conditions, to include			,ř.	
	<ul> <li>* Photochemical halflife</li> <li>* Mass balance to account for 90 % of the applied radioactivity</li> </ul>	_			
	<ul> <li>required for compounds with a molar (decadic) absorption coefficient (ε) &gt; 10 (1 x mol⁻¹ x cm⁻¹)</li> </ul>	<u> </u>	. —		
	Identity of breakdown products - required for compounds which at any time during the study are present in quantities > 10 % of the active substance added	, 			

Page 6 of 41

Part 3 Evaluation Form 3 Annex IIA Test and Study Reports

Active Substance:		Applicant: Date:		ate:		
Annex IIA point	Information, test or study - circumstances in which required	Information, test or study provided Y/P/N	Justification provided L/N	Undertaking provided Date/N	Official use only Data Gar Y/N	
					•	
2.9.3	<ul> <li>* Quantum yield of direct phototransformation</li> <li>* Calculated theoretical lifetime in the top layer of aqueous systems and</li> </ul>	_	<del></del> ,	_		
	the real lifetime of the active substance					
	- required where necessary to investigate direct phototransformation				•	
2.9.4	Dissociation in water of purified active substance	• ·				
	* Dissociation constant(s) (pKa values)					
	<ul> <li>* Identity of dissociated species formed</li> </ul>		_	·		
	<ul> <li>required where dissociation in water occurs.</li> </ul>		_		,	
\	<ul> <li>Dissociation constant(s) (pKa values) of the active principle - required for active substances that are salts</li> </ul>	_				
2.10	Estimated photochemical oxidative degradation - always required			_		
2.11.1	Flammability of the active substance as manufactured - required for compounds which are solids, gases or which evolve highly flammable gases			_		
2.11.2	Auto-flammability of the active substance as manufactured - required for gases, liquids and solids which are not explosive or which do not ignite spontaneously in contact with air at ambient temperature	_				
.12	Flash point of the active substance as manufactured - required for compounds with a melting point below 40° C	_	_			

Page 8 of 41

Appendix 11	Forms for use in checking dossiers for completeness	Part 3	Evaluation F Annex IIA T	ts	
Active Substa	ostance: Applicant: Date:		ate:		
Annex IIA point	Information, test or study - circumstances in which required	Information, test or study provided Y/P/N	Justification provided L/N	Undertaking provided Date/N	Official use only Data Gap Y/N
2.13	Explosive properties of the active substance as manufactured - required for liquids, pastes and solids	_		_	· ,
2.14	Surface tension of the active substance as manufactured - always required	_	_	_	
2.15	Oxidizing properties of the active substance as manufactured - required except where examination of its structural formula establishes beyond reasonable doubt that the active substance is incapable of reacting exothermically with a combustible material	_		_	х К., Х., Х.,
3.1	Function e.g. fungicide - always required			_	
3.2.1	Nature of the effects on harmful organisms <i>e.g.</i> contact action - always required	_		_	
3.2.2	Whether or not translocated in plants and if translocated whether such translocation is apoplastic, symplastic or both - always required				
3.3	Fields of use <i>e.g.</i> forestry - always required				
3.4.1	Details of existing and intended uses (crops, groups of crops, plants or plant products treated or protected) - always required				
3.4.2	Details of harmful organisms against which protection is afforded - required where relevant	_			
3.4.3	Effects achieved <i>e.g.</i> sprout suppression - required where relevant	_		_	

**Applicant:** 

Appendix 11	Forms for use in checking dossiers
	for completeness

**Active Substance:** 

Part 3 Evaluation Form 3 Annex IIA Test and Study Reports

Date:

Information, **Justification** Undertaking Official test or study Annex IIA Information, test or study provided provided use only circumstances in which required point provided Data Gap Y/P/N L/N Date/N Y/N 3.5.1 Statement of the mode of action of the active substance in terms of biochemical and physiological mechanism(s) and biochemical pathway(s) involved - required where and to the extent that it has been elucidated 3.5.2 Details of active metabolites and degradation products, cross referenced to the information provided under points 5.1, 5.8, 5.10, 6.1, 6.3, 6.5, 6.9, 7.1, 7.2 and 9, to include * IUPAC and CA names * ISO common name proposed or accepted * CAS, CIPAC, EINECS and **ELINCS** numbers * Molecular and structural formula * Molecular mass - required where the active substance must be converted to a metabolite or degradation product following application or use of preparations containing it, to exert its intended effect 3.5.3 Information relative to the formation of active metabolites and degradation products, to include * The processes, mechanisms and reactions involved * Kinetic and other data concerning the rate of conversion and if known the rate limiting step * Environmental and other factors effecting the rate and extent of conversion - required where relevant and available

- 226 -

٠

.

Page 10 of 41

Appendix 11	Forms for use in checking dossiers for completeness	Part 3		form 3 est and Study Repo	rts
Active Substa	nce:	Applicant:	D	ate:	
Annex IIA point	Information, test or study - circumstances in which required	Information, test or study provided Y/P/N	Justification provided	Undertaking provided	Official use only Data Gap
		I/P/IN	L/N	Date/N	Y/N
3.6	Information on the possible occurrence of the development of resistance or cross-resistance - required where it is available				
	-				
3.7	A safety data sheet pursuant to Article 27 of Council Directive 67/548/EEC - always required				
				_	
3.8.1	Pyrolytic behaviour of the active substance under controlled conditions at 800° C and the content of polyhalogenated dibenzo-p-		ı		
	dioxins in the products of pyrolysis - required for active substances with a halogen content greater than 60 %				
	Detailed instructions for safe disposal - always required	_		—	· · · · · ·
3.8.2	Methods other than controlled incineration for disposal of the active substance, contaminated packaging and contaminated materials -				
	* Detailed description of such				
	methods * Data to establish their effectiveness and safety	<del></del>		-	· · · · ·
	- required where available				
3.9	Procedures for the decontamination of water in the case of an accident - always required				

Appendix 11

Forms for use in checking dossiers for completeness Part 3 Evaluation Form 3 Annex IIA Test and Study Reports

Active Substa	nce:	Applicant:	Da	ite:		
Annex IIA point	Information, test or study circumstances in which required	Information, test or study provided Y/P/N	Justification provided L/N	Undertaking provided Date/N	Official use only Data Gap Y/N	
4	<ul> <li>* Analytical standards for pure active substance - required where requested</li> <li>* Samples of the active substance as manufactured - required where requested</li> </ul>	_				
	* Analytical standards for relevant metabolites and other components included in the residue definition - required where requested	_		_	-	
	* Samples of reference substances for relevant impurities - if available, required where requested		_			
4.1.1	Description of analytical methods for the analysis of the active substance as manufactured - always required	_	,	_		
	Applicability of existing CIPAC methods - always required	_	·	· · ·		
4.1.2	Description of analytical methods for the determination of impurities (non- active components arising from the manufacturing process or from degradation during storage) which are of toxicological, ecotoxicological or environmental concern or which are present in quantities ≥ 1g/kg in the active substance as manufactured - always required					
	Description of analytical methods for the determination of additives (e.g. stabilizers) in the active substance as					
	manufactured - always required		-	_	—	

Appendix 11	Forms for use in checking dossiers for completeness	Part 3	Evaluation Form 3 Annex IIA Test and Study Reports
Active Substance:		Applicant:	Date:

Annex IIA point	Information, test or study - circumstances in which required	Information, test or study provided	Justification provided	Undertaking provided	Official use only Data Gap
		Y/P/N	L/N	Date/N	Y/N

4.1.3.1	For each method submitted (active substance and impurities) -				
	* Specificity				
	* Extent of interference by other substances present				
	<ul> <li>* Explantation of interferences which contribute more than ± 3 % of the</li> </ul>		_		
	total quantity determined	_			_
	- always required				
4.1.3.2	For each method submitted, linearity over an appropriate range -				
	* Equation of the calibration line			_	
	* Correlation co-efficient		_	_	·
	* Representative labelled				
	documentation e.g. chromatograms			_	· · · · · · · · · · · · · · · · · · ·
	- always required				
4.1.3.3	For each method submitted, accuracy -				
	* Pure active substance - always required * Impurities - required for impurities of			—	
	toxicological, ecotoxicological or environmental concern present in amounts $\geq$				
	lg/kg in the active substance as manufactured		—		

Appendix 11	Forms for use in checking dossiers
	for completeness

Part 3 Evaluation Form 3 Annex IIA Test and Study Reports

Active Substar	ICe:	Applicant:	Date:		·
Annex IIA point	Information, test or study - circumstances in which required	Information, test or study provided Y/P/N	Justification provided L/N	Undertaking provided Date/N	Official use only Data Gap Y/N
		1			•
4.1.3.4	For each method submitted, repeatability (at least 5 determinations) -		Ņ		
	* % relative standard deviation (RSD) - always required				
	* Indication as to whether outliers identified have been discarded - always required		_		
	<ul> <li>reasons for the occurrence of Outliers - must be attempted where outliers are discarded</li> </ul>				· · · · · · · · · · · · · · · · · · ·
.2.1	Description of analytical methods for the determination of residues (all components included in the residue definition proposed (see point 6) to enable compliance with MRLs to be determined or to determine dislogeable residues - always required				
	For each method and representative matrix -				
	* Specificity (using a confirmatory method, if appropriate)				
	* Repeatability		_		
	* Validation - independent laboratory	—			
	* Limit of determination		admanggi sa		
	<ul> <li>Individual and mean recovery, overall standard deviation and relative standard deviation at each fortification level</li> </ul>	_	_		
	- required for each method reported				

	- 230 -					
Appendix 11	Forms for use in checking dossiers for completeness	Part 3	Evaluation F Annex IIA T			
Active Substa	лсе:	Applicant:	Da			
Annex IIA point	Information, test or study - circumstances in which required	Information, test or study provided Y/P/N	Justification provided L/N			
4.2.2	Description of methods for analysis of soil for parent compound and metabolites of toxicological, ecotoxicological or environmental concern - always required For each method -					
	<ul> <li>* Specificity (using a confirmatory method, if appropriate)</li> <li>* Repeatability</li> <li>* Limit of determination</li> <li>* Individual and mean recovery, overall standard deviation and relative standard deviation at each fortification level</li> </ul>					

- required for each method reported

4.2.3 Description of methods for analysis of water (drinking water, ground water and surface water) for parent compound and metabolites of toxicological, ecotoxicological or environmental concern - always required

For each method -

- * Specificity (using a confirmatory method, if appropriate)
- * Repeatability
- * Limit of determination
- * Individual and mean recovery, overall standard deviation and relative standard deviation at each fortification level

- required for each method reported

Page 14 of 41

Official

use only Data Gap

Y/N

Evaluation Form 3 Annex IIA Test and Study Reports

Date:

Undertaking

provided

Date/N

Page 15 of 41

Appendix 11	Forms for use in checking dossiers	Part 3	Evaluation Form 3
	for completeness		Annex IIA Test and Study Reports

Active Substa	nce:	Applicant:	D	ate:	
Annex IIA point	Information, test or study - circumstances in which required	Information, test or study provided Y/P/N	Justification provided L/N	Undertaking provided Date/N	Official use only Data Gap Y/N
					•
4.2.4	Description of methods for analysis of air for active substance and metabolites, formed during or shortly after application, of toxicological CONCETN - required unless operator exposure, worker exposure or bystander exposure are unlikely to occur		<u> </u>		
	· · · · · · · · · · · · · · · · · · ·				
	* Specificity (using a confirmatory method, if appropriate)	_			
	* Repeatability		_		
	* Limit of determination				
	* Individual and mean recovery, overall standard deviation and relative standard deviation at each fortification level		_		
۰,	- required for each method reported				
4.2.5	Analytical methods for parent compound and toxicologically, ecotoxicologically or environmentally significant metabolites in body fluids and tissues - required for active substances classified as <i>Toxic</i> or <i>Very Toxic</i>		- 		
,	For each method -				
	<ul> <li>* Specificity (using a confirmatory method, if necessary)</li> <li>* Repeatability</li> <li>* Limit of determination</li> </ul>		  3	 	
	<ul> <li>Individual and mean recovery, overall standard deviation and relative standard deviation at each fortification level</li> </ul>		-	—.	
	- required for each method reported				

,

Page 16 of 41

Appendix 11	Forms for use in checking dossiers for completeness	Part 3		`orm 3 est and Study Repo	rts
Active Substa	Active Substance:		Date:		
Annex IIA point	Information, test or study - circumstances in which required	Information, test or study provided Y/P/N	Justification provided L/N	Undertaking provided Date/N	Official use only Data Gap Y/N
5.1	Toxicokinetic studies -				
	<ul> <li>* Single dose, oral route, in rats</li> <li>* Second single dose, oral route, in rats</li> <li>* Repeated dose, oral route, in rats</li> </ul>	_	_ _	_	
	- always required	_			
5.2.1	Acute oral toxicity - always required	_	<u> </u>		
5.2.2	Acute percutaneous toxicity - always required		_		
5.2.3	<ul> <li>Acute inhalation toxicity - required where the active substance is</li> <li>a gas or liquified gas,</li> <li>is to be used as a fumigant,</li> <li>is to be included in a smoke generating aerosol or vapour releasing preparation,</li> <li>is to be used with fogging equipment,</li> <li>has a vapour pressure &gt; 1 x 10⁻² Pa and is to be included in preparations to be used in enclosed spaces such as warehouses or glasshouses,</li> <li>is to be included in preparations which are powders containing a significant proportion of particles of diameter &lt; 50 μm (&gt; 1 % on a weight basis), or</li> <li>is to be included in preparations to be applied in a manner which generates a significant proportion of particles or droplets of diameter &lt; 50 μm (&gt; 1 % on a weight basis)</li> </ul>				
5.2.4	Skin irritation - required except where severe skin effects may be produced or effects can be excluded (see EEC Method B4)		_	_	
5.2.5	Eye Irritation - required except where severe effects may be produced (see EEC Method B5)	_	_	_	
		,			

Page 17 of 41

Appendix 11	Forms for use in checking dossiers for completeness	Part 3 Evaluation Form 3 Annex IIA Test and Study Reports			rts
Active Substance:		Applicant:	Date:		· · · · · · · · · · · · · · · · · · ·
Annex IIA point	Information, test or study - circumstances in which required	Information, test or study provided	Justification provided	Undertaking provided	Official use only Data Gap
· · · · · · · · · · · · · · · · · · ·		Y/P/N	L/N	Date/N	Y/N
5.2.6	Skin sensitization - required except where the active substance is a known sensitizer		. —	_	·
5.3.1	Oral 28-day toxicity - where conducted, must be submitted				
5.3.2	Oral 90-day toxicity (rat) - always required		_	<u> </u>	
	Oral 90-day toxicity (dog) - always required	, <u> </u>			, *
	Oral 1 year toxicity (dog) - required where in 90-day studies, the dog is more sensitive than the rat, where such data are likely to be of value in extrapolating results obtained to man			_	
5.3.3	28-day inhalation toxicity (rat) - for volatile substances (vapour pressure > 10 ⁻² Pa), expert judgement required to determine whether testing by the oral or inhalation is required	· <u> </u>		· _	
	90-day inhalation toxicity (rat) - for volatile substances (vapour pressure > 10 ⁻² Pa), expert judgement required to determine whether testing by the oral or inhalation is required	_		_	
	Percutaneous 28-day toxicity (rat) - required where operator exposure by the percutaneous route is significant, except where a 90-day percutaneous study is conducted		_	_	
	Percutaneous 90-day toxicity (rat) - required where operator exposure by the percutaneous route is significant except where the results of percutaneous 28-day toxicity testing indicate low toxicity by the percutaneous route				

		- 235 -			Page 19 of 41
Appendix 11	Forms for use in checking dossiers for completeness	Part 3	orts		
Active Substa	nce:	Applicant:	D	ate:	
Annex IIA point	Information, test or study - circumstances in which required	Information, test or study provided Y/P/N	Justification provided L/N	Undertaking provided Date/N	Official use only Data Gap Y/N
					<u></u>
5.5	Long-term (2 years) oral toxicity in the rat (can be a combined long-term and carcinogenicity study) - required unless it is shown that exposure does not occur, viz toxicokinetic data demonstrates that absorption from the gut, through the skin or via the pulmonary system does not occur		_		
	Carcinogenicity study in the rat (can be a combined long-term and carcinogenicity study) - required unless it is shown that exposure does not occur, <i>viz</i> toxicokinetic data demonstrates that absorption from the gut, through the skin or <i>via</i> the pulmonary system does not occur	_	_	_	
	Carcinogenicity study in the mouse - required unless it is shown that exposure does not occur, <i>viz</i> toxicokinetic data demonstrates that absorption from the gut, through the skin or <i>via</i> the pulmonary system does not occur			_	· · · · · · · · · · · · · · · · · · ·
	Mechanism of action and supporting data - required where a non-genotoxic mechanism for carcinogenicity is suggested				
		<u> </u>			-

.

Page 20 of 41

	for completeness		Annex IIA T	est and Study Repo	rus
Active Substa	1ce:	Applicant:	Date:		
Annex IIA point	Information, test or study - circumstances in which required	Information, test or study provided	Justification provided	Undertaking provided	Official use only Data Ga
		Y/P/N	L/N	Date/N	Y/N
	m a transmission				<b></b>
5.6.1	Two generation reproductive toxicity in the rat - always required				_
	Supplementary studies -				
	* Separate male and female studies		_	_	
	* Three segment designs			—	— [`]
	* Dominant lethal assay for male fertility	—			
	* Cross-matings of treated males with untreated females and vice versa				
	* Effect on spermatogenesis		/	_	
	* Effects on oogenesis				
	* Sperm motility, mobility and morphology	<del></del> .		_	
	* Investigation of hormonal activity	—		—	···
	<ul> <li>required where necessary for a better interpretation of effects on reproduction</li> </ul>				
5.6.2	Teratogenicity test by the oral route in				, ,
	the rat - always required	<del>_</del>			
	Teratogenicity test by the oral route in				
	the rabbit - always required		<del>_</del> ,		·
5.7	Delayed neurotoxicity following acute				ан айсан 1
	<b>EXPOSURE</b> - required for substances of similar or related structures to those capable of inducing delayed neurotoxicity such as organophosphates		<u> </u>	_	
.8.1	Toxicity studies on metabolites - required where as a result of metabolism in plants or as a result of processing, metabolites not formed in animals occur, unless it is shown that a health risk does not arise for consumers or workers	_	_	—	

- 237 -

Page 21 of 41

•

Appendix 11	Forms for use in checking dossiers for completeness	Part 3	-	form 3 est and Study Repo	rts
Active Substance:		Applicant:	Date:		
Annex IIA point	Information, test or study - circumstances in which required	Information, test or study provided Y/P/N	Justification provided L/N	Undertaking provided Date/N	Official use only Data Gap Y/N
5.8.2	Supplementary studies - required in particular cases, depending on the results of the available toxicological and metabolism studies and the most important exposure routes	<b></b> ,		_	
5.9.1	Report on medical surveillance on manufacturing plant personnel - always required			_	
5.9.2	Report on clinical cases and poisoning incidents - always required	_			
5.9.3	Observations on exposure of the general population and epidemiological studies - required where available			<u> </u>	
5.9.4	Clinical signs and symptoms of poisoning and details of clinical tests - always required			_	
5.9.5	First aid measures - always required				
	Therapeutic regimes - always required				·
5.9.6	Expected effects and duration of poisoning as a function of the type, level and duration of exposure or ingestion - always required			· 	
	Expected effects and duration of poisoning as a function of varying time periods between exposure or ingestion and commencement of treatment - always required				
5.10	Summary of mammalian toxicity and overall evaluation - always required	_		_	

Page 22 of 41

Official

use only

Data Gap

Y/N

		- 238 -		
Appendix 11	Forms for use in checking dossiers for completeness	Part 3	Evaluation Fo Annex IIA Te	
Active Substa	nce:	Applicant:	Dat	
Annex IIA point	Information, test or study - circumstances in which required	Information, test or study provided Y/P/N	Justification provided L/N	
6	Stability of residues during storage of samples - required for			
	<ul> <li>compounds known to be volatile or labile</li> <li>samples not frozen within 24 hours of sampling or not analyzed within 30 days of sampling or in the case of radiolabelled material, not analyzed within 6 months of sampling</li> </ul>	_		
	Stability of residues in sample extracts - required where samples are not analyzed within 24 hours of extraction	·		
6.1	Metabolism, distribution and expression of residues in plants, in at least three crops representative of the different categories of crop (root vegetables; leafy crops; fruits; pulses and oilseed; cereals) - required unless residues do not remain on plants or plant products used as food or feed		_	
6.2	Metabolism, distribution and expression of residues in livestock -			
	* Poultry or lactating ruminants (goat or cow) - required where there are significant residues in feed (≥ 0.1 mg/kg of the total diet as received) except in special cases (e.g. accumulation of active substance)		_	
	* Pigs - required where metabolic patterns in ruminants differ significantly from those in the rat			
	. •			

#

uation Form 3 x IIA Test and Study Reports

Undertaking

provided

Date/N

Date:

Page 23 of 41

Appendix 11	Forms for use in checking dossiers for completeness	Part 3	Evaluation Form 3 Annex IIA Test and Study Reports

Active Substance:

#### Applicant:

Date:

Annex IIA point	Information, test or study - circumstances in which required	test or study provided	provided	Undertaking provided	Official use only Data Gap
point		Y/P/N	L/N	Date/N	Y/N

6.3

Residue trials (supervised field trials) for crops or plant products used as food or feed on which use is proposed or where residues from soil can be taken up

- * Pre-harvest use on major crops trials over two seasons are required; if use is proposed in both regions, at least 8 trials representative of the northern European region and a further 8 trials representative of the Mediterranean region, are required, unless it can be justified that there are no residues in the edible part of the plant, or unless extrapolation from adequate data on another crop is possible; the number of trials can be reduced where it can be justified that the residue levels in plants and plant products are lower than the LOQ; where a significant part of the consumable crop is present at time of application, residue disappearance curves for half of the trials are required
- * Pre-harvest use on minor crops trials over two seasons are required; if use is proposed in both regions, at least 4 trials representative of the northern European region and a further 4 trials representative of the Mediterranean region, are required, unless it can be justified that there are no residues in the edible part of the plant, or unless extrapolation from adequate data on another crop is possible; the number of trials can be reduced where it can be justified that the residue levels in plants and plant products are lower than the LOQ; where a significant part of the consumable crop is present at time of application, residue disappearance curves for half of the trials are required

Appendix 11	Forms for use in checking dossiers		
	for completeness		

Part 3

**Evaluation Form 3 Annex IIA Test and Study Reports** 

**Applicant:** Date: **Active Substance:** Justification Undertaking Information. Official Annex IIA test or study provided provided Information, test or study use only circumstances in which required provided point Data Gap Y/P/N L/N Date/N Y/N

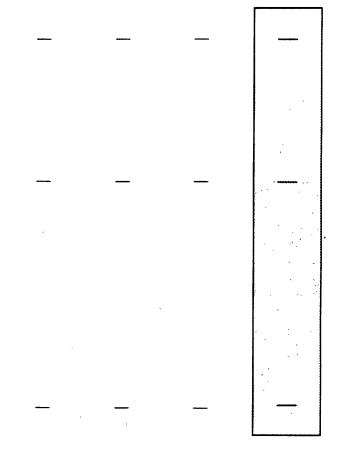
> * Post-harvest uses - at least 4 trials carried out at different locations in one growing season and with different cultivars are required for each application method and store type, unless extrapolation from adequate data on another stored crop is possible

Livestock feeding studies -

6.4

# * Poultry and/or lactating ruminants (goat or cow) - required

- . where significant residues occur in crops or part of the crop fed to animals (≥ 0.1 mg/kg of the total diet as received) except in special cases (e.g. accumulation of active substance), and
- . on the basis of the metabolism studies it is evident that significant residues ( $\geq 0.01$ mg/kg or greater than the LOQ if that is > 0.01 mg/kg) occur in any edible animal tissue, taking into account the residue levels in potential feedingstuffs performed at the 1x dose rate
- * Pigs required where metabolic patterns in ruminants differ significantly from those in the rat, unless the expected intake by pigs is not significant



#### - 241 -

Page 25 of 41

Official

use only

Data Gap

Y/N

Appendix 11	Forms for use in checking dossiers for completeness	Part 3
Active Substa	nce:	Applicant:
Annex IIA point	Information, test or study - circumstances in which required	Information, test or study provided Y/P/N

transfer of residue into the processed products

could occur

6.5.1 Effects of industrial processing and/or household preparation (representative processing situations) on the nature of the residue - required unless . the plant or plant product is mostly eaten raw (except products with inedible portions such as citrus, banana or kiwi fruit), . the total TMDI is less than 10 % of the ADI, . no significant residues (> 0.1 mg/kg) occur in the plant or plant product to be processed, or . no analytically determinable residues occur in the plant or plant product processed - required for determinable residues below 0.1 mg/kg where the active substance has high acute toxicity or a low ADI Distribution of the residue in peel/pulp - may be required for plant products with inedible portions such as citrus, banana or kiwi fruit 6.5.2 Effects of industrial processing and/or household preparation on residue levels * Balance studies on a core set of representative processes - required unless . the plant or plant product is mostly eaten raw (except products with inedible portions such as citrus, banana or kiwi fruit), . the total TMDI is less than 10 % of the ADI, . no significant residues (> 0.1 mg/kg) occur in the plant or plant product to be processed, ог . no analytically determinable residues occur in the plant or plant product processed - required for determinable residues below 0.1 mg/kg where the active substance has high acute toxicity or a low ADI * Follow-up studies to determine concentration or dilution factors required where the processed product is an important part of the diet and if a significant

Part 3 Evaluation Form 3 Annex IIA Test and Study Reports

Date:

Justification

provided

L/N

Undertaking

provided

Date/N

**Applicant:** 

Appendix 11	Forms for use in checking dossiers for completeness

**Active Substance:** 

6.7

Part 3

**Evaluation Form 3 Annex IIA Test and Study Reports** 

Date:

					······································
Annex IIA point	Information, test or study - circumstances in which required	Information, test or study provided	Justification provided	Undertaking provided	Official use only Data Gap
		Y/P/N	L/N	Date/N	Y/N

6.6 Residues in succeeding crops

> * Theoretical consideration of the nature and level of the residueresidue required where data generated in accordance with point 7.1, or generated in accordance with Annex IIIA, point 9.1, show that significant residues (> 10% of the applied active substance as a total of unchanged active substance and its relevant metabolites or degradation product) remain in soil or in plant materials (e.g. straw or organic material) up to sowing or planting time of succeeding crops and which could lead to residues above the LOQ at harvest

* Metabolism and distribution studies on representative crops - required if the likelihood of residues in succeeding crops can not be excluded

* Field trials on representative crops required where necessary

Proposed residue definition - always required

Proposed maximum residue levels (MRLs) and justification of the acceptability of the levels proposed, including details of statistical analyses used - always required

—	_	·	
			· · · ·
_	_	_	
_	<b>—</b>	_	
_			
	.•		

### - 243 -

Page 27 of 41

.

¥

		- 243 -			Page 27 of	
Appendix 11	Forms for use in checking dossiers for completeness	Part 3		form 3 est and Study Repo	rts	
Active Substa	ctive Substance:		Da	Date:		
	Information, test or study -	Information, test or study	Justification provided	Undertaking provided	Official use only	
point	circumstances in which required	provided Y/P/N	L/N	Date/N	Data Gar Y/N	
5.8	Proposed pre-harvest intervals, re-				<u>г</u>	
	entry intervals or withholding periods to minimize residues in crops, plants, plant products, treated					
	areas or spaces and a justification for each proposal				¢	
	<ul> <li>* Pre-harvest interval (in days) for each relevant crop</li> <li>* Bo ontry period (in days) for</li> </ul>	_		_		
	<ul> <li>* Re-entry period (in days) for livestock, to areas to be grazed</li> <li>* Re-entry period (in hours or days) for man to crops, buildings or</li> </ul>	_	_			
	spaces treated * Withholding period (in days) for	_	_	_	-	
	animal feedingstuffs * Waiting period (in days) between last application and sowing or	_	—	—		
	<ul> <li>planting the crop to be protected</li> <li>* Waiting period (in days) between application and handling treated</li> </ul>		,	—		
	<ul> <li>products</li> <li>* Waiting period (in days) between last application and sowing or</li> </ul>		—	—		
	planting succeeding crops	_				
	<ul> <li>required where risks to man or livestock may arise</li> </ul>					
.9	Estimation of the potential and actual exposure through diet and other means -					
	* TMDI calculations - always required * NEDI calculations - required unless the		v	— ,		
	TMDI calculations demonstrate that the ADI will not be exceeded	_				
.10	Summary and evaluation of residue behaviour - always required	_		_		

Appendix 11	Forms for use in checking dossiers for completeness	Part 3		orm 3 est and Study Repo	rts
Active Substance:		Applicant:	Date:		
Annex IIA point	Information, test or study - circumstances in which required	Information, test or study provided Y/P/N	Justification provided L/N	Undertaking provided Date/N	Official use only Data Gap Y/N
7.1.1.1.1	Aerobic degradation in (one) soil - required except where the manner of use of preparations containing the active substance precludes soil contamination	_		_	
7.1.1.1.2	Supplementary soil degradation studies -				
	* Anaerobic degradation - required if exposure to anaerobic conditions is likely following use of preparations containing the active substance				,
	* Soil photolysis - required where deposition of the active substance at the soil surface is likely			—	· · · · ·
7.1.1.2.1	Rate of degradation in soil - laboratory studies				
	* Aerobic degradation of the active substance at 20 °C in 3 soils (additional to the soil used in the study at 7.1.1.1.1) - required except where the manner of use of preparations containing the active substance precludes soil contamination		·		
· · ·	* Aerobic degradation of the active substance at 10 °C in 1 of the soils used to investigate degradation at 20 °C - required to investigate the Influence of temperature on degradation, except where the manner of use of preparations containing the active substance precludes soil contamination (until a validated Community validation model becomes available)				

Page 28 of 41

ĺ

~

Page 29 of 41

₩

ļ

Forms for use in checking dossiers for completeness	Part 3		orm 3 est and Study Repo	rts
Active Substance:		oplicant: Date:		
Information, test or study - circumstances in which required	Information, test or study provided Y/P/N	Justification provided L/N	Undertaking provided Date/N	Official use only Data Gap Y/N
<ul> <li>* Aerobic degradation of relevant metabolites, degradation and reaction products in 3 soils (additional to the soil used in the study at 7.1.1.1.1) - required for compounds which at any time during the studies account for more than 10 % of the active substance added except where their DT₅₀ values were determined from the results of studies with the active substance</li> </ul>	. —	<b>—</b> .		
* Anaerobic degradation in the soil used in the study reported under point 7.1.1.1.2 - required if exposure to anaerobic conditions is likely following use of preparations containing the active substance	_	×.		
* Anaerobic degradation of relevant metabolites, degradation and reaction products in the soil used in the study reported under point 7.1.1.1.2 - required for compounds which at any time during the studies account for more than 10 % of the active substance added except where their DT ₅₀ values were				
Rate of degradation in soil - field studies				· · ·
Soil dissipation testing in a range of representative soils - normally 4 soils	_	_	_	
<ul> <li>required where DT_{50Lab} determined at 20° C and a soil moisture content equivalent to a pF value of 2 - 2.5 &gt; 60 days</li> <li>where use is envisaged in cold climates, required where DT_{50Lab} &gt; determined at 10° C and a soil moisture content equivalent</li> </ul>				
	<ul> <li>Information, test or study - circumstances in which required</li> <li>* Aerobic degradation of relevant metabolites, degradation and reaction products in 3 soils (additional to the soil used in the study at 7.1.1.1.1) - required for compounds which at any time during the studies account for more than 10 % of the active substance added except where their DT₃₀ values were determined from the results of studies with the active substance</li> <li>* Anaerobic degradation in the soil used in the study reported under point 7.1.1.1.2 - required if exposure to anaerobic conditions is likely following use of preparations containing the active substance</li> <li>* Anaerobic degradation of relevant metabolites, degradation and reaction products in the soil used in the study reported under point 7.1.1.1.2 - required for compounds which at any time during the studies account for more than 10 % of the active substance added except where their DT₃₀ values were determined from the results of studies with the active substance</li> <li>Rate of degradation in soil - field studies</li> <li>Soil dissipation testing in a range of representative soils - normally 4 soils</li> <li>- required where DT_{30Lab} determined at 20° C and a soil moisture content equivalent to a pF value of 2 - 2.5 &gt; 60 days</li> </ul>	Information, test or study -       Information, test or study -         eircumstances in which required       Information, test or study provided Y/P/N         * Aerobic degradation of relevant metabolites, degradation and reaction products in 3 soils (additional to the soil used in the study at 7.1.1.1.) - required for compounds which at any time during the studies account for more than 10 % of the active substance added except where their DT ₅₀ values were determined from the results of studies with the active substance         * Anaerobic degradation in the soil used in the study reported under point 7.1.1.2 - required if exposure to anaerobic conditions is likely following use of preparations containing the active substance         * Anaerobic degradation of relevant metabolites, degradation and reaction products in the soil used in the study reported under point 7.1.1.2 - required for compounds which at any time during the studies account for more than 10 % of the active substance         * Anaerobic degradation of relevant metabolites, degradation and reaction products in the soil used in the study reported under point 7.1.1.1.2 - required for compounds which at any time during the studies account for more than 10 % of the active substance added except where their DT ₅₀ values were determined from the results of studies with the active substance         Rate of degradation in soil - field studies         Soil dissipation testing in a range of representative soils - normally 4 soils         - required where DT ₅₀₁₄ determined at 20° C and a soil moisture content equivalent to a pF value of 2 - 2.5 > 60 days	Information, test or study - circumstances in which required       Information, test or study provided       Justification provided         * Aerobic degradation of relevant metabolites, degradation and reaction products in 3 soils (additional to the soil used in the study at 7.1.1.1.1) - required for compounds which at any time during the studies account for more than 10 % of the active substance added except where their DT ₃₀ values were determined from the results of studies with the active substance       —         * Anaerobic degradation in the soil used in the study reported under point 7.1.1.2 - required if exposure to anaerobic conditions is likely following use of preparations containing the active substance       —       —         * Anaerobic degradation of relevant metabolites, degradation and reaction products in the soil used in the study reported under point 7.1.1.2 - required if exposure to anaerobic conditions is likely following use of preparations containing the active substance       —       —         * Anaerobic degradation of relevant metabolites, degradation and reaction products in the soil used in the study reported under point 7.1.1.1.2 - required for compounds which at any time during the studies account for more than 10 % of the active substance added except where their DT ₃₀ values were determined from the results of studies with the active substance       —       —         Rate of degradation in soil - field studies       Soil dissipation testing in a range of representative soils - normally 4 soils       —       —         -       requir	Information, test or study -       Information, test or study -       Justification       Undertaking provided         * Aerobic degradation of relevant metabolites, degradation and reaction products in 3 soils (additional to the soil used in the study at 7.1.1.1.) - required for compounds which at any time during the studies account for more than 10 % of the active substance added except where their DTs, values were determined from the results of studies with the active substance       — — — — — — — — — — — — — — — — — — —

Appendix 11	Forms for use in checking dossiers
	for completeness

Part 3 **Evaluation Form 3** 

**Annex IIA Test and Study Reports** 

Active Substa	nce:	Applicant:	D	ate:	
Annex IIA point	Information, test or study - circumstances in which required	Information, test or study provided Y/P/N	Justification provided L/N	Undertaking provided Date/N	Official use only Data Gap Y/N

Soil residue testing - required where DT_{50Lab} is greater than one third of the period between application and harvest and where absorption by the succeeding crop is possible, unless -

. soil residues at sowing or planting of a succeeding crop can be reliably estimated from the data on soil dissipation, or . it can be shown that the residues concerned will not be phytotoxic to or leave

unacceptable residues in rotational crops

Soil accumulation testing on 2 relevant SOILS - required where on the basis of soil dissipation studies, DT₉₀₁ > 1 year and repeated application in the same or succeeding years is intended, unless reliable information is provided using a model calculation or another appropriate assessment

Adsorption and desorption of the active substance in four soils required except where the manner of use of preparations containing the active substance precludes soil contamination

> Adsorption and desorption of all relevant metabolites, degradation and reaction products in 3 soils required for compounds which at any time during the soil degradation studies account for more than 10 % of the active substance added

7.1.2



- 247 -

.

Page 31 of 41

j.

e: nformation, test or study - circumstances in which required Column leaching studies with the active substance using 4 soils - required where in the adsorption and desorption studies reliable adsorption coefficient values were not obtained Column leaching studies with relevant	Applicant: Information, test or study provided Y/P/N	Da Justification provided L/N	ate: Undertaking provided Date/N	Official use only Data Gap Y/N
circumstances in which required Column leaching studies with the active substance using 4 soils - required where in the adsorption and desorption studies reliable adsorption coefficient values were not obtained Column leaching studies with relevant	test or study provided	provided	provided	use only Data Gap
active substance using 4 soils - required where in the adsorption and desorption studies reliable adsorption coefficient values were not obtained Column leaching studies with relevant			_	
-			_	<u> </u>
metabolites, degradation and reaction products using 4 soils - required where testing is possible for compounds which at any time during the soil degradation or soil dissipation studies account for more than 10 % of the active substance added, where in the adsorption and desorption studies reliable adsorption coefficient values were not obtained			·	
ged residue column leaching - required except where - . the manner of use of preparations containing the active substance precludes soil contamination, or . separate studies for the metabolites, degradation or reaction products were performed in accordance with points 7.1.2 or 7.1.3.1		_		
ysimeter studies - expert judgement required to decide if lysimeter or field leaching studies are required		_	_	
eld leaching studies - expert judgement required to decide if field leaching or lysimeter studies are required	_	`		
yrli ier	required where testing is possible for compounds which at any time during the soil degradation or soil dissipation studies account for more than 10 % of the active substance added, where in the adsorption and desorption studies reliable adsorption coefficient values were not obtained ged residue column leaching - required except where - the manner of use of preparations containing the active substance precludes soil contamination, or separate studies for the metabolites, degradation or reaction products were performed in accordance with points 7.1.2 or 7.1.3.1 simeter studies - expert judgement equired to decide if lysimeter or field eaching studies are required eld leaching studies - expert judgement equired to decide if field leaching or	required where testing is possible for compounds which at any time during the soil degradation or soil dissipation studies account for more than 10 % of the active substance added, where in the adsorption and desorption studies reliable adsorption coefficient values were not obtained	required where testing is possible for compounds which at any time during the soil degradation or soil dissipation studies account for more than 10 % of the active substance added, where in the adsorption and desorption studies reliable adsorption coefficient values were not obtained	required where testing is possible for compounds which at any time during the soil degradation or soil dissipation studies account for more than 10 % of the active substance added, where in the adsorption and desorption studies reliable adsorption coefficient values were not obtained

~

R

Page 32 of 41

		- 248 -			Page 32 of 4	
Appendix 11	Forms for use in checking dossiers for completeness	Part 3	Evaluation F Annex IIA Te	orm 3 est and Study Repo	rts	
Active Substance:		Applicant:	Da	nte:		
Annex IIA point	Information, test or study - circumstances in which required	Information, test or study provided	Justification provided	Undertaking provided	Official use only Data Gap	
	<u> </u>	Y/P/N	L/N	Date/N	Y/N	
7.2.1.1	Hydrolysis rate of relevant metabolites, degradation and reaction products at pH values 4, 7 and 9 under sterile conditions, in the absence of light		·			
	* Identity of hydrolysis products	_	_	_		
	<ul> <li>* Rate constant observed</li> <li>* Estimated DT₅₀ value</li> </ul>		_			
	<ul> <li>required for compounds which at any time account for more than 10 % of the active substance, unless sufficient information on their degradation is available from testing on the active substance (point 2.9.1)</li> </ul>					
7.2.1.2	Direct phototransformation of relevant metabolites, degradation and reaction products in water using artificial light (simulating sunlight and excluding wavelengths $\lambda < 290$ nm) under sterile conditions, to include					
	* Photochemical halflife			_	·	
·	* Mass balance to account for 90 % of the applied radioactivity - unless sufficient information on their degradation is available from testing on the active substance (point 2.9.2 and 2.9.3			_		
	- required for compounds which at any time account for more than 10 % of the active substance, and have a molar (decadic) absorption coefficient ( $\varepsilon$ ) > 10 (1 x mol ⁻¹ x cm ⁻¹ ),					
	<ul> <li>Identity of breakdown products - required for compounds which at any time during the study are present in quantities &gt; 10 % of the substance added</li> </ul>	_	_	_		

- 249 -

Page 33 of 41

**a**...

Appendix 11	Forms for use in checking dossiers for completeness				rts
ctive Substance:		Applicant:	. D:	ate:	
Annex IIA point	Information, test or study - circumstances in which required	Information, test or study provided	Justification provided	Undertaking provided	Official use only Data Gap
	·	Y/P/N	L/N	Date/N	Y/N
	<ul> <li>* Quantum yield of direct phototransformation</li> <li>* Calculated theoretical lifetime in the top layer of aqueous systems and</li> </ul>	_	_	_	
	the real lifetime of the substance added				
	- required where necessary to investigate direct phototransformation				
7.2.1.3.1	Ready biodegradability of the active substance - required where conducted pursuant to the provisions of Directive 67/548/EEC			_	
7.2.1.3.2	Water/sediment study - required unless it is justified that contamination of surface water will not occur		_	_	
7.2.1.4	Degradation in the saturated zone of active substance, metabolites, degradation and reaction products - expert judgement required to determine when necessary	_	_	. <u> </u>	
7.2.2	Rate and route of degradation in air (as far as not covered by point 2.10) - no requirements currently specified			,	
7.3	Definition of the residue - always required				
.4	Monitoring data concerning fate and behaviour of the active substance and of relevant metabolites,				×
	degradation and reaction products - available data must be reported	_			
			•		L

Appendix 11	Forms for use in checking dossiers for completeness	Part 3	Evaluation F Annex IIA T	orm 3 est and Study Repor	rts
Active Substance:		Substance: Date: Date:		nte:	
Annex IIA point	Information, test or study - circumstances in which required	Information, test or study provided Y/P/N	Justification provided L/N	Undertaking provided Date/N	Official use only Data Gar Y/N
8.1.1	Acute oral toxicity to a quail species (Japanese or Bobwhite), or to mallard duck - required unless use is intended solely in enclosed spaces				
8.1.2	Avian dietary toxicity (5-day) test in a quail species or in mallard duck - required unless use is intended solely in enclosed spaces or testing in accordance with point 8.1.3 is reported	_		_	
	Avian dietary toxicity (5-day) test in a second unrelated species - required where the acute oral NOEL is $\leq 500 \text{ mg/kg}$ body weight or the 5-day NOEC $< 500 \text{ mg/kg}$ food	_		_	
8.1.3	Subchronic and reproductive toxicity to birds - required unless it is justified that continued or repeated exposure of adults or of nest sites during the breeding season is unlikely to occur		_	_	
8.2.1	Acute toxicity of the active substance to fish -	·			
	* Rainbow trout (Oncorhynchus mykiss)	_	_	_	
	<ul> <li>* Warm water fish species</li> <li>always required</li> </ul>		_		-
	Acute toxicity of metabolites, degradation or reaction products to the more sensitive of the fish species used to test the acute toxicity of the active substance - required where such compounds constitute a relevant risk to fish and their effects are not covered by the tests using the active substance				
	Analytical data on concentrations in the test media - required for all tests reported			·	

Page 34 of 41

- 251 -

Page 35 of 41

Forms for use in checking dossiers       Part 3       Evaluation Form 3         for completeness       Annex IIA Test and Study Report				rts
tive Substance: Date: Date:				
Information, test or study - circumstances in which required	Information, test or study provided Y/P/N	Justification provided L/N	Undertaking provided Date/N	Official use only Data Gap Y/N
Chronic toxicity (28 day exposure) to juvenile fish - growth and behaviour - expert judgement necessary to decide if testing is required				
Analytical data on concentrations in the test media - required for all tests reported			_	
Fish early life stage toxicity test - expert judgement necessary to decide if testing is required	·	—	: . 	
Analytical data on concentrations in the test media - required for all tests reported	_	_	_	
Fish life cycle test - expert judgement necessary to decide if testing is required		_		
Analytical data on concentrations in the test media - required for all tests reported				· · · · · · · · · · · · · · · · · · ·
Bioconcentration potential of the active substance in fish - required where the n-octanol/water partition coefficient log $P_{ow} \ge 3$ , unless it is justified that prolonged or repeated exposure is unlikely to occur	· ·	_		
Bioconcentration potential of metabolites, degradation and reaction products - required where the n-octanol/water partition coefficient log Pow ≥ 3, unless it is justified that prolonged				
	Information, test or study -         circumstances in which required         Chronic toxicity (28 day exposure) to         juvenile fish - growth and behaviour         - expert judgement necessary to decide if         testing is required         Analytical data on concentrations in         the test media - required for all tests         reported         Fish early life stage toxicity test -         expert judgement necessary to decide if         testing is required         Analytical data on concentrations in         the test media - required for all tests         reported         Fish early life stage toxicity test -         expert judgement necessary to decide if         testing is required         Analytical data on concentrations in         the test media - required for all tests         reported         Fish life cycle test - expert judgement         necessary to decide if testing is required         Analytical data on concentrations in         the test media - required for all tests         reported         Bioconcentration potential of the         active substance in fish - required         where the n-octanol/water partition         coefficient log Pow ≥ 3, unless it is         justified that prolonged or r	Information, test or study - circumstances in which required       Information, test or study provided Y/P/N         Chronic toxicity (28 day exposure) to juvenile fish - growth and behaviour - expert judgement necessary to decide if testing is required	Information, test or study - circumstances in which required       Information, test or study provided       Justification provided         Chronic toxicity (28 day exposure) to juvenile fish - growth and behaviour - expert judgement necessary to decide if testing is required	Information, test or study - circumstances in which required       Information, test or study provided       Justification provided       Undertaking provided         Chronic toxicity (28 day exposure) to juvenile fish - growth and behaviour - expert judgement necessary to decide if testing is required

**Applicant:** 

Appendix 11	Forms for use in checking dossiers
	for completeness

**Active Substance:** 

Part 3

**Evaluation Form 3 Annex IIA Test and Study Reports** 

Date:

<b></b>					
Annex IIA point	Information, test or study - circumstances in which required	Information, test or study provided	Justification provided	Undertaking provided	Official use only Data Gap
		Y/P/N	L/N	Date/N	Y/N

8.2.4 Acute toxicity to aquatic invertebrates -Acute toxicity (24 and 48 hour) for Daphnia preferably (Daphnia magna) - always required Acute toxicity (24 and 48 hour) for at least one representative species from each of the following groups -* Aquatic insects * Aquatic crustaceans (species unrelated to Daphnia) * Aquatic gastropod molluscs - required where preparations containing the active substance are to be used directly on surface water Analytical data on concentrations in the test media - required for all tests reported

- 253 -

Page 37 of 41

Appendix 11	Forms for use in checking dossiers for completeness	Part 3		°orm 3 est and Study Repo	rts
Active Substa	tive Substance:		Date:		<u>.</u>
Annex IIA point	Information, test or study - circumstances in which required	Information, test or study provided Y/P/N	Justification provided L/N	Undertaking provided Date/N	Official use only Data Gap Y/N
8.2.5	Chronic toxicity to aquatic invertebrates -				
	Chronic toxicity in Daphnia magna (21-day) - required unless it is justified that continued or repeated exposure is unlikely to occur	_	_ ·	_	
,	Chronic toxicity for at least one representative species from each of the following groups -				
	<ul><li>* Aquatic insects</li><li>* Aquatic gastropod molluscs</li></ul>			_	
	- required unless it is justified that continued or repeated exposure is unlikely to occur				
۰ ۰	Analytical data on concentrations in the test media - required for all tests reported		_	 ,	· · · · · · · · · · · · · · · · · · ·
8.2.6	Effects on algal growth and growth rate - always required			_	••••••
	Effects on algal growth and growth rate in a second species - required for herbicides				
	Analytical data on concentrations in the test media - required for all tests reported	. <u> </u>	- —	_	

Page 38 of 41

Appendix 11	Forms for use in checking dossiers for completeness	Part 3	Evaluation F Annex IIA To	orm 3 est and Study Repo	rts
Active Substa	nce:	Applicant: Date:			
Annex IIA point	Information, test or study - circumstances in which required	Information, test or study provided Y/P/N	Justification provided L/N	Undertaking provided Date/N	Official use only Data Gap Y/N
8.2.7	Effects on sediment dwelling organisms				
	<ul><li>* Acute test</li><li>* Chronic test</li></ul>				
	<ul> <li>required where the active substance is likely to partition to and persist in aquatic sediments</li> <li>expert judgement necessary to determine whether acute or chronic testing is required</li> </ul>				
·	Analytical data on concentrations in the test media - required for all tests reported	_	_	_	. —
8.2.8	Effects on aquatic plants - required for herbicides		_		
	Analytical data on concentrations in the test media - required for all tests reported	_	_	- <u></u> -	
8.3.1.1	Acute toxicity to bees -				<i></i>
	<ul><li>* Acute oral toxicity</li><li>* Acute contact toxicity</li></ul>	·		·	
	- required except where preparations containing the active substance are for exclusive use in situations where bees are not exposed				
	<ul> <li>food storage in enclosed spaces</li> <li>non-systemic seed dressings</li> <li>non-systemic preparations for application to soil</li> </ul>				
	<ul> <li>non-systemic dipping treatments for transplanted crops and bulbs</li> <li>wound sealing and healing treatments</li> <li>rodenticidal baits</li> <li>use in glasshouses without pollinators</li> </ul>				
8.3.1.2	Bee brood feeding test - required for active substances which may act as an insect growth regulator, unless it can be justified that exposure is unlikely	<i>,</i>			

•

- 255 -

Page 39 of 41

٣

Appendix 11	Forms for use in checking dossiers for completeness	Part 3		form 3 est and Study Repo	rts
Active Substa	nce:	Applicant:	D	ate:	
Annex IIA point	Information, test or study - circumstances in which required	Information, test or study provided	Justification provided	Undertaking provided	Official use only Data Gap
		Y/P/N	L/N	Date/N	Y/N
8.3.2	Effects on non-target terrestrial arthropods using artificial substrates				. :
	* Parasitoid (e.g. Aphidius rhopalosiphi)			_	
	* Predatory mites (e.g. Typhlodromus pyri)			_	·
	* Ground dwelling predatory species (selected to be relevant to the	_	_		
	<ul> <li>intended uses of preparations)</li> <li>* Foliage dwelling predatory species (selected to be relevant to the</li> </ul>	—	—		
	intended uses of preparations)	_		_	
	<ul> <li>required unless adverse effects can be clearly predicted from other studies, except where preparations containing the active substance are for exclusive use in situations where exposure does not occur</li> </ul>			·	
	food storage in enclosed spaces wound sealing and healing treatments rodenticidal baits				
	Effects on non-target terrestrial arthropods in extended laboratory/semi field tests				
	* Parasitoid (e.g. Aphidius rhopalosiphi)				
	* Predatory mites (e.g. Typhlodromus pyri)	_	_		
	* Ground dwelling predatory species (selected to be relevant to the				
	<ul> <li>intended uses of preparations)</li> <li>* Foliage dwelling predatory species (selected to be relevant to the</li> </ul>				
•	intended uses of preparations)	<del></del> ,	—	_	
	<ul> <li>required for species relevant to proposed uses of preparations, where effects are observed in testing with artificial substrates, or where adverse effects were predicted from other studies and testing using artificial substrates was not carried out</li> </ul>				

,

~

.

Page 40 of 41

Appendix 11	Forms for use in checking dossiers for completeness	Part 3	Evaluation F Annex IIA To	orm 5 est and Study Repo	rts
Active Substar	nce:	Applicant:	Date:		
Annex IIA point	Information, test or study - circumstances in which required	Information, test or study provided	Justification provided	Undertaking provided	Official use only
		Y/P/N	L/N	Date/N	Data Gap Y/N
8.4.1	Acute toxicity to earthworms - required where preparations containing the active substance are to be applied to soil or can contaminate soil under practical conditions of use		_	_	_
8.4.2	Sublethal effects on earthworms - expert judgement is necessary to determine if testing is required	—	—	_	
8.5	Impact on soil microbial activity				
	<ul> <li>* Nitrogen transformation</li> <li>* Carbon mineralization</li> </ul>		_	_	
	<ul> <li>required where preparations containing the active substance are to be applied to soil or can contaminate soil under practical conditions of use</li> </ul>				
	Rates of recovery following treatment - required for soil sterilants				
3.6	Summary of all available data from preliminary tests used to assess biological activity and dose range finding, which may provide information on other non-target	_			
	species (flora and fauna) - required where available		_	_	
	A critical assessment as to the relevance of the preliminary test data to potential impact on non- target species - required where preliminary test data is available				
.7	Effects on biological methods for sewage treatment - required where	_	_		
	adverse effects on sewage treatment plants can occur	_		_	

- 257 -

Page 41 of 41

Appendix 11	ppendix 11 Forms for use in checking dossiers for completeness						
Active Substa	nce:	Applicant:	D	ate:			
Annex IIA point	Information, test or study - circumstances in which required	Information, test or study provided Y/P/N	Justification provided L/N	Undertaking provided Date/N	Official use only Data Gap Y/N		
· · · · · · · · · · · · · · · · · · ·		,					
9	Summary and evaluation of points 7 and 8 - always required	. —					
10	Justified proposals for the classification and labelling of the active substance according to Directive 67/548/EEC						
	* Hazard symbol(s)						
	* Indications of danger			_			
	* Risk phrases	·					
	* Safety phrases			<u> </u>			
	- always required						

. . .

,

Appendix 11	Forms for use in checking dossiers for completeness	Part 4		form 4 Fest and Study Rep	orts
Part 4	Evaluation Form 4 - for use in checking that all test a reports required in accordance IIIA have been provided	-	Preparation Active sub Applicant: Date:	stance(s):	
Annex IIIA point	Information, test or study - circumstances in which required	Information, test or study provided Y/P/N [#]	Justification provided L/N [#]	Undertaking provided Date/N [#]	Official use only * Data Gap Y/N [#]
1.1	Applicant (name, address, contact, telephone and telefax numbers) - always required			_	
1.2	Manufacturer(s) of the preparation (name, address, contact, telephone and telefax numbers - always required				
	Manufacturer of the active substance(s) (name, address, contact, telephone and telefax numbers - always required			_	-
	Statement of purity and detailed information on impurities - required where the active substance in the preparation is from a manufacturer other the manufacturer for which the Annex II dossier was submitted	` —		_	
1.3	Trade name or proposed trade name and manufacturers code number(s), for the preparation and similar preparations (differences to be specified) - always required				
				_	

* #

To be completed by the Competent Authority of the Member State to which application is made Y = yes; P = in part; N = no; L = location (volume and page) where justification can be found; Date = date report to be submitted

Part 4

**Appendix 11** Forms for use in checking dossiers **Evaluation Form 4 Annex IIIA Test and Study Reports** for completeness Date: **Preparation:** Active Substance(s): **Applicant:** Justification Undertaking Information, Official Annex IIIA Information, test or study provided provided test or study use only circumstances in which required point provided Data Gap Y/P/N L/N Date/N Y/N 1.4.1 Content expressed: - for solids, aerosols, volatile liquids (maximum boiling point 50° C) or viscous liquids (lower limit 1 Pa at 20° C) as a percentage by weight; - for other liquids as a percentage by weight and in grams per litre at 20° C; - for gasses as a percentage by volume * Technical active substance * Pure active substance * Formulants - always required 1.4.2 ISO common name proposed or accepted for active the substances, and synonyms - always required Existing CIPAC, EINECS and ELINCS numbers for the active substance(s) - always required Salt, ester, anion or cation present for each active substance - required where relevant

Page 2 of 50

- 261 -

Page 3 of 50

Appendix 11	Forms for use in checking dossiers for completeness	Part 4	Evaluation Form 4 Annex IIIA Test and Study Reports		
Preparation:	Active Substance(s):		Applicant:		Date:
Annex IIIA point	Information, test or study - circumstances in which required	Information, test or study provided	Justification provided	Undertaking provided	Official use only Data Gap
		Y/P/N	L/N	Date/N	Y/N
1.4.3	For each formulant, or component in formulants				
	* Chemical name as in Annex I to Directive 67/548/EEC, if not			_	
	included in that Annex, in accordance with IUPAC and CA nomenclature	_		·	
	<ul> <li>* Structure or structural formula</li> <li>* Existing CAS, CIPAC, EINECS and ELINCS numbers</li> <li>* Trade name</li> </ul>	-		_	
	- always required	_		_	
	* Specification of the formulant - required where the information provided does not fully identify a formulant				· · · · · · · · · · · · · · · · · · ·
1.4.4	Function of each formulant - always required			<u> </u>	
1.5	Type of preparation and code - always required				
1.6	Function (herbicide, insecticide etc) - always required			_	
2.1	Description of the physical state of the preparation and its colour and odour - always required	_		_	
2.2.1	Explosive properties of the preparation - required except where available thermodynamic information establishes beyond reasonable doubt that the preparation is incapable of exothermic reaction		_	<u> </u>	

.

Forms for use in checking dossiers

for completeness

Appendix 11

.

Part 4 Evaluation Form 4

Annex IIIA Test and Study Reports

Preparation:	Active Substance(s):		Applicant:		Date:
Annex IIIA point	Information, test or study - circumstances in which required	Information, test or study provided Y/P/N	Justification provided L/N	Undertaking provided Date/N	Official use only Data Gap Y/N
	,				
2.2.2	Oxidizing properties of the preparation - required except where it can be shown without reasonable doubt on the basis of thermodynamic information, that the preparation is incapable of reacting exothermically with combustible materials	_	_	_	
2.3	The flash point of the preparation - required for liquids that contain flammable solvents				
	The flammability of the preparation - required for solid preparations and gases		_		
	The auto-flammability of the preparation - required for preparations which are gases, liquids and solids and which are not explosive			_	
2.4.1	Acidity or alkalinity and pH value - required for preparations which are acidic (pH < 4) or alkaline $(pH > 10)$		·	_	
2.4.2	pH of a 1 % aqueous dilution, emulsion or dispersion, as appropriate - required for preparations applied as an aqueous dilution		·		
2.5.1	Kinematic viscosity of the preparation - required for preparations for ultra low volume (ULV) use		<u> </u>	. —	
2.5.2	Viscosity of the preparation and details of the test conditions - required for non newtonian liquids	·	_	_	
2.5.3	Surface tension of the preparation - required for liquids			_	
.6.1	Relative density of the preparation - required for liquids	`		-	

Page 4 of 50

.....

#### - 263 -

Page 5 of 50

Forms for use in checking dossiers for completeness	Part 4		ports	
Active Substance(s):		Applicant:	·	Date:
Information, test or study - circumstances in which required	Information, test or study provided Y/P/N	Justification provided L/N	Undertaking provided Date/N	Official use only Data Gap Y/N
L	1			
Bulk or tap density of the preparation - required for powders and granules	_		_	·
Stability after storage for 14 days at 54° C - always required	·			
Stability after storage for other periods and/or temperatures (e.g. eight weeks at 40° C or 12 weeks at 35° C) - required if the preparation is heat sensitive	_	<b>–</b> .	_	
Minimum content after heat stability testing - required where the active substance content decreased by more than 5 % in heat stability testing			_	
Effect of low temperature on stability - required for liquid preparations	_		_	
Shelf life following storage at ambient temperature - always required	_			
Shelf life in months - required where storage life is less than 2 years	_			
Wettability - required for solid preparations which are diluted with water for use		_	. —	
Persistent foaming - required for preparations which are diluted with water for use			_	
	for completeness         Active Substance(s):         Active Substance(s):         Information, test or study - circumstances in which required         Bulk or tap density of the preparation - required for powders and granules         Stability after storage for 14 days at 54° C - always required         Stability after storage for other periods and/or temperatures (e.g. eight weeks at 40° C or 12 weeks at 35° C) - required if the preparation is heat sensitive         Minimum content after heat stability testing - required where the active substance content decreased by more than 5 % in heat stability testing         Effect of low temperature on stability - required for liquid preparations         Shelf life following storage at ambient temperature - always required         Shelf life in months - required where storage life is less than 2 years         Wettability - required for solid preparations which are diluted with water for use	for completeness         Active Substance(s):         Information, test or study - circumstances in which required       Information, test or study provided Y/P/N         Bulk or tap density of the preparation - required for powders and granules	for completeness       Annex IIIA 1         Active Substance(s):       Applicant:         Information, test or study - circumstances in which required       Information, test or study provided       Justification provided         Bulk or tap density of the preparation - required for powders and granules	Annex IIIA Test and Study Reg         Active Substance(s):       Applicant:         Information, test or study - circumstances in which required       Information, test or study provided       Justification       Undertaking provided         Bulk or tap density of the preparation - required for powders and granules

.

Forms for use in checking dossiers for completeness	Part 4	Evaluation F Annex IIIA 7	ports	
Active Substance(s):		Applicant:		Date:
Information, test or study - circumstances in which required	Information, test or study provided	Justification provided	Undertaking provided	Official use only Data Ga
	Y/P/N	L/N	Date/N	Y/N
Suspensibility - required for water dispersible products (e.g. wettable powders, water dispersible granules, suspension concentrates)		_	_	
Spontaneity of dispersion - required for water dispersible products (e.g. suspension concentrates)		<del>_</del> .	_	
Dilution stability - required for water soluble products		_	_	
Dry sieve test - required for dustable powders	·	_	_	
Wet sieve test - required for water dispersible products		<u> </u>	_	
Size distribution of particles - required for powders	_	_	_	
Nominal size range of granules - required for granules for direct application and water dispersible granules				
Dust content - required for granular preparations		<u>.</u> .	_	
Particle size of dust - required for granular preparations where relevant to operator exposure (point 7.2.1)			_	
Friability and attrition characteristics of granules	_	_		
<ul> <li>required when internationally agreed methods are available</li> </ul>				j.
	for completeness         Active Substance(s):         Active Substance(s):         Information, test or study -         circumstances in which required         Suspensibility - required for water         dispersible products (e.g. wettable powders, water dispersible granules, suspension concentrates)         Spontaneity of dispersion - required for water dispersible products (e.g. suspension concentrates)         Dilution stability - required for water soluble products         Dilution stability - required for water soluble products         Dispect test - required for dustable powders         Wet sieve test - required for water dispersible products       Size distribution of particles - required for powders         Nominal size range of granules - required for granules for direct application and water dispersible granules       Dust content - required for granular preparations         Particle size of dust - required for granular preparations       Particle size of dust - required for granular preparations where relevant to operator exposure (point 7.2.1)         Friability and attrition characteristics of granules       - required when internationally agreed	for completeness         Active Substance(s):         Information, test or study - circumstances in which required       Information, test or study provided Y/P/N         Suspensibility - required for water dispersible products (e.g. wetable powders, water dispersible granules, suspension concentrates)       —         Spontaneity of dispersion - required for water dispersible products (e.g. suspension concentrates)       —         Dilution stability - required for water soluble products       —         Dry sieve test - required for dustable powders       —         Size distribution of particles - required for powders       —         Nominal size range of granules required for granules for direct application and water dispersible granules       —         Dust content - required for granular preparations       —         Particle size of dust - required for granular preparations where relevant to operator exposure (point 7.2.1)       —         Friability and attrition characteristics of granules       —         - required when internationally agreed       —	for completeness       Annex IIIA 1         Active Substance(s):       Applicant:         Information, test or study - circumstances in which required       Information, test or study provided       Justification provided         Suspensibility - required for water dispersible products (e.g. wettable powders, water dispersible granules, suspension concentrates)	for completeness       Annex IIIA Test and Study Rep         Active Substance(o):       Applicant:         Information, test or study - circumstances in which required       Information, test or study provided       Undertaking provided         Suspensibility - required for water       test or study is or or study provided       Undertaking provided       Date/N         Suspensibility - required for water       -       -       -         Spontaneity of dispersion - required for water soluble products (e.g. suspension concentrates)       -       -       -         Dilution stability - required for water dispersible products       -       -       -       -         Dilution stability - required for water dispersible products       -       -       -       -       -         Dilution stability - required for water dispersible products       -       -       -       -       -       -       -       -       -       -       -       -       -       -       -       -       -       -       -       -       -       -       -       -       -       -       -       -       -       -       -       -       -       -       -       -       -       -       -       -       -       -       -       -       -

Appendix 11	Forms for use in checking dossiers for completeness	Part 4		form 4 Fest and Study Rep	orts
Preparation :	Active Substance:	Applicant:		Date:	
Annex IIIA point	Information, test or study - circumstances in which required	Information, test or study provided Y/P/N	Justification provided L/N	Undertaking provided Date/N	Official use only Data Gap Y/N
	······································				
2.8.7.1	Emulsifiability - required for preparations which form emulsions			_	
	Emulsion stability - required for preparations which form emulsions			_	
	Re-emulsifiability - required for preparations which form emulsions	_	_	<del></del>	
2.8.7.2	Stability of dilute emulsions - required for preparations which form emulsions	_	_	_	
	Stability of emulsions - required for preparations which are emulsions				- -
2.8.8.1	Flowability - required for granular preparations		_		۸ :
2.8.8.2	Pourability (including rinsed residue) - required for preparations which are suspensions (e.g. suspension concentrates, suspo-emulsions)	_	_	_	
2.8.8.3	Dustability following accelerated storage - required for dustable powders	—,			
2.9.1	Physical compatibility of tank mixes - required for mixtures to be mentioned on product labels	_	_	. —	
2.9.2	Chemical compatibility of tank mixes - required for mixtures to be mentioned on product labels, except where examination of				
	the individual properties of the preparations establishes beyond reasonable doubt that there is no possibility of reaction taking place	<del>_</del>			
.10	Distribution - required for preparations for seed treatment	_		_	
	Adhesion - required for preparations for seed treatment			_	

Page 8 of 50

Appendix 11	Forms for use in checking dossiers for completeness				oorts
Preparation:	Active Substance(s):		Applicant:		Date:
Annex IIIA point	Information, test or study - circumstances in which required	Information, test or study provided	Justification provided	Undertaking provided	Official use only Data Gap
		Y/P/N	L/N	Date/N	Y/N
2.11	Summary and evaluation of points 2.1 to 2.10 - always required				
3.1	Fields of use e.g. forestry - always	—			
5.1	required	_			
3.2	Nature of the effects on harmful organisms <i>e.g.</i> contact action - always required				
3.3	Details of existing and intended uses (crops, groups of crops, plants or plant products treated or protected) - always required			_ ,	
	Details of harmful organisms against which protection is afforded - required where relevant	_		_	
	Effects achieved <i>e.g.</i> sprout suppression - required where relevant	, 		_	
3.4	Rate of application per unit (ha, m ² , m ³ , tonne) treated, in terms of g or kg of preparation and active				
	substance - required for each use and method of application	·			
3.5	Concentration of active substance in material used (e.g. diluted spray, baits, treated seed) in g/l, g/kg, mg/kg or g/tonne - always required				
3.6	Description of the method of application, type of equipment used and type and volume of diluent	_			
	per unit of area or volume - always required			·	

- 267 -

Page 9 of 50

٠

Appendix_11	Forms for use in checking dossiers for completeness	Part 4		orm 4 Fest and Study Rep	orts
Preparation:	Active Substance(s):		Applicant:		Date:
Annex IIIA point	Information, test or study - circumstances in which required	Information, test or study provided Y/P/N	Justification provided L/N	Undertaking provided Date/N	Official use only Data Gap Y/N
3.7	Maximum number of applications and their timing - always required	_		_	
	For each application, growth stages of the crop or plants to be protected - required where timing of applications is important			·	<u> </u>
	For each application, development stages of the harmful organism concerned - required where timing of applications is important	_		_	
	Duration of protection afforded by each application - required where more than one application is recommended	—		_	
	Duration of protection afforded by the maximum number of applications - required where more than one application is recommended			<del>_</del> .	
3.8	Minimum waiting periods or other precautions between last application and sowing or planting succeeding CTOPS - required where phytotoxic effects on succeeding crops may arise	_		_	
	Limitations on choice of succeeding crops, if any - always required				
.9	Proposed instructions for use as printed, or to be printed, on labels - always required				
.1.1	Description and specification of the packaging and materials used in packaging, size, capacity, size of openings, types of closure and seals - always required				

Part 4

**Evaluation Form 4** 

Appenaix 11	for completeness	FRU 4		Annex IIIA Test and Study Reports		
Preparation:	Active Substance(s):		Applicant:		Date:	
Annex IIIA point	Information, test or study - circumstances in which required	Information, test or study provided Y/P/N	Justification provided L/N	Undertaking provided Date/N	Official use only Data Gap Y/N	
	L		I			
4.1.2	Suitability of the packaging and closures					
	* Strength	1				
	* Leakproofness					
	* Resistance to normal transport and					
	handling	·	_	_		
	- always required					
4.1.3	Resistance of the packaging material to its contents - always required		_	_		
4.2	Procedures for cleaning application equipment and protective clothing - always required			1		
	•					

Effectiveness of the cleaning procedures - always required

Forms for use in checking dossiers

Appendix 11

- 269 -

Page 11 of 50

Appendix 11	Forms for use in checking dossiers for completeness	Part 4	Evaluation Form 4 Annex IIIA Test and Study Reports		
Preparation:	Active Substance(s):		Applicant:		Date:
Annex IIIA point	A Information, test or study - circumstances in which required	Information, test or study provided Y/P/N	Justification provided L/N	Undertaking provided Date/N	Official use only Data Gap Y/N
4.3.1	Pre-harvest intervals, re-entry intervals or withholding periods to minimize residues in crops, plants, plant products, treated areas or spaces				
	<ul> <li>* Pre-harvest interval (in days) for each relevant crop</li> <li>* Re-entry period (in days) for livestock, to areas to be grazed</li> </ul>	_			
	* Re-entry period (in hours or days) for man to crops, buildings or spaces treated				_
	<ul> <li>* Withholding period (in days) for animal feedingstuffs</li> <li>* Waiting period (in days) between</li> </ul>	_		_	
	application and handling treated products	—			
	<ul> <li>Waiting period (in days) between last application and sowing or planting succeeding crops</li> </ul>	_		_	
	- required where risks to man or livestock may arise				
4.3.2	Information on any specific agricultural, plant health or environmental conditions under which the preparation may or may not be used - required where necessary in the light of test results				

Page 12 of 50

Appendix 11	Forms for use in checking dossiers for completeness
· · · · · · · · · · · · · · · · · · ·	

available

Part 4 Evaluation Form 4 Annex IIIA Test and Study Reports

**Preparation:** Active Substance(s): Applicant: Date: Justification Information, Undertaking Official Annex IIIA Information, test or study test or study provided provided use only circumstances in which required point provided Data Gap Y/P/N L/N Date/N Y/N

4.4

Statement of the risks arising and the recommended methods, precautions and handling procedures to minimize those risks, relating to * Warehouse storage * User level storage * Transport * Fire - always required Protective clothing and equipment proposed * Nature * Characteristics - always required Sufficient data to evaluate the suitability and effectiveness of the protective clothing and equipment under realistic conditions of use required where their use is proposed Procedures to minimize the generation of waste - always required Information on combustion products likely to be generated in the event of fire - required where the information is

Page 13 of 50

Appendix 11	Forms for use in checking dossiers for completeness	Part 4	Evaluation F Annex IIIA 7	orts	
Preparation:	Active Substance(s):		Applicant:		Date:
Annex IIIA point	Information, test or study - circumstances in which required	Information, test or study provided Y/P/N	Justification provided L/N	Undertaking provided Date/N	Official use only Data Gap Y/N
4.5	Detailed procedures for use in the event of an accident during transport, storage or use				
	<ul> <li>Containment of spillages</li> <li>Decontamination of areas, vehicles and buildings</li> </ul>	, 		_	
	* Disposal of damaged packaging, adsorbents and other materials	_	. •	·	
	<ul> <li>Protection of emergency workers and bystanders</li> <li>First aid measures</li> </ul>				
	- always required		`		
4.6.1	Neutralization procedures (e.g. reaction with alkali to form less toxic compounds) for use in the event of accidental spillages		,	1	
,	* Details of proposed procedures for small quantities				· · · · ·
	<ul> <li>* Evaluation of products of neutralization (small quantities)</li> <li>* Procedures for disposal of</li> </ul>	_		,	
	neutralized waste (small quantities)			—	· · · · · ·
	<ul> <li>* Details of proposed procedures for large quantities</li> <li>* Evaluation of products of</li> </ul>				,
	neutralization (large quantities) * Procedures for disposal of	_		 -	
	neutralized waste (large quantities)				
	- required where such procedures are feasible				,

Page 14 of 50

Appendix 11	<ul> <li>Forms for use in checking dossiers for completeness</li> </ul>	Part 4	Evaluation F Annex IIIA	orm 4 Γest and Study Rej	ports
Preparation:	Active Substance(s):	· · · · · · · · · · · · · · · · · · ·	Applicant:		Date:
Annex IIIA point	Information, test or study - circumstances in which required	Information, test or study provided Y/P/N	Justification provided L/N	Undertaking provided Date/N	Official use only Data Gap Y/N
4.6.2	Pyrolytic behaviour of the active substance under controlled conditions at 800° C and the content of polyhalogenated dibenzo-p-dioxins in the products of pyrolysis - required for preparations with a halogen content greater than 60 %	_			
	Detailed instructions for safe disposal of the plant protection product and its packaging - always required			_	
4.6.3	Methods other than controlled incineration for disposal of the plant protection product, contaminated packaging and contaminated materials -				
	* Detailed description of such methods				
	* Data to establish their effectiveness and safety	_			· · · · · · · · · · · · · · · · · · ·
	- where available				

Į,

- 273 -

Page 15 of 50

•

Appendix 11	Forms for use in checking dossiers for completeness	Part 4	Evaluation F Annex IIIA 7	orts	
Preparation:	Active Substance(s):	Applicant:			Date:
Annex IIIA point	Information, test or study - circumstances in which required	Information, test or study provided	Justification provided	Undertaking provided	Official use only Data Gap
Ĺ		Y/P/N	L/N	Date/N	Y/N
5	* Samples of the preparation - required where requested		x		
	* Analytical standards for pure active	—			
	substance - required where requested	ţ			
<u>`</u>	* Samples of the active substance as			_	
	manufactured - required where requested				
	* Analytical standards for relevant				
	metabolites and all other				
	components included in the residue				
	definition - required where requested	—	<u> </u>	—	
	* Samples of reference substances for	•			
	relevant impurities - if available,				
	required where requested			_	
5.1.1	Description of analytical methods for				
	the determination of the active				
	substance in plant protection				
	products - always required	_			
	For proportions containing more than				
	For preparations containing more than one active substance, a description				
	of a method capable of determining				
	each in the presence of the other	—		·	
	cach in the presence of the other				
	- required where relevant				
	<ul> <li>if a combined method is not submitted, the</li> </ul>				
	technical reasons for same must be stated				
	Applicability of existing CIPAC				
	methods - always required				
5.1.2	Description of analytical methods for				
	the determination of impurities (non-				
	active components arising from the				
	manufacturing process or from				
	degradation during storage) which				
	are of toxicological, ecotoxicological				
	or environmental concern, in the		н. -		
	preparation - expert judgement required to				
	determine if required			3	

Appendix 11	Forms for use in checking dossiers for completeness
	Active Substance(s):

Part 4 Evaluation Form 4 Annex IIIA Test and Study Reports

**Applicant:** Date: Preparation: Active Substance(s): Undertaking Information, Justification Official Annex IIIA Information, test or study test or study provided provided use only point circumstances in which required provided Data Gap Y/P/N L/N Date/N Y/N Description of analytical methods for the determination of formulants or constituents of formulants in the plant protection product - always required where such compounds are of toxicological, ecotoxicological or environmental significance 5.1.3.1 For each method submitted -* Specificity * Extent of interference by other substances present in the

> preparation * Explanation of interferences which contribute more than ± 3 % of _____ the total quantity determined

- always required

## 5.1.3.2 For each method submitted, linearity over an appropriate range -

- * Equation of the calibration line * Correlation co-efficient
- * Representative labelled documentation *e.g.* chromatograms

- always required

5.1.3.3

For each method submitted, accuracy -

- * Pure active substance always required
- * Impurities required for toxicologically, ecotoxicologically or environmentally significant impurities in the preparation

# ------

- 275 -

.

Page 17 of 50

Appendix 11	Forms for use in checking dossiers for completeness	Part 4	Evaluation Form 4 Annex IIIA Test and Study Reports		
Preparation:	Active Substance(s):		Applicant:	•	Date:
Annex IIIA point	Information, test or study - circumstances in which required	Information, test or study provided Y/P/N	Justification provided L/N	Undertaking provided Date/N	Official use only Data Gap Y/N
5.1.3.4	For each method submitted, repeatability (at least 5 determinations) -	·			
	<ul> <li>* % relative standard deviation (RSD) - always required</li> <li>* Indication as to whether outliers</li> </ul>	_		—	·
	identified have been discarded - always required * reasons for the occurrence of				_
	Outliers - must be attempted where outliers are discarded		_	·	······
5.2	Description of analytical methods for the determination of residues (all components included in the residue definition proposed (see point 8) to enable compliance with MRLs to be determined or to determine dislodgeable residues - always required		_		
	For each method and representative matrix -				
	<ul> <li>* Specificity (using a confirmatory method, if appropriate)</li> <li>* Repeatability</li> </ul>			·	·
×.	* Validation - independent laboratory	—		<u> </u>	
	* Limit of determination	<del></del>	—		. —
	* Individual and mean recovery, overall standard deviation and relative standard deviation at		_	_	
	each fortification level		·		
	- required for each method reported				,

provided

Y/P/N

L/N

Date/N

Appendix 11	Forms for use in checking dossiers Part 4 Evaluation Form 4 for completeness Annex IIIA Test and			Study Reports	
Preparation:	Active Substance(s):		Applicant:		Date:
		Information,		Undertaking	
Annex IIIA	Information, test or study - circumstances in which required	test or study provided	provided	provided	use only Data Gap

٠ .

soil for parent compound and metabolites of toxicological, ecotoxicological or environmental Concern - always required	_	_		
For each method -				-
* Specificity (using a confirmatory		_		
method, if appropriate)		·		
* Repeatability		_		
* Limit of determination				
* Individual and mean recovery,				
overall standard deviation and		_		
relative standard deviation at each fortification level				
Ioruncation level				
- required for each method reported				
Description of methods for analysis of				
water (drinking water, ground water				· · .
and surface water) for parent				
compound and metabolites of				
toxicological, ecotoxicological or			_	
environmental concern - always required				
For each method -				
* Specificity (using a confirmatory	<del></del>			
method, if appropriate)			_	
* Repeatability	<b>—</b> ,			
* Limit of determination				
* Individual and mean recovery,				
overall standard deviation and	_			
relative standard deviation at each				
fortification level				
				1

.

Page 18 of 50

Data Gap

Y/N

- 277 -

Page 19 of 50

Appendix 11	Forms for use in checking dossiers for completeness	Part 4	Evaluation Form 4 Annex IIIA Test and Study Re		ports	
Preparation:	Active Substance(s):		Applicant:		Date:	
Annex IIIA point	Information, test or study - circumstances in which required	Information, test or study provided Y/P/N	Justification provided L/N	Undertaking provided Date/N	Official use only Data Gap Y/N	
	Description of methods for analysis of air for active substance and metabolites, formed during or shortly after application, of toxicological CONCETN - required unless operator exposure, worker exposure or bystander exposure are unlikely to occur					
	<ul> <li>* Specificity (using a confirmatory method, if appropriate)</li> <li>* Repeatability</li> <li>* Limit of determination</li> <li>* Individual and mean recovery, overall standard deviation and relative standard deviation at each fortification level</li> </ul>		 	·  		
	- required for each method reported					
	Analytical methods for parent compound and toxicologically, ecotoxicologically or environmentally significant metabolites in body fluids and tissues - required for active substances classified as <i>Toxic</i> or <i>Very Toxic</i>	_				
	For each method -					
	<ul> <li>* Specificity (using a confirmatory method, if necessary)</li> <li>* Repeatability</li> </ul>	_		<u> </u>		
	<ul><li>* Limit of determination</li><li>* Individual and mean recovery,</li></ul>		_	 		
	overall standard deviation and relative standard deviation at each fortification level	_	_	_		
	- required for each method reported					
6	Efficacy data - see subparagraph 3.1.2 (ii) and 3.2.2 (ii)					

•

Appendix 11 Preparation:	Forms for use in checking dossiers for completeness Active Substance(s):	Part 4	Evaluation Form 4 Annex IIIA Test and Study Reports		
			Applicant:		Date:
Annex IIIA point	Information, test or study - circumstances in which required	Information, test or study provided	Justification provided	Undertaking provided	Official use only Data Gap
		Y/P/N	L/N	Date/N	Y/N
7.1.1	Acute oral toxicity - required unless for preparations containing a single active substance, it may be classified as being Very Toxic, Toxic or Harmful, in accordance with Article 3 (2) of Directive 78/631/EEC			_	<u> </u>
7.1.2	Acute percutaneous toxicity - required unless for preparations containing a single active substance, it may be classified as being Very Toxic, Toxic or Harmful, in accordance with Article 3 (2) of Directive 78/631/EEC	_	_		
7.1.3	Acute inhalation toxicity to rats - required where the preparation, or the smoke it generates, is	_			_
	<ul> <li>a gas or liquefied gas,</li> <li>is a smoke generating formulation or fumigant,</li> <li>is used with fogging equipment,</li> <li>is a vapour releasing preparation,</li> <li>is an aerosol,</li> <li>is a powder containing a significant proportion of particles or diameter &lt; 50 mm (&gt; 1 % on a weight basis),</li> <li>is to be applied from aircraft in cases where inhalation exposure is relevant,</li> <li>contains an active substance with a vapour pressure &gt; 1 x 10⁻² Pa and is to be included in enclosed spaces such as warehouses or glasshouses, or</li> <li>is to be applied in a manner which generates a significant proportion of particles or diameter &lt; 50 mm (&gt; 1 % on a weight basis)</li> </ul>	, ,		·	
.1.4	Skin irritation - required except where severe skin effects may be produced or effects can be excluded (see EEC Method B4)		_	_	
.1.5	Eye Irritation - required except where severe effects may be produced (see EEC Method B5)	_	_		

- 279 -

Page 21 of 50

Appendix 11	Forms for use in checking dossiers for completeness	Part 4		form 4 Fest and Study Rep	orts
Preparation:	Active Substance(s):	······································	Applicant:		Date:
Annex IIIA point	Information, test or study - circumstances in which required	Information, test or study provided Y/P/N	Justification provided L/N	Undertaking provided Date/N	Official use only Data Gap Y/N
7.1.6	Skin sensitization - required except where the active substance(s) or formulants are known to have sensitizing properties	_		_	
7.1.7	Supplementary studies for combinations of plant protection products (tests as at points 7.1.1 to 7.1.6) - required in particular cases, where label recommendations require use with other plant protection products or adjuvants as a tank mix to achieve the desired effect, depending on the results of the acute toxicity studies for the individual products, the likelihood of exposure to the		_		
	experience with the products concerned or similar products				
7.2.1.1	Estimation of operator exposure assuming personal protective equipment is not used - always required	_		<del>-</del> .	
-	Estimation of operator exposure assuming personal protective equipment is used - required where on the basis of the first estimate, it is clear that the AOEL or TLV may be exceeded				
7.2.1.2	Measurement of operator exposure - required where on the basis of estimated exposure, either the AOEL or TLV may be exceeded, unless, where dermal exposure is the most important exposure route, a dermal absorption test (point 7.3) permits the estimate of operator exposure to be refined and when refined it is clear that the AOEL will not be exceeded			_	

Forms for use in checking dossiers for completeness	Part 4	Evaluation Form 4 Annex IIIA Test and Study Reports		
Active Substance(s):		Applicant:		Date:
Information, test or study - circumstances in which required	Information, test or study provided Y/P/N	Justification provided L/N	Undertaking provided Date/N	Official use only Data Gap Y/N
Estimation of bystander exposure assuming personal protective equipment is not used - always required				
Measurement of bystander exposure - required where on the basis of estimates, there is cause for concern		_		
Estimation of worker exposure assuming personal protective equipment is not used - always required	_	_		
Estimation of worker exposure assuming personal protective equipment is used - required where on the basis of the first estimate, it is clear that the AOEL may be exceeded			_	
Estimation of worker exposure assuming personal protective equipment is used and using data generated on dislodgeable residues under the proposed conditions of				
USC - required where on the basis of the second estimate, it is clear that the AOEL may be exceeded	_		_	
Measurement of worker exposure - required where on the basis of estimated exposure, either the AOEL or TLV may be exceeded, unless, where dermal exposure is the most important exposure route, a dermal absorption test (point 7.3) permits the estimate of worker exposure to be refined and when refined it is clear that the AOEL will not be exceeded	_			
	for completeness         Active Substance(s):         Active Substance(s):         Information, test or study -	for completeness         Active Substance(s):         Information, test or study - circumstances in which required       Information, test or study provided Y/P/N         Estimation of bystander exposure assuming personal protective equipment is not used - always required	for completeness       Annex IIIA 1         Active Substance(s):       Applicant:         Information, test or study - sircumstances in which required       Information, test or study provided Y/P/N       Justification provided L/N         Estimation of bystander exposure assuming personal protective equipment is not used - always required	for completeness       Annex IIIA Test and Study Rep         Active Substance(s):       Applicant:         Information, test or study - sircumstances in which required       Information, test or study provided       Undertaking provided         Estimation of bystander exposure assuming personal protective equipment is not used - always required

### - 281 -

Page 23 of 50

Appendix 11	Forms for use in checking dossiers for completeness	Part 4	Evaluation Form 4 Annex IIIA Test and Study Reports		
Preparation:	Active Substance(s):		Applicant:		Date:
Annex IIIA point	Information, test or study - circumstances in which required	Information, test or study provided Y/P/N	Justification provided L/N	Undertaking provided Date/N	Official use only Data Gap Y/N
				L	· I
7.3	Dermal absorption, <i>in vivo</i> in the rat - required where on the basis of estimated operator or worker exposure, it appears that either the AOEL or TLV may be exceeded				_
	Comparative dermal absorption, in vitro using rat and human skin - required where on the basis of estimated operator or worker exposure, refined with the benefit of data from the <i>in vivo</i> dermal absorption study, it appears that either the AOEL or TLV may be exceeded	_	_	<u>,</u>	· · · · ·
2.4	Notification and safety data sheet submitted in the context of Directive 67/549/EEC and Commission Directive 91/155/EEC				
	for each formulant - required where available	_		_	s
	Available toxicological data for each formulant - always required				

**Appendix 11** Forms for use in checking dossiers for completeness

Part 4 **Evaluation Form 4** 

**Applicant:** 

**Annex IIIA Test and Study Reports** 

**Preparation:** 

8

Annex IIIA Information, test or study - point circumstances in which required	Information, test or study provided Y/P/N	Justification provided	Undertaking provided Date/N	Official use only Data Gap Y/N
----------------------------------------------------------------------------------	----------------------------------------------------	---------------------------	-----------------------------------	-----------------------------------------

Stability of residues during storage of samples - required for

Active Substance(s):

- . compounds known to be volatile or labile . samples not frozen within 24 hours of sampling or not analyzed within 30 days of sampling or in the case of radiolabelled material, not analyzed within 6 months of sampling
- Stability of residues in sample extracts - required where samples are not analyzed within 24 hours of extraction
- Supplementary studies on metabolism, distribution and expression of residues in plants or livestock - required if it is not possible to extrapolate from the data provided in the context of points 6.1 and 6.2 of Annex IIA, e.g. for crops or for livestock for which data were not submitted for inclusion of the active substance in Annex I, or to amend the conditions of inclusion, or where it can be expected that a different metabolism will occur

8.2

8.1

- Supplementary residue trials (supervised field trials) for crops or plant products used as food or feed on which use is proposed - if it is not possible to extrapolate from the data provided in the context of point 6.3 of Annex IIA, e.g. special formulations, different application methods, additional crops -
- * Pre-harvest use on major crops trials over two seasons are required; if use is proposed in both regions, at least 8 trials representative of the northern European region and a further 8 trials representative of the Mediterranean region, are required, unless it can be justified that there are no residues in the edible part of the plant, or unless extrapolation from adequate data on another crop is possible; the number of trials can be reduced where it can be justified that the residue levels in plants and plant products are lower than the LOQ; where a significant part of the consumable crop is present at time of application, residue disappearance curves for half of the trials are required

Date:

.

Page 25 of 50

Appendix 11	Forms for use in checking dossiers for completeness	Part 4	Evaluation F Annex IIIA 7	orts	
Preparation:	Active Substance(s):		Applicant:		Date:
Annex IIIA point	Information, test or study - circumstances in which required	Information, test or study provided Y/P/N	Justification provided L/N	Undertaking provided Date/N	Official use only Data Gap Y/N
	* Pre-harvest use on minor crops - trials over two seasons are required; if use is proposed in both regions, at least 4 trials representative of the northern European region and a further 4 trials representative of the Mediterranean region, are required, unless it can be justified that there are no residues in the edible part of the plant, or unless extrapolation from adequate data on another crop is possible; the number of trials can be reduced where it can be justified that the residue levels in plants and plant products are lower than the LOQ; where a significant part of the consumable crop is present at time of application, residue disappearance curves for half of the trials are required			·	
	* Post-harvest uses - at least 4 trials carried out at different locations in one growing season and with different cultivars are required for each application method and store type, unless extrapolation from adequate data on another stored crop is possible	<b></b>	_		·
.3	Supplementary livestock feeding studies - if it is not possible to extrapolate from the data provided in the context of point 6.4 of Annex IIA, <i>e.g.</i> use on additional fodder crops is to be authorized, leading to an increased intake of residues by livestock - * Poultry and/or lactating ruminants				
	<ul> <li>(goat or cow) - required if</li> <li>where significant residues occur in crops or part of the crop fed to animals (≥ 0.1 mg/kg of the total diet as received) except in special cases (e.g. accumulation of active substance), and</li> <li>on the basis of the metabolism studies it is evident that significant residues (≥ 0.01 mg/kg or greater than the LOQ if that is &gt; 0.01 mg/kg) occur in any edible animal tissue, taking into account the residue levels in potential feedingstuffs performed at the 1x dose rate</li> </ul>	_	_		

Page 26 of 50

Date:

Appendix 11	Forms for use in checking dossiers for completeness

Part 4 Evaluation Form 4 Annex IIIA Test and Study Reports

**Applicant:** 

Preparation:

8.4

Annex IIIA	Information, test or study - circumstances in which required	Information, test or study provided	Justification provided	Undertaking provided	Official use only
	·	Y/P/N	L/N	Date/N	Data Gap Y/N

* Pigs - required where metabolic patterns in ruminants differ significantly from those in the rat, unless the expected intake by pigs is not significant

Active Substance(s):

- Supplementary studies on the effects of industrial processing and/or household preparation on residue levels - if it is not possible to extrapolate from the data provided in the context of point 6.5 of Annex IIA, *e.g.* crops for which data were not submitted for inclusion of the active substance in Annex I, or to amend the conditions of inclusion -
- * Effects of industrial processing and/or household preparation (representative processing situations) on the nature of the residue - required unless
- . the plant or plant product is mostly eaten raw (except products with inedible portions such as citrus, banana or kiwi fruit), . the total TMDI is less than 10 % of the ADI,
- . no significant residues (> 0.1 mg/kg) occur in the plant or plant product to be processed, or
- . no analytically determinable residues occur in the plant or plant product processed
- required for determinable residues below 0.1 mg/kg where the active substance has high acute toxicity or a low ADI
- Distribution of the residue in peel/pulp - may be required for plant products with inedible portions such as citrus, banana or kiwi fruit

Page 27 of 50

Appendix 11	Forms for use in checking dossiers for completeness	Part 4	Evaluation F Annex IIIA 7	ports	
Preparation:	Active Substance(s):		Applicant:		Date:
Annex IIIA point	Information, test or study - circumstances in which required	Information, test or study provided Y/P/N	Justification provided L/N	Undertaking provided Date/N	Official use only Data Gap Y/N
	* Balance studies on a core set of representative processes - required unless	•			
	. the plant or plant product is mostly eaten raw (except products with inedible portions such as citrus, banana or kiwi fruit), . the total TMDI is less than 10 % of the ADI, . no significant residues (> 0.1 mg/kg) occur in the plant or plant product to be processed, or				
	<ul> <li>. no analytically determinable residues occur in the plant or plant product processed</li> <li>required for determinable residues below 0.1 mg/kg where the active substance has</li> </ul>	_		_	
	high acute toxicity or a low ADI		,		
	* Follow-up studies to determine concentration or dilution factors - required where the processed product is an important part of the diet and if a significant transfer of residue into the processed products could occur	_	_		
.5	Supplementary studies for residues in representative succeeding crops - required if it is not possible to extrapolate from the data provided in the context of point 6.6 of Annex IIA, <i>e.g.</i> special formulations, different application methods, additional crops		•		

.

.

.

.

Page 28 of 50

Appendix 11	Forms for use in checking dossiers for completeness		Annex IIIA 7	est and Study Rej	rm 4 st and Study Reports		
Preparation:	Active Substance(s):		Applicant:		Date:		
Annex IIIA point	Information, test or study - circumstances in which required	Information, test or study provided	Justification provided	Undertaking provided	Official use only Data Gap		
,		Y/P/N	L/N	Date/N	Y/N		
8.6	Proposed residue definition - always required						
	Proposed maximum residue levels (MRLs) and justification of the acceptability of the levels proposed, including details of						
	statistical analyses used - always required	_					
8.7	Proposed pre-harvest intervals, re- entry intervals or withholding periods to minimize residues in crops, plants, plant products, treated areas or spaces and a justification for each proposed						
	<ul> <li>justification for each proposal</li> <li>* Pre-harvest interval (in days) for</li> </ul>						
	each relevant crop * Re-entry period (in days) for livestock, to areas to be grazed	_					
	* Re-entry period (in hours or days) for man to crops, buildings or						
	spaces treated * Withholding period (in days) for animal feedingstuffs	· —			••••••••••		
	* Waiting period (in days) between last application and sowing or	_					
	<ul> <li>planting the crop to be protected</li> <li>* Waiting period (in days) between application and handling treated</li> </ul>	<u> </u>					
	products * Waiting period (in days) between last application and sowing or planting succeeding crops	_		_			
	<ul> <li>required where risks to man or livestock may arise</li> </ul>				L		

Page 29 of 50

Appendix 11	Forms for use in checking dossiers for completeness	Part 4			m 4 at and Study Reports	
Preparation:	Active Substance(s):		Applicant:		Date:	
Annex IIIA point	Information, test or study - circumstances in which required	Information, test or study provided	Justification provided	provided	Official use only Data Gap	
	, 	Y/P/N	L/N	Date/N	Y/N	
8.8	Estimation of the potential and actual exposure through diet and other means -					
	<ul> <li>* TMDI calculations - always required</li> <li>* NEDI calculations - required unless the TMDI calculations demonstrate that the</li> </ul>	—				
	ADI will not be exceeded	_	_	_		
8.9	Summary and evaluation of residue behaviour - always required			`\ 		
		,		—		

**Applicant:** 

Appendix 11	Forms for use in checking dossiers for completeness	Part 4	Evaluation Form 4 Annex IIIA Test and Study Reports

· · · · · ·	· · · · · · · · · · · · · · · · · · ·				
Annex IIIA point	Information, test or study - circumstances in which required	Information, test or study provided	provided	Undertaking provided	Official use only Data Gap
		Y/P/N	L/N	Date/N	Y/N

9.1.1.1 Rate of degradation in soil - if it is not possible to extrapolate from the data provided for the active substance and relevant metabolites, degradation and reaction products in the context of point 7.1.1.2.1 of Annex IIA (*e.g.* slow release formulations) -

> Aerobic degradation of the preparation in soil - required except where the manner of use of the preparation precludes soil contamination

Active Substance(s):

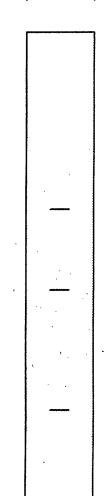
Anaerobic degradation of the preparation in soil - required if exposure to anaerobic conditions is likely following use of the preparation

## 9.1.1.2 Field studies -

**Preparation:** 

Soil dissipation testing on a range of representative soils - normally 4

SOIls - required if it is not possible to extrapolate from the data provided in the context of point 7.1.1.2.2 of Annex IIA for the active substance and relevant metabolites, degradation and reaction products (e.g. slow release formulations), where DT_{50Lab} determined at 20 °C and a soil moisture content equivalent to a pF value of 2 - 2.5 > 60 days



Date:

Page 31 of 50

Appendix 11	Forms for use in checking dossiers for completeness	Part 4	Evaluation F Annex IIIA 7	orm 4 Fest and Study Rep	orts
reparation:	Active Substance(s):		Applicant:		Date:
Annex IIIA point	Information, test or study - circumstances in which required	Information, test or study provided Y/P/N	Justification provided L/N	Undertaking provided Date/N	Official use only Data Gap Y/N
	Soil residue testing - required if it is not possible to extrapolate from the data provided in the context of point 7.1.1.2.2 of Annex IIA for the active substance and relevant metabolites, degradation and reaction products (e.g. slow release formulations), where $DT_{30Lab}$ is greater than $\frac{1}{3}$ the period between application and harvest and where absorption by the succeeding crop is possible, unless -		_		
	<ul> <li>soil residues at sowing or planting of a succeeding crop can be reliably estimated from the data on soil dissipation, or</li> <li>it can be shown that the residues concerned will not be phytotoxic to or leave unacceptable residues in rotational crops</li> </ul>				
	Soil accumulation testing on 2 relevant soils - required if it is not possible to extrapolate from the data provided in the context of point 7.1.1.2.2 of Annex IIA for the active substance and relevant metabolites, degradation and reaction products ( <i>e.g.</i> slow release formulations), where on the basis of soil dissipation studies $DT_{907} > 1$ . year and repeated application in the same or succeeding years is intended, unless reliable information can be provided using calculations (model) or another appropriate assessment				
.1.2.1	<ul> <li>Mobility of the plant protection product in soil - Column leaching studies</li> <li>required if it is not possible to extrapolate from the data provided in the context of point 7.1.2 and 7.1.3.1 of Annex IIA for the active substance and relevant metabolites, degradation and reaction products (e.g. slow release formulations)</li> </ul>		_	_	

- 290 -

.

Page 32 of 50

reparation:	Active Substance(s):		Applicant:		Date:
Annex IIIA point	Information, test or study - circumstances in which required	Information, test or study provided Y/P/N	Justification provided L/N	Undertaking provided Date/N	Official use only Data Gap Y/N
9.1.2.2	Lysimeter studies - expert judgement required to decide whether lysimeter or field leaching studies are required		_	<del>_</del> .	
	Field leaching studies - expert judgement required to decide whether field leaching or lysimeter studies are required		_	_	
	- a study is required where it is not possible to extrapolate from the data provided in the context of Annex IIA point 7.1.3 ( <i>e.g.</i> slow release formulations)				
.1.3	Predicted environmental concentrations in soil (PEC _s ) for the active substance at the highest rate of application proposed and relating to the maximum number and highest rates of application proposed, for each relevant soil tested -				
	<ul> <li>* Initial PECs value</li> <li>* Short-term PECs values - 24 hours, 2 days and 4 days after last</li> </ul>	<u> </u>	<u> </u>	_	·
	application * Long-term PECs values - 7, 28, 50 and 100 days after last application	_	_	·	
	- required where contamination of soil may occur				

.

- 291 -

Page 33 of 50

à

Appendix 11	Forms for use in checking dossiers for completeness	Part 4	Evaluation F Annex IIIA 7	orts	
Preparation:	Active Substance(s):		Applicant:		Date:
Annex IIIA point	Information, test or study - circumstances in which required	Information, test or study provided Y/P/N	Justification provided L/N	Undertaking provided Date/N	Official use only Data Gap Y/N
	Predicted environmental concentrations in soil (PEC _s ) for relevant metabolites, degradation and reaction products, at the highest rate of application proposed and relating to the maximum number and highest rates of application proposed, for each relevant soil tested-				
	<ul> <li>Initial PECs value</li> <li>Short-term PECs values - 24 hours, 2 days and 4 days after last application</li> <li>Long-term PECs values - 7, 28, 50 and 100 days after last application</li> </ul>		, ,		
	<ul> <li>required where contamination of soil may occur</li> </ul>				
9.2.1	Predicted environmental concentrations in ground water ( $PEC_{ow}$ ) at the highest rate of application proposed and relating to the maximum number and highest rates of application proposed -				
	<ul> <li>* Active substance</li> <li>* Relevant metabolites, degradation and reaction products</li> </ul>	_	_	_	·
ı	- required where contamination of soil can occur		_		
:	Additional field testing - expert judgement required to decide whether testing is required	-	_		
9.2.2	Information on impact on water treatment procedures - required in the context of conditional authorizations to be granted in accordance with Annex VI, Part C, point 2.5.1.2 (b)	_	_		

Page 34 of 5
--------------

Date:

Appendix 11	Forms for use in checking dossiers for completeness	ers Part 4 Evaluation Form 4 Annex IIIA Test and			-	
Preparation:	Active Substance(s):	ţ	Applicant:		D	ate
			Justification	Undertaking	] [	(

Annex IIIA point	Information, test or study - circumstances in which required	Information, test or study provided	Justification provided	Undertaking provided	Official use only Data Gap
-		Y/P/N	Ĺ/N	Date/N	Y/N

9.2.3 Predicted environmental concentrations in surface water (PEC_{sw}) for the active substance at the highest rate of application proposed and relating to the maximum number and highest rates of application proposed, relevant to lakes, ponds, rivers, canals, streams, irrigation/drainage canals and drains -

- * Initial PEC_{sw} value for static water bodies
- * Initial PEC_{sw} value for slow moving water bodies
- * Short-term PEC_{sw} values for static water bodies - 24 hours, 2 days and 4 days after last application
- * Short-term PEC_{sw} values for slow moving water bodies - 24 hours, 2 days and 4 days after last application
- * Long-term PEC_{sw} values for static water bodies - 7, 14, 21, 28, 42 days after last application
- * Long-term PEC_{sw} values for slow moving water bodies - 7, 14, 21, 28, 42 days after last application

- required where contamination of surface water may occur

,
·
]
· · ·
1 1

- 293 -

Page 35 of 50

a

Appendix 11	Forms for use in checking dossiers for completeness	Part 4	Evaluation Form 4 Annex IIIA Test and Study Reports		
Preparation:	Active Substance(s):		Applicant:		Date:
Annex IIIA point	Information, test or study - circumstances in which required	Information, test or study provided Y/P/N	Justification provided L/N	Undertaking provided Date/N	Official use only Data Gap Y/N
			•		•
	Predicted environmental				
	concentrations in surface water				
	(PEC _{sw} ) for relevant metabolites,				
	degradation and reaction products				
	at the highest rate of application				
	proposed and relating to the				
	maximum number and highest rates				
	of application proposed, relevant to		x		
	lakes, ponds, rivers, canals,				
	streams, irrigation/drainage canals and drains -				
	and drains -				
	* Initial PEC _{sw} value for static				·
	water bodies				· ·
	* Initial PEC _{sw} value for slow	•. —			
	moving water bodies				
	* Short-term PEC _{sw} values for				-
	static water bodies - 24 hours, 2				
	days and 4 days after last				
	application		,		· · ·
	* Short-term PEC _{sw} values for slow				ŕ
	moving water bodies - 24 hours, 2				
	days and 4 days after last				
	application				· ·
	* Long-term PEC _{sw} values for static				
	water bodies - 7, 14, 21, 28, 42				
	days after last application				
	* Long-term PEC _{sw} values for slow				1
	moving water bodies - 7, 14, 21,				
	28, 42 days after last application				
	- required where contamination of surface water can occur			I	
					Ì
	Additional field testing - expert				
	judgement required to decide whether testing is required				
	worde to reduine				
•	<b>.</b>				
9.3	Fate and behaviour in air -				
	requirements being developed				

Page 36 of 50

4

Appendix 11	Forms for use in checking dossiers for completeness

.

,

Part 4 Evaluation Form 4 Annex IIIA Test and Study Reports

Preparation:	Active Substance(s):		Applicant:		Date:
Annex IIIA point	Information, test or study - circumstances in which required	Information, test or study provided Y/P/N	Justification provided L/N	Undertaking provided Date/N	Official use only Data Gap Y/N
10.1	Acute toxicity exposure ratio (TER _A ) for birds - required unless exposure of birds can be precluded ( <i>e.g.</i> use in enclosed spaces, wound healing treatments)		_	_	
,	Short-term toxicity exposure ratio (TER _{st} ) for birds - required unless exposure of birds can be precluded ( <i>e.g.</i> use in enclosed spaces, wound healing treatments)	_		_	
	In the case of baits, the concentration of active substance in the bait in mg/kg - always required			. · 	
	In the case of pellets, granules, prills or treated seed -				
	* Amount of the active substance in or on each pellet, granule, prill or treated seed		_	_	
	* Proportion of the LD ₅₀ for the active substance in 100 particles and per gram of particles			_	·
	- always required				
	In the case of pellets, granules, and prills, their size and shape - always required	_			·
	Acute oral toxicity of the preparation to the more sensitive of the species identified in tests with the active substance (Annex IIA points 8.1.1 and 8.1.2) - required where TER _A or TER _{ST} for the active substance are between 10 and 100 or where results from testing in mammals provided evidence of significantly greater toxicity of the preparation compared to the active substance, unless it is justified that birds are unlikely to be exposed to the plant protection product				

. .

ı.

•

,

		- 295 -			Page 37 of 5
Appendix 11	Forms for use in checking dossiers for completeness	Part 4		form 4 Fest and Study Re	ports
Preparation:	Active Substance(s):		Applicant:		Date:
Annex IIIA point	Information, test or study - circumstances in which required	Information, test or study provided Y/P/N	Justification provided L/N	Undertaking provided Date/N	Official use only Data Gap Y/N
10.1.2	Supervised cage or field trials	_		_	
	<ul> <li>required where the TER_A or TER_{ST} ≤ 10 or the TER_{LT} ≤ 5 for the active substance</li> <li>expert judgement required where TER_A or TER_{ST} for the active substance is between 10 and 100</li> <li>not required where TER_A or TER_{ST} for the active substance is &gt; 100 and there is no evidence of risk from any further study on the active substance (<i>e.g.</i> reproduction study - Annex IIA point 8.1.3)</li> </ul>				
10.1.3	Acceptance of bait, granules or treated seeds by birds (palatability test) - required for seed dressings, baits and granules, where the TER _A for the active substance $\leq 10$	<u> </u>			
10.1.4	Effects of secondary poisoning - expert judgement required to decide when required		_	_	

Date:

Appendix 11	<ul> <li>Forms for use in checking dossiers for completeness</li> </ul>	Part 4	Evaluation Form 4 Annex IIIA Test and
·····			

Active Substance(s):

**Preparation:** 

Applicant:

				······	r
Annex IIIA point	Information, test or study - circumstances in which required	Information, test or study provided	Justification provided	Undertaking provided	Official use only Data Gar
point		Y/P/N	L/N	Date/N	Y/N

10.2	Toxicity exposure ratios for aquatic species				
	* TER₄ for fish	_	_		
	* TER _{LT} for fish				
	* TER, for Daphnia				
	* TER _{LT} for Daphnia		_	_	
	* TER, for an aquatic insect species				
	* TER _{LT} for an aquatic insect species	_	_		—
	* TER, for an aquatic crustacean	—	`		—
	species * TER _{LT} for an aquatic crustacean				
	species * $TER_A$ for an aquatic gastropod				
	mollusc species * TER _{LT} for an aquatic gastropod				
	mollusc species	<del></del>			
ч.	* TER _{LT} for algae	—	—		
	- required where contamination of water can occur, for both static and slow moving water bodies				

Page 39 of 50

×

Appendix 11	Forms for use in checking dossiers	- 237 - Part 4		form 4 Fest and Study Re	r age 39 or 3
Preparation:	Active Substance(s):	•••• •,• · · · · · · · · · · · · · · · ·	Applicant:		Date:
Annex IIIA point	Information, test or study - circumstances in which required	Information, test or study provided Y/P/N	Justification provided L/N	Undertaking provided Date/N	Official use only Data Gap Y/N
10.2.1	Acute toxicity (aquatic) of the preparation - unless testing in accordance with point 10.2.4 is reported, required for one species from each group (fish, aquatic invertebrate and algae), if the plant protection product itself can contaminate water, where -	_	_		
•	<ul> <li>the acute toxicity of the preparation cannot be predicted on the basis of data on the active substance - especially the case if the formulation contains more than one active substance, or formulants such as solvents, emulgators, surfactants dispersants or fertilizers which may enhance toxicity, or</li> <li>the intended use includes direct application to water</li> </ul>		·		
	- except where information found during testing with the active substance (Annex IIA point 8.2.1, 8.2.4, 8.2.6) is indicative of one group being significantly more sensitive, when testing on a species from that group suffices				
10.2.2	Microcosm or mesocosm study - required where $\text{TER}_A \leq 100$ or where $\text{TER}_{LT} \leq 10$ . Expert judgement is required to decide whether a microcosm or mesocosm study is appropriate	·			· · · ·
10.2.3	Residue data in fish (long term microcosm or mesocosm study) - expert judgement is necessary to decide when required	_	_		
		_	_		

Appendix 11 Forms for use in checking dossiers Part 4 for completeness Part 4

*

Part 4 Evaluation Form 4 Annex IIIA Test and Study Reports

Page 40 of 50

Preparation:	Active Substance(s):		Applicant:		Date:
Annex IIIA point	Information, test or study - circumstances in which required	Information, test or study provided Y/P/N	Justification provided L/N	Undertaking provided Date/N	Official use only Data Gap Y/N
				-	
10.2.4	Chronic toxicity (28 day exposure) to juvenile fish - expert judgement necessary to determine if required in circumstances where testing with the active substance was required and if it is not possible to extrapolate from data relevant to the active substance (Annex IIA point 8.2.2.1)	_		_	
	Analytical data on concentrations in the test media - required for all tests reported	_			/ <u> </u>
·	Fish early life stage toxicity test - expert judgement necessary to determine if required in circumstances where testing with the active substance was required and if it is not possible to extrapolate from data relevant to the active substance (Annex IIA point 8.2.2.2)	_	_	<u> </u>	
	Analytical data on concentrations in the test media - required for all tests reported		_	<u> </u>	· · · · · · · · · · · · · · · · · · ·
	Fish life cycle test - expert judgement necessary to determine if required in circumstances where testing with the active substance was required and if it is not possible to extrapolate from data relevant to the active substance (Annex IIA point 8.2.2.3)	_		- <b></b> -	· · · · ·
	Chronic toxicity to aquatic invertebrates -				
T	* Chronic toxicity in <i>Daphnia magna</i> (21-day)			_	· ·····
	* Chronic toxicity for a representative species of aquatic insects		-	_	
	* Chronic toxicity for a representative species of aquatic gastropod molluscs			<del></del>	_
	- expert judgement necessary to determine if required in circumstances where testing with the active substance was required and if it is not possible to extrapolate from data relevant to the active substance (Annex IIA point 8.2.5)				

- 299 -

Page 41 of 50

*

Appendix 11	Forms for use in checking dossiers for completeness	Part 4	Evaluation F Annex IIIA	oorts	
Preparation:	Active Substance(s):		Applicant:		Date:
Annex IIIA point	Information, test or study - circumstances in which required	Information, test or study provided Y/P/N	Justification provided L/N	Undertaking provided Date/N	Official use only Data Gap
				Date/14	Y/N
10.3	Effects on terrestrial vertebrates other than birds			,	
	* Acute toxicity exposure ratio (TER _A ) - required unless it is justified that direct or indirect exposure is unlikely (e.g. use in enclosed spaces)	<u>-</u>			
	* Short-term toxicity exposure ratio (TER _{st} ) - required unless it is justified that direct or indirect exposure is unlikely ( <i>e.g.</i> use in enclosed spaces)	_		_	
·	* Long-term toxicity exposure ratio (TER _{LT} ) - required unless it is justified that direct or indirect exposure is unlikely ( <i>e.g.</i> use in enclosed spaces)				
	Toxicity to terrestrial vertebrates other than birds, where the required information is not provided by testing in accordance with Annex II, section 5, and Annex III, section 7 and where exposure is likely -				
	<ul> <li>* Acute oral toxicity of the preparation</li> <li>* Acceptance of bait, granules or treated seeds by terrestrial</li> </ul>			_	
	vertebrates (palatability test) * Effects of secondary poisoning	—	_		
	<ul> <li>not required where TER_A or TER_{ST} &gt; 100 for the active substance and there is no evidence of risk from any other study</li> <li>expert judgement required in other cases</li> </ul>			_	
•	* Supervised cage or field trials or other appropriate studies - required where the TER _A or TER _{ST} $\leq$ 10 or TER _{LT} $\leq$ 5 for the active substance			_	

۰.

.

Page 42 of 50

Preparation:	Active Substance(s):		Applicant:	<u></u>	Date:
	· · · · · · · · · · · · · · · · · · ·	Information,	Justification	Undertaking	
Annex IIIA point	Information, test or study - circumstances in which required	test or study provided	provided	provided	Official use only Data Gap
		Y/P/N	L/N	Date/N	Y/N
10.4	Hazard Quotients for bees				
	* Oral exposure Q _{Ho}		_		
	* Contact exposure Q _{HC}				
	<ul> <li>required unless the preparation is for exclusive use in situations where bees are unlikely to be exposed</li> </ul>				
•	<ul> <li>food storage in enclosed spaces</li> <li>non-systemic seed dressings</li> <li>non-systemic preparations for application to soil</li> </ul>			,	
	<ul> <li>non-systemic dipping treatments for transplanted crops and bulbs</li> <li>wound sealing and healing treatments</li> <li>rodenticidal baits</li> <li>use in glasshouses without pollinators</li> </ul>				
10.4.1	Acute toxicity of the preparation to bees -				
	* Acute oral toxicity		· •		
	* Acute contact toxicity	_	 		
	<ul> <li>required the preparation contains more than l active substance, or</li> <li>required if the toxicity of the preparation cannot be reliably predicted to be the same or lower than a preparation tested in accordance with Annex IIA point 8.3.1.1 or this point</li> </ul>				
0.4.2	Effects on bees of residues on				
	<b>CTOPS</b> - where $Q_{HC} \geq 50$ , expert judgement required to determine if testing is required, unless there are no significant residues on crops which could effect foraging bees or sufficient information is available from testing in accordance with points 10.4.3, 10.4.4 and 10.4.5	_	_	_	·

.

Page 43 of 50

*

4

Appendix 11	Forms for use in checking dossiers for completeness	Part 4	Evaluation F Annex IIIA 7	orts	
Preparation:	Active Substance(s):		Applicant:		Date:
Annex IIIA point	Information, test or study - circumstances in which required	Information, test or study provided Y/P/N	Justification provided L/N	Undertaking provided Date/N	Official use only Data Gap Y/N
10.4.3	Cage tests	_	_	_	-
	<ul> <li>where conducted they must be reported</li> <li>required where the Q_{HO} and Q_{HC} are &gt; 50</li> <li>not required where field tests are conducted (point 10.4.4)</li> <li>not required where the Q_{HO} and Q_{HC} are &lt; 50, unless significant effects are observed in the bee brood feeding test (Annex IIA point 8.3.1.2), or if there are indications of indirect effects such as intoxication through nectar, pollen or other residues, delayed action or modification of bee behaviour</li> </ul>				
10.4.4	Field tests - taking account of the proposed manner of use and fate and behaviour of the active substance, required where on the basis of expert judgement, significant effects are seen in cage testing	_		_	
	Investigation of special effects -				
	* Larval toxicity	_	_		
	<ul><li>* Long residual effects</li><li>* Disorienting effects on bees</li></ul>	 			
	<ul> <li>required where on the basis of expert judgement, effects identified in field testing require further investigation</li> </ul>				
10.4.5	Tunnel testing to investigate effects of feeding on contaminated honey dew or flowers - required where it is not possible to investigate certain effects in cage or field trials <i>e.g.</i> preparations for control of aphids and other sucking insects	_			

Part 4	Evaluation Form 4
	Annex IIIA Test and Study Reports

**Applicant:** 

Appendix 11

			· · · · · · · · · · · · · · · · · · ·		
Annex IIIA	Information, test or study - circumstances in which required	Information, test or study provided	Justification provided	Undertaking provided	Official use only Data Gap
		Y/P/N	L/N	Date/N	Y/N

#### 10.5.1 Effects on arthropods other than bees

- not required where > 99 % effect can be predicted from relevant available data
- not required where preparations containing the active substance are for exclusive use in situations where exposure does not occur

Forms for use in checking dossiers

Active Substance(s):

for completeness

- . food storage in enclosed spaces
- . wound sealing and healing treatments . rodenticidal baits
- required when significant effects were observed (≥ 30 %) in the Annex IIA point 8.3.2 tests
- required if
  - . the preparation contains more than 1 active substance
  - the toxicity of a new preparation cannot be reliably predicted to be the same or lower than the formulation tested in
  - accordance with Annex IIA point 8.3.2 or this point
  - . continued or repeated exposure can be anticipated
  - . there is a significant change in the proposed use (e.g. from arable crops to orchards) and species relevant to the new use have not been tested
  - . an increase in the recommended application rate, compared to that tested under Annex IIA point 8.3.2, is proposed

# Effects on the 2 most sensitive

species already tested, using artificial substrates - required for new mixtures or formulations, where effects seen in testing in accordance with Annex IIA point 8.3.2 were > 30 % but < 99 %

Date:

- 303 -

٠.

Page 45 of 50

Appendix 11	Forms for use in checking dossiers for completeness	Part 4	Evaluation Form 4 Annex IIIA Test and Study Repo		orts	
Preparation:	Active Substance(s):		Applicant:		Date:	
Annex IIIA point	Information, test or study - circumstances in which required	Information, test or study provided Y/P/N	Justification provided L/N	Undertaking provided Date/N	Official use only Data Gap Y/N	
	Effects on the 2 additional species relevant to the proposed uses of the preparation, using artificial substrates		· 	_	-	
	<ul> <li>required where effects seen in testing in accordance with Annex IIA point 8.3.2 were &gt; 30 % but &lt; 99 %, or</li> <li>required in the case of a change of use (e.g. from arable crops to orchards)</li> </ul>					
	- also required for new mixtures or formulations, where the new mixture or formulation is significantly more toxic than that tested in accordance with Annex IIA point 8.3.2					
	Effects on non-target terrestrial arthropods in extended laboratory				-	
	tests - expert judgement required to determine when required				·	
	Effects on non-target terrestrial arthropods in semi-field tests - expert judgement required to determine when required	<u> </u>	_		· · · · · · · · · · · · · · · · · · ·	
0.5.2	Field tests on arthropod species - expert judgement required to determine if testing is necessary	_	· _	_		
0.6.1	Toxicity exposure ratios for earthworms, TER _A and TER _{LT} - required, unless it is justified that direct or indirect exposure is unlikely	_	_	_		

		- 304 -			Page
Appendix 11	Forms for use in checking dossiers for completeness	Part 4		form 4 Fest and Study Rep	orts
Preparation:	Active Substance(s):		Applicant:	· · ·	Date:
Annex IIIA point	Information, test or study - circumstances in which required	Information, test or study provided Y/P/N	Justification provided L/N	Undertaking provided Date/N	Off use Data Y
10.6.1.1	Acute toxicity to earthworms - required, unless it is justified that direct or indirect exposure is unlikely, where		-		
	<ul> <li>the preparation contains more than 1 active substance</li> <li>the toxicity of a new preparation cannot be reliably predicted from the formulation tested in accordance with Annex IIA point 8.4 or this point</li> </ul>				
10.6.1.2	Sublethal effects on earthworms - required, unless it is justified that direct or indirect exposure is unlikely, where		<u> </u>		,
	<ul> <li>the preparation contains more than one active substance</li> <li>the toxicity of a new formulation cannot be reliably predicted form tests carried out in accordance with Annex IIA point 8.4 or this point</li> <li>the application rate is to be increased relevant to that previously tested</li> </ul>				
10.6.1.3	Field tests (effects on earthworms) - required, unless it is justified that direct or indirect exposure is unlikely, where the long-term toxicity/exposure ratio for the active substance (TER _{LT} ) < 5				
	Residue content of earthworms - expert judgement necessary to determine if required			_	-
	:			•	<u>.</u>

- 305 -

Page 47 of 50

8

Appendix 11	Forms for use in checking dossiers for completeness	Part 4	eports		
Preparation:	Active Substance(s):		Applicant:		Date:
Annex IIIA point	Information, test or study - circumstances in which required	Information, test or study provided Y/P/N	Justification provided L/N	Undertaking provided Date/N	Official use only Data Gap Y/N
10.6.2	<ul> <li>Effects on other soil non-target macro-organisms - required unless</li> <li>DT₉₀ values determined in accordance with point Annex IIIA, point 9.1 are less than 100 days,</li> <li>the nature of the preparation or its manner of use are such that exposure does not occur, or</li> <li>relevant Annex IIA data (points 8.3.2, 8.4 and 8.5) indicates that a risk does not arise for earthworms, soil macroflora or soil microflora</li> </ul>				
	Effect on organic matter breakdown - required where DT ₉₀₇ values determined in accordance with Annex IIIA point 9.1 are > 365 days		_	_	
10.7.1	Laboratory test to investigate impact on soil microbial activity - required where $DT_{901}$ values determined in accordance with Annex IIIA point 9.1 > 100 days, unless deviations from the control values in testing in accordance with Annex IIA point 8.5 after 100 days < 25 % and the data generated is relevant to the preparation, its uses and manner of use	_	·	_	
.0.7.2	Further laboratory, glasshouse of field testing to investigate impact on soil microbial activity - may be required where at the end of 100 days, measured activity deviates by more than 25 % in laboratory testing				-

Appendix 11	Forms for use in checking dossie for completeness	rs
		~

Part 4 Evaluation Form 4 Annex IIIA Test and Study Reports

-----

Preparation:	Active Substance(s):		Applicant:		Date:
Annex IIIA point	Information, test or study - circumstances in which required	Information, test or study provided	Justification provided	Undertaking provided	Official use only Data Gap
	,	Y/P/N	L/N	Date/N	Y/N

10.8 Summary of available data from preliminary tests used to assess biological activity and dose range finding, which may provide information on other non-target species (flora and fauna) - required where available

> A critical assessment as to the relevance of the preliminary test data to potential impact on nontarget species - required where preliminary test data is available

- 307 -

Page 49 of 50

Appendix 11	Forms for use in checking dossiers for completeness	Part 4		Form 4 Fest and Study Re	ports
Preparation:	Active Substance(s):		Applicant:	·	Date:
Annex IIIA point	Information, test or study - circumstances in which required	Information, test or study provided Y/P/N	Justification provided L/N	Undertaking provided Date/N	Official use only Data Gap Y/N
11	Summary and evaluation of points 9 and 10, together with a detailed and critical assessment of the data to include -				
	* Predicted distribution and fate in the environment and the time courses involved				
	<ul> <li>* Non-target species at risk and extent of potential exposure</li> <li>* Short and long term risks for non-</li> </ul>	—		_	· · · · ·
· · · ·	target species, populations, communities and processes				
	* Risk of fish kills and fatalities in large vertebrates or terrestrial predators			<u> </u>	
	* Precautions necessary to avoid or minimize contamination of the environment and for the protection of non-target species	_			
	– always required				
	21				

.

Page 50 of 50

Active Substance(s): nformation, test or study - circumstances in which required	Information,	Applicant:		Date:
	test or study provided Y/P/N	Justification provided L/N	Undertaking provided Date/N	Official use only Data Gap
	1////		Date/IN	Y/N
Information on authorizations in other countries (see Initial Evaluation Form 1 - document D-2) - always required	_		_	
Information on established MRLs in other countries (see Initial Evaluation Form 1 - documents E-1 and E-2) - always required	_		_	<b></b>
Justified proposals for the classification and labelling of the preparation according to Directive 67/548/EEC and Directive 78/631/EEC				
<ul> <li>* Hazard symbol(s)</li> <li>* Indications of danger</li> <li>* Risk phrases</li> <li>* Safety phrases</li> </ul>	_ _ _			
- always required				*
Proposals for risk and safety phrases in accordance with Article 15 (1), (g) and (h) - always required				
Proposed label (see Initial Evaluation Form 1 - document C) - always required	_		_	
Specimens of proposed packaging - required where application is being made for the auhorization of plant protection product	_		<u> </u>	
]	other countries (see Initial Evaluation Form 1 - document D-2) - always required Information on established MRLs in other countries (see Initial Evaluation Form 1 - documents E-1 and E-2) - always required Justified proposals for the classification and labelling of the preparation according to Directive 67/548/EEC and Directive 78/631/EEC * Hazard symbol(s) * Indications of danger * Risk phrases * Safety phrases - always required Proposals for risk and safety phrases in accordance with Article 15 (1), (g) and (h) - always required Proposed label (see Initial Evaluation Form 1 - document C) - always required Specimens of proposed packaging - required where application is being made for	other countries (see Initial	other countries (see Initial	other countries (see Initial

.

í

I

Appendix 11	Forms for use in checking dossiers for completeness	Part 5	Evaluation Form 5 <i>Tier 1</i> Quality	Checks
Part 5	Evaluation Form 5 - for use in checking that the <i>Tier I</i>		Active Substance Applicant:	
	quality checks for individual tests and studies are of acceptable quality ¹⁸		Date:	
Test or	Description of the requirement			Provided
Study Point				
1.1	The Annex II or Annex III point addressed			
1.2	A descriptive title of the type of test or study			_
2	Reference point (location) of the report in the Annex point)	dossier (e	.g. volume, section and	
3.1	The names of the authors			
3.2	The title of the report			
3.3	The owner of the test or study report			_
3.4	An indication as to whether it is a published o	or unpubli	shed report	<u> </u>
3.5	The report number			<del></del> .
3.6	The date of the report			_
1.1	The name and address of the testing facility			
1.2	The laboratory report/project number			
5.1	The dates of commencement and completion of	of experim	ental work	
5.2	A statement of the objectives of the test or stud	ły		
.1	The identity of the test substance or material ( degree of purity)	ISO comr	non name, batch number and	
.2	An explicit reference to the relevant specificat or material	ion of con	nposition of the test substance	
5.3	Where available, data relevant to the storage s	tability of	the test substance or material	
	[#] Y = yes; N =	= no		

¹⁸ Relevant for tests and studies for which the test methods used were not those currently specified (e.g. certain older studies)

Page	2.	of	3

Part 5	.Evaluation	Form 5 7	'ier I (	<b>Juality</b>	Checks
--------	-------------	----------	----------	----------------	--------

<u> </u>	for completeness		 	
Active Substance:	Υ.	Applicant:	Date:	
Test or Study Title:			Annex Point:	

Forms for use in checking dossiers

Appendix 11

Test or	Description of the requirement	Provided
Study Point		Y/N

6.4	Where relevant and available, data as to the stability of the test substance or material in the dosing vehicle	
6.5	Where relevant and available, data as to the homogeneity of the test substance or material in the dosing or testing vehicle	_
6.6	Where data relating to the stability or homogeneity of the test substance is not available ( $e.g.$ certain older studies), a justification of the scientific validity of the study	
6.7	Where relevant, information as to the physical form of the test substance or material	
6.8	Full details of the composition of any dosing vehicles or solvents used	
7.1	The identity of the test method used	
7.2	Where not a method specified in Annex II, or Annex III, a reasoned justification for the choice of method used in terms of its scientific validity and comparability with the method specified in Annex II or Annex III	
7.3	On request, a copy of the method - full details of methods used which are unlikely to be accessible to competent authority of the Member State to which the dossier is submitted, should be attached to the study or test report	
7.4	Where test guidelines provide choice as to the method to be used, a reasoned justification for the choice made	
7.5	Where deviations from the test guidelines specified, or from other methods used, are employed, a description of and reasoned justification for the deviations	
8.1	Where relevant, an indication as to whether, or not, the test or study has been conducted by a laboratory certified as to its competence to conduct the test or study in compliance with the principles of GLP	
8.2	Where relevant, the certifying authority	
8.3	Where applicable, an indication as to whether, or not, the principles of GLP have been complied with	
8.4	Where relevant, a justification for non compliance with the principles of GLP	-

Page 3 of 3

b

Appendix 11	Forms for use in checking dossiers for completeness	Part 5	Evaluation Form 5 <i>Tier 1</i> Quality	Checks
Active Substan	ce: A	pplicant:	Date:	
Test or Study	Title:		Annex Point	:
Test or Study Point	Description of the requirement		·····	Provided
· · · · · ·	,			Y/N
9.1	Where relevant, a clear statement that the introduction to Annex III have been composed (GEP)			_
9.2	Where the requirements of points 2.2 and whether conducted by an official or an of organization			_
9.3	Where relevant, a justification for non co 2.2 and 2.3 of the introduction to Annex	-	the requirements of points	
10	A description of the test system			_
11	The identity of any statistical and other to interpretation, together with adequate doo the use of the technique selected where no	cumentation th	ereof and a justification for	_
12.1	Where reference to published papers is m individual test and study reports, the bibli			
12.2	On request, copies of the papers concerned	d	,	
13	Where reference to unpublished data is mindividual test and study reports ( $e.g.$ hist animals) a summary of such data			_

Report of acceptable quality	🛛 Yes	I No	
Comments:			
	·		

•.

.

- 312 -

1

ix 11 Part 6 Listing of the test guidelines specified and the requirements relating to compliance with GLP and GEP for individual Annex IIA tests and studies

# Part 6 Listing of the test guidelines specified and the requirements relating to compliance with GLP and GEP for individual Annex IIA tests and studies ¹⁹

Annex IIA point	Description of the test or study	Guideline specified ²⁰	Choice of method provided by guideline	GLP or GEP applicable
		,		
1.11	Analytical profile of batches			GLP
2.1.1	Melting/Freezing temperature	EEC A.1	Yes	GLP
2.1.2	Boiling temperature	EEC A.2	Yes	GLP
2.1.3	Decomposition of sublimation temperature	EEC A.2	Yes	GLP
2.2	Relative density	EEC A.3	Yes	GLP
2.3.1	Vapour Pressure	EEC A.4	Yes	GLP
2.3.2	Volatility (Henry's law constant)			GLP
2.5	Spectra (UV/VIS, IR, NMR, MS), molecular extinction at relevant wavelengths			GLP
2.6 ′	Water solubility	EEC A.6	Yes	GLP
2.7	Solubility in organic solvents			
2.8	Partition coefficient	EEC A.8	Yes	GLP
2.9.1	Abiotic degradation hydrolysis as a function of pH	EEC C.7	No	GLP

¹⁹ For reference purposes in completing Evaluation Form 5

²⁰ OJ L 133, means Commission Directive 88/302/EEC, OJ No L 133 of 30 May 1988

Annex IIA point	Description of the test or study	Guideline specified	Choice of method provided by guideline	GLP or GEP applicable
2.9.2	Direct phototransformation in water	SETAC ²¹	NO	GLP
2.9.3	Quantum yield of direct phototransformation in water	SETAC ²¹	NO	GLP
2.9.4	Dissociation constants in water	OECD 112	Yes	GLP
2.10	Photochemical oxidative degradation			GLP
2.11.1	Flammability (solids)	EEC A.10	No	GLP
	Flammability (gases)	EEC A.11	No	GLP
	Flammability (contact with water)	EEC A.12	No	GLP
2.11.2	Auto-ignition temperature (liquids and gases)	EEC A.15	No	GLP
	Relative self-ignition temperature for solids	<b>EEC A.16</b>	No	GLP
	UN-Bowes-Cameron-Cage-Test (UN- Recommendations on the Transport of Dangerous Goods, Chapter 14)	No 14.3.4	No	GLP
2.12	Flash point - closed cup methods only	EEC A.9	Yes	GLP
2.13	Explosive properties	EEC A.14	No	GLP
2.14	Surface tension	EEC A.5	Yes	GLP
2.15	Oxidizing properties (solids)	EEC A.17	No	GLP
3.8.1	Pyrolytic behaviour of the active substance under controlled conditions at 800° C and the content of polyhalogenated dibenzo-p-dioxins in the products of pyrolysis			GLP

ix 11 Part 6 Listing of the test guidelines specified and the requirements relating to compliance with GLP and GEP for individual Annex IIA tests and studies

Appendix 11

²¹ Procedures for assessing the environmental fate and ecotoxicity of pesticides. SETAC-Europe, 1995. ISBN number 90-5607-002-9

È

**#** '

Annex IIA point	Description of the test or study	Guideline specified	Choice of method provided by guideline	GLP or GEP applicable
3.8.2	Effectiveness of methods other than controlled incineration for disposal of the active substance, contaminated packaging and contaminated materials		·	. •
5.1	Toxicokinetic studies -			
	* Single dose, oral route, in rats	OJ L 133 (p 51)	No	GLP
	* Second single dose, oral route, in rats	OJL 133 (p 51)	No	GLP
	* Repeated dose, oral route, in rats	OJ L 133 (p 51)	No	GLP
5.2.1	Acute toxicity (oral)	EEC B.1 or B.1 bis	Yes	GLP
5.2.2	Acute toxicity (dermal)	EEC B.3	No	GLP
5.2.3	Acute toxicity (inhalation)	EEC B.2	No	GLP
5.2.4	Acute toxicity (skin irritation)	EEC B.4	No	GLP
5.2.5	Acute toxicity (eye irritation)	EEC B.5	No	GLP
5.2.6	Skin sensitization	EEC B.6	Yes	GLP
5.3.1	Repeated dose (28 days) toxicity (oral)	EEC B.7	No	GLP
5.3.2	Sub-chronic oral toxicity test: 90-day repeated oral dose using rodent species	OJ L 133 (p 8)	No	GLP
	Sub-chronic oral toxicity test: 90-day repeated oral dose using non-rodent species	OJ L 133 (p 12)	No	GLP
	Sub-chronic oral toxicity test: 12 month repeated oral dose using non-rodent species			GLP

#### Appendix 11

...

•

•

Annex IIA point	Description of the test or study	Guideline specified	Choice of method provided by guideline	GLP or GEP applicable
5.3.3	Repeated dose (28-days) toxicity (inhalation)	EEC B.8	No	GLP
	Sub-chronic inhalation toxicity test: 90-day repeated inhalation dose study using rodent species	OJ L 133 (p 20)	No	GLP
	Repeated dose (28-days) toxicity (dermal)	EEC B.9	No	GLP
	Sub-chronic dermal toxicity test: 90-day repeated dermal dose study using rodent species	OJ L 133 (p 16)	No	GLP
5.4.1	Mutagenicity (Salmonella Typhimurium - reverse mutation assay)	EEC B.14	No	GLP
	Mutagenicity (in vitro - mammalian cytogenetic test)	EEC B.10	No	GLP
	In vitro mammalian cell gene mutation test	OJ L 133 (p 61)	No	GLP
5.4.2	Mutagenicity (micronucleus test)	EEC B.12	No	GLP
	Mouse spot test	OJ L 133 (p 82)	No	GLP
	Mutagenicity ( <i>in vivo</i> mammalian bone-marrow cytogenetic test, chromosomal analysis)	EEC B.11	No	GLP
5.4.3	Rodent dominant lethal test	OJ L 133 (p 76)	No	GLP
	In vivo mammalian germ cell cytogenetics	OJ L 133 (p 79)	No	GLP
,	Mouse heritable translocation	OJ L 133 (p 85)	No	GLP
5.5	Chronic toxicity test	OJ L 133 (p 27)	No	GLP
	Carcinogenicity test	(p 27) OJ L 133 (p 32)	No	GLP
	Combined chronic toxicity/carcinogenicity test	OJ L 133 (p 37)	No	GLP
	Mechanistic studies	ውንብ		GLP

#### Appendix 11

Annex IIA point	Description of the test or study	Guideline specified	Choice of method provided by guideline	GLP or GEP applicable
5.6.1	Two-generation reproductive toxicity test	OJ L 133	No	GLP
	Separate male and female reproductive toxicity tests	(p 47)		GLP
	Three segment design studies			GLP
	Dominant lethal assay for male fertility			GLP
	Cross-matings of treated males with untreated females and vice versa			GLP
	Effect on spermatogenesis		-	GLP
	Effects on oogenesis			GLP
	Sperm motility, mobility and morphology			GLP
	Investigation of hormonal activity		• .	GLP
5.6.2	Teratogenicity test - rodent and non-rodent	OJ L 133 (p 24)	No	GLP
5.7	Acute delayed neurotoxicity of organophosphorous substances	OECD 418	No	GLP
5.8.1	Toxicity studies on metabolites			GLP
5.8.2	Supplementary studies on the active substance		•	GLP
6.1	Metabolism, distribution and expression of residues in plants	Commission Guidelines ²²		GLP
6.2	Metabolism, distribution and expression of residues in livestock	Commission Guidelines ²²		GLP

²² Commission document 1607/VI/97 - rev 1 of 22 July 1997, Guidelines for the generation of data concerning residues as provided in Annex II part A, section 6 and Annex III, part A, section 8 of Directive 91/414/EEC concerning the placing of plant protection products on the market

<b></b>			Chains of	CIDer
Annex IIA point	Description of the test or study	Guideline specified	Choice of method provided by guideline	GLP or GEP applicable
L				
6.3	Residue trials (supervised field trials)	Commission Guidelines ²²		GLP
6.4	Livestock feeding studies	Commission Guidelines ²²		GLP
6.5.1	Effects of industrial processing and/or household preparation (representative processing situations) on the nature of the residue	Commission Guidelines ²²		GLP
6.5.2	Effects of industrial processing and/or household preparation on residue levels	Commission Guidelines ²²		GLP
6.6	Estimates of residues in succeeding crops	Commission Guidelines ²²		
	Residue trials in succeeding crops	Commission Guidelines ²²		GLP
6.9	Estimation of potential and actual exposure through the diet and other means	WHO Guidelines ²³		
7.1.1.1.1	Aerobic degradation (route) in soil	SETAC ²¹	No	GLP
7.1.1.1.2	Anaerobic degradation (route) in soil	SETAC ²¹	No	GLP
	Soil photolysis	SETAC ²¹		
7.1.1.2.1	Aerobic degradation (rate) in soil	SETAC ²¹	No	GLP
	Anaerobic degradation (rate) in soil	SETAC ²¹		GLP
7.1.1.2.2	Soil (field) dissipation studies	SETAC ²¹	No	GLP
	Soil (field) residue studies	SETAC ²¹	No	GLP

### Appendix 11 Part 6 Listing of the test guidelines specified and the requirements relating to compliance with GLP and GEP for individual Annex IIA tests and studies

²³ Guidelines for predicting dietary intake of pesticide residues, WHO, 1989;

Soil (field) accumulation studies

No

GLP

Application of risk analysis to food standards issues, Report of the Joint FAO/WHO Expert Consultation, Geneva, Switzerland, 13-17 March 1995 (WHO/FNU/FOS/95.3);

Recommendations for the revision of the guidelines for predicting dietary intake of pesticide residues, Report of a FAO/WHO Consultation, 1995 (WHO/FNU/FOS/95.11)

ł

◀

Annex IIA point	Description of the test or study	Guideline specified	Choice of method provided by guideline	GLP or GEP applicable
7.1.2	Adsorption/desorption	OECD 106	No	GLP
7.1.3.1	Column leaching studies	SETAC ²¹	Yes	GLP
7.1.3.2	Aged residue column leaching studies	SETAC ²¹	No	GLP
7.1.3.3	Lysimeter studies	SETAC ²¹	Yes	GLP
	Field leaching studies	SETAC ²¹	Yes	GLP
7.2.1.1	Abiotic degradation hydrolysis as a function of pH	EEC C.7	No	GLP
7.2.1.2	Direct phototransformation in water	SETAC ²¹	No	GLP
	Quantum yield of direct phototransformation in water	SETAC ²¹	No	GLP
7.2.1.3.1	Biodegradation: determination of "ready" biodegradability	EEC C.4	Yes	GLP
7.2.1.3.2	Water/sediment study	SETAC ²¹	No	GLP
7.2.1.4	Degradation in the saturated zone			GLP
8.1.1	Avian acute oral toxicity test	SETAC ²¹	No	GLP
8.1.2	Avian dietary toxicity (5-day) test	OECD 205	No	GLP
8.1.3	Avian subchronic and reproductive toxicity test	<b>OECD 206</b>	No	GLP
8.2.1	Acute toxicity for fish	EEC C.1	No	GLP
8.2.2.1	Chronic (28-day) toxicity to juvenile fish			GLP
8.2.2.2	Fish early life stage toxicity test	OECD 210	No	GLP
8.2.2.3	Fish life cycle test			GLP
8.2.3	Bioaccumulation: flow through fish test	OECD 305E	No	GLP

Annex IIA point	Description of the test or study	Guideline specified	Choice of method provided by guideline	GLP or GEP applicable
8.2.4	Acute toxicity for Daphnia	EEC C.2	No	GLP
	Acute toxicity for aquatic insects			GLP
	Acute toxicity for aquatic crustaceans			GLP
	Acute toxicity for aquatic gastropod molluscs			GLP
8.2.5	Daphnia sp. reproduction test - 21 day	OECD 202	No	GLP
	Aquatic insect chronic toxicity/reproduction test	Part II		GLP
	Aquatic gastropod mollusc chronic toxicity/ reproduction test			GLP
8.2.6	Algal inhibition test	EEC C.3	No	GLP
8.2.7	Acute toxicity to sediment dwelling organisms			GLP
	Chronic toxicity to sediment dwelling organisms			GLP
8.2.8	Effects on aquatic plants			GLP
8.3.1.1	Honeybee acute oral toxicity test	EPPO 170	No	GEP-GLP ²
	Honeybee acute contact toxicity test	EPPO 170	No	GEP-GLP ²
8.3.1.2	Honeybee brood feeding test	ICPBR	No	GEP-GLP ²
8.3.2	Effects on non-target terrestrial arthropods using artificial substrates	SETAC- ESCORT		GEP-GLP ²
	Effects on non-target terrestrial arthropods in extended laboratory tests	SETAC- ESCORT		GEP-GLP ²
	Effects on non-target terrestrial arthropods in semi field tests	SETAC- ESCORT		GEP-GLP ²

²⁴ At the discretion of the Member State in which they are conducted, tests started on or before 31 December 1999, to be conducted in accordance with the principles of GEP, thereafter to be conducted in accordance with the principles of GLP

Ą

Annex IIA point	Description of the test or study	Guideline specified	Choice of method provided by guideline	GLP or GEP applicable
8.4.1	Earthworm, acute toxicity test	OJ L 133 (p 95)	No	GLP
8.4.2	Sublethal effects on earthworms	(1,10)		GLP
8.5	Impact on soil microbial activity	SETAC ²¹		GLP
	Rates of recovery following treatment	SETAC ²¹		GLP
8.6	Effects on other non-target organisms believed to be at risk			
8.7	Effects on biological methods for sewage treatment			GLP

. . .

.

· · ·

Å

Appendix 11

Part 7 Listing of the test guidelines specified and the requirements relating to compliance with GLP and GEP for individual Annex IIIA tests and studies

# Part 7 Listing of the test guidelines specified and the requirements relating to compliance with GLP and GEP for individual Annex IIIA tests and studies²⁵

Annex IIIA point	Description of the test or study	Guideline specified	Choice of method provided by guideline	GLP or GEP applicable
2.2.1	Explosive properties	EEC A.14	No	GLP
2.2.2	Oxidizing properties (solids)	EEC A.17	No	GLP
2.3	Flash point - closed cup methods only	EEC A.9	Yes	GLP
	Flammability (solids)	EEC A.10	No	GLP
	Flammability (gases)	EEC A.11	No	GLP
	Flammability (contact with water)	EEC A.12	No	GLP
	Auto-ignition temperature (liquids and gases)	EEC A.15	No	GLP
,	Relative self-ignition temperature for solids	EEC A.16	No	GLP
	UN-Bowes-Cameron-Cage-Test (UN- Recommendations on the Transport of Dangerous Goods, Chapter 14)	No 14.3.4	No	GLP
2.4.1	Free acidity or alkalinity	CIPAC MT 31	Yes	GLP
	Determination of pH values	CIPAC MT 75	Yes	GLP
2.4.2	Determination of pH values	CIPAC MT 75	Yes	GLP
2.5.1	Viscosity of liquids	OECD 114	Yes	GLP
2.5.2	Viscosity of non newtonian liquids		i	GLP
2.5.3	Surface tension	EEC A.5	Yes	GLP
2.6.1	Relative density	EEC A.3	Yes	GLP

²⁵ For reference purposes in completing Evaluation Form 5

Annex IIIA point	Description of the test or study	Guideline specified	Choice of method provided by guideline	GLP or GEP applicable
2.6.2	Bulk (tap) density	CIPAC MT 33, 159 or 169	Yes	
2.7.1	Accelerated storage tests by heating	CIPAC MT	Yes	GLP ²⁶
	Minimum content after heat stability testing	46		GLP ²⁶
2.7.2	Low temperature stability	CIPAC MT 39, 48, 51 or 54	Yes	. (
2.7.3	Shelf life following storage at ambient temperature	GIFAP Method ²⁷		,
2.8.1	Wettability of dispersible powders	CIPAC MT 53.3	Yes	
2.8.2	Persistent foaming	CIPAC MT 47	Yes	
2.8.3	Suspensibility	CIPAC MT 15, 161 or 168	Yes	
	Spontaneity of dispersion	CIPAC MT 160 or 174	Yes	
2.8.4	Dilution stability	CIPAC MT 41	No	,
2.8.5	Dry sieve test	CIPAC MT 59.1	No	
	Wet sieve test	CIPAC MT 59.3 or 167	Yes	
2.8.6.1	Particle size distribution	OECD 110	Yes	GLP
	Nominal size range of granules	CIPAC MT 58 3 or 170	Yes	GLP

#### Listing of the test guidelines specified and the requirements relating to compliance with GLP and GEP for individual Annex IIIA tests and studies Part 7

- 324 -

²⁶ GLP required only if on the basis of theoretical considerations, hazardous compounds may be formed during storage

²⁷ GIFAP Monograph No. 17

Appendix 11

I

	i			
Annex IIIA point	Description of the test or study	Guideline specified	Choice of method provided by guideline	GLP or GEP applicable
2.8.6.2	Dust content	CIPAC MT 171	Yes	GLP
	Particle size distribution	OECD 1/10	Yes	GLP
2.8.6.3	Friability and attrition characteristics of granules			
2.8.7.1	Emulsion characteristics of emulsifiable concentrates	CIPAC MT 36	Yes	
	Stability of diluted emulsions	CIPAC MT	No	·
2.8.7.2	Stability of dilute emulsions	CIPAC MT 20 or 173	Yes	
2.8.8.1	Flowability of granules	CIPAC MT 172	No	
2.8.8.2	Pourability (including rinsed residue) of suspensions	CIPAC MT 148	No	
2.8.8.3	Dustability after accelerated storage	CIPAC MT 34	No	
2.9.1	Physical compatibility of tank mixes			
2.9.2	Chemical compatibility of tank mixes			
2.10	Distribution on seeds	CIPAC MT 175		
	Adherence to seeds	110		
4.1.2	Drop test for packaging	ADR 3552	Yes	
	Leakproofness test	ADR 3553 or 3560	Yes	
	Internal pressure (hydraulic) test	ADR 3554	No	
	Stacking test	ADR 3555	No	
	Supplementary permeability test for drums and jerricans	ADR 3556	No	
	Approval of combination packagings	ADR 3558	Yes	
	Child resistant packaging - testing procedures for re-closable packages	ISO 8317	Yes	

Annex IIIA point	Description of the test or study	Guideline specified	Choice of method provided by guideline	GLP or GEP applicable
4.1.3	Resistance of the packaging material to its contents	GIFAP Method ²⁷	No	
4.2	Effectiveness of cleaning procedures for application equipment and protective clothing			
4.4	Effectiveness of protective clothing and equipment under realistic conditions of use			
	Toxicity of fire effluents	ISO TR 9122	Yes	
4.6.1	Evaluation of products of neutralization (small quantities)		1	
	Evaluation of products of neutralization (large quantities)			
4.6.2	Pyrolytic behaviour of the active substance under controlled conditions at 800° C and the content of polyhalogenated dibenzo-p-dioxins in the products of pyrolysis			GLP
4.6.3	Effectiveness of methods other than controlled incineration for disposal of plant protection products, contaminated packaging and contaminated materials			
7.1.1	Acute toxicity (oral)	EEC B.1 or B.1 bis	Yes	GLP
7.1.2	Acute toxicity (dermal)	EEC B.3	No	GLP
7.1.3	Acute toxicity (inhalation)	EEC B.2	No	GLP
7.1.4	Acute toxicity (skin irritation)	EEC B.4	No	GLP
7.1.5	Acute toxicity (eye irritation)	EEC B.5	No	GLP
7.1.6	Skin sensitization	EEC B.6	Yes	GLP

## Appendix 11 Part 7 Listing of the test guidelines specified and the requirements relating to compliance with GLP and GEP for individual Annex IIIA tests and studies

4

þ

Annex IIIA point	Description of the test or study	Guideline specified	Choice of method provided by guideline	GLP or GEP applicable
7.1.7	Acute toxicity (oral)	EEC B.1 or B.1 bis	Yes	GLP
	Acute toxicity (dermal)	EEC B.3	No	GLP
	Acute toxicity (inhalation)	EEC B.2	No	GLP
	Acute toxicity (skin irritation)	EEC B.4	No	GLP
	Acute toxicity (eye irritation)	EEC B.5	No	GLP
	Skin sensitization	EEC B.6	Yes	GLP
7.2.1.1	Estimates of operator exposure			
7.2.1.2	Measurement of operator exposure	Directive 88/642/EEC ²⁸		GLP
7.2.2	Estimate of bystander exposure			
	Measurement of bystander exposure			GLP
7.2.3.1	Estimates of worker exposure			
7.2.3.2	Measurement of worker exposure			GLP
7.3	Dermal absorption, in vivo in the rat		· .	GLP
	Comparative dermal absorption, in vitro using rat and human skin			GLP

### Appendix 11 Part 7 Listing of the test guidelines specified and the requirements relating to compliance with GLP and GEP for individual Annex IIIA tests and studies

7.4 Toxicological data for each formulant

²⁸ In so far as inhalation exposure is concerned, measuring procedures used must either comply with the reference method in the Annex to Council Directive 88/642/EEC of 16 December 1988, amending Directive 80/1107/EEC on the protection of workers from the risks related to exposure to chemical, physical and biological agents at work, OJ No L 336, 24 December 1988, p 74, or be a method yielding equivalent results

Appendix 11

Part 7 Listing of the test guidelines specified and the requirements relating to compliance with GLP and GEP for individual Annex IIIA tests and studies

Annex IIIA point	Description of the test or study	Guideline specified	Choice of method provided by guideline	GLP or GEP applicable
8.1	Supplementary studies on metabolism, distribution, and expression of residues in plants and livestock	Commission Guidelines ²⁹		GLP
8.2	Supplementary residue trials (supervised field trials)	Commission Guidelines ²⁹		GLP
8.3	Supplementary livestock feeding studies	Commission Guidelines ²⁹		GLP
8.4	Supplementary studies on the effects of industrial processing and/or household preparation (balance studies)	Commission Guidelines ²⁹		GLP
8.5	Supplementary residue trials in succeeding crops	Commission Guidelines ²⁹		GLP
8.8	Estimation of the potential and actual exposure through diet and other means	WHO Guidelines ³⁰	,	

- 328 -

²⁹ Commission document 1607/VI/97 - rev 1 of 22 July 1997, Guidelines for the generation of data concerning residues as provided in Annex II part A, section 6 and Annex III, part A, section 8 of Directive 91/414/EEC concerning the placing of plant protection products on the market

³⁰ Guidelines for predicting dietary intake of pesticide residues, WHO, 1989;

Application of risk analysis to food standards issues, Report of the Joint FAO/WHO Expert Consultation, Geneva, Switzerland, 13-17 March 1995 (WHO/FNU/FOS/95.3);

Recommendations for the revision of the guidelines for predicting dietary intake of pesticide residues, Report of a FAO/WHO Consultation, 1995 (WHO/FNU/FOS/95.11)

١,

·,				
Annex IIIA point	Description of the test or study	Guideline specified	Choice of method provided by guideline	GLP or GEP applicable
9:1.1.1	Aerobic degradation (rate) in soil	SETAC ³¹	No	GLP
	Anaerobic degradation (rate) in soil	SETAC 31	No	GLP
9.1.1.2	Soil (field) dissipation studies	SETAC 31	No	GLP
	Soil (field) residue studies	SETAC 31	No	GLP
	Soil (field) accumulation studies	SETAC 32	No	GLP
9.1.2.1	Column leaching studies	SETAC ³¹	Yes	GLP
9.1.2.2	Lysimeter studies	SETAC ³¹	Yes	GLP
	Field leaching studies	SETAC 31	Yes	GLP
9.1.3	Predicted environmental concentrations in soil (PEC _s )			
9.2.1	Predicted environmental concentrations in ground water (PEC _{gw} )			
	Additional field testing			GLP
9.2.2	Impact on water treatment procedures			GLP
9.2.3	Predicted environmental concentrations in surface water ( $PEC_{sw}$ )			
ſ	Additional field testing			GLP
9.3	Fate and behaviour in air			GLP

# Appendix 11 Part 7 Listing of the test guidelines specified and the requirements relating to compliance with GLP and GEP for individual Annex IIIA tests and studies

³¹ Procedures for assessing the environmental fate and ecotoxicity of pesticides. SETAC-Europe, 1995. ISBN number 90-5607-002-9

Annex IIIA point	Description of the test or study	Guideline specified	Choice of method provided by guideline	GLP or GEP applicable
10.1	Acute toxicity exposure ratio (TER $_{A}$ ) for birds			
	Short-term toxicity exposure ratio (TER _{st} ) for birds			
10.1.1	Avian acute oral toxicity	SETAC ³¹	No	GLP
10.1.2	Supervised cage trials			GLP
	Supervised field trials			GLP
10.1.3	Avian palatability test			GLP
0.1.4	Effects of secondary poisoning			GLP
10.2	Acute toxicity exposure ratio (TER _A ) for fish, Daphnia, aquatic insect species, aquatic crustacean species and gastropod mollusc species			
	Long-term toxicity exposure ratio (TER _{LT} ) for fish, Daphnia, aquatic insect species, aquatic crustacean species, gastropod mollusc species and algae			
10.2.1	Acute toxicity for fish	EEC C.1	No	GLP
	Acute toxicity for Daphnia	EEC C.2	No	GLP
	Algal inhibition test	EEC C.3	No	GLP
0.2.2	Microcosm or mesocosm study	SETAC- Huntingdon & EWOFT	Yes	GLP
0.2.3	Residue data in fish	SETAC- Huntingdon & EWOFT	Yes	GLP

Appendix 11 Part 7 Listing of the test guidelines specified and the requirements relating to compliance with GLP and GEP for individual Annex IIIA tests and studies

ч,

Z

#### Choice of GLP or Annex IIIA Description of the test or study Guideline method GEP specified point provided by applicable guideline 10.2.4 Chronic (28-day) toxicity to juvenile fish GLP Fish early life stage toxicity test **OECD 210** No GLP Fish life cycle test GLP Daphnia sp. reproduction test - 21 day **OECD 202** GLP No Part II Aquatic insect chronic toxicity/reproduction test GLP Aquatic gastropod mollusc chronic toxicity/ GLP reproduction test 10.3 Acute toxicity exposure ratio (TER_A) for terrestrial vertebrates other than birds Short-term toxicity exposure ratio (TERst) for terrestrial vertebrates other than birds Long-term toxicity exposure ratio (TER_{LT}) for terrestrial vertebrates other than birds Acute oral toxicity GLP Supervised cage trials GLP Supervised field trials GLP Palatability test for terrestrial vertebrates other than birds GLP Effects of secondary poisoning GLP 10.4 Hazard Quotient for bees - oral exposure (Q_{Ho})

Appendix 11 Part 7 Listing of the test guidelines specified and the requirements relating to compliance with GLP and GEP for individual Annex IIIA tests and studies

Hazard Quotient for bees - contact exposure  $(Q_{HC})$ 


Annex IIIA point	Description of the test or study	Guideline specified	Choice of method provided by guideline	GLP or GEP applicable
10.4.1	Bee acute oral toxicity test	EPPO 170	No	GEP-GLP 32
	Bee acute contact toxicity test	EPPO 170	No	GEP-GLP 32
10.4.2	Bee residue test			GEP-GLP 32
10.4.3	Bee cage tests	EPPO 170	No	GEP-GLP 32
10.4.4	Bee field tests	EPPO 170	No	GEP-GLP 32
	Investigation of special effects			GEP-GLP 32
10.4.5	Bee tunnel tests	EPPO 170	No	GEP-GLP 32
10.5.1	Effects on non-target terrestrial arthropods using artificial substrates	SETAC- ESCORT		GEP-GLP ³²
	Effects on non-target terrestrial arthropods in extended laboratory tests	SETAC- ESCORT		GEP-GLP ³² GEP-GLP ³³
	Effects on non-target terrestrial arthropods in semi field tests	SETAC- ESCORT		
10.5.2	Effects on non-target beneficial arthropods in field tests	SETAC- ESCORT		GEP-GLP 32
10.6.1	Acute toxicity exposure ratio (TER _A ) for earthworms			
	Long term toxicity exposure ratio (TER _{LT} ) for earthworms			
10.6.1.1	Earthworm acute toxicity test	OECD 207	No	GLP
10.6.1.2	Sublethal effects on earthworms			GLP

### Appendix 11 Part 7 Listing of the test guidelines specified and the requirements relating to compliance with GLP and GEP for individual Annex IIIA tests and studies

K,

 $^{^{32}}$  At the discretion of the Member State in which they are conducted, tests started on or before 31 December 1999, to be conducted in accordance with the principles of GEP, thereafter to be conducted in accordance with the principles of GLP

#### Choice of GLP or Annex IIIA Description of the test or study Guideline method GEP specified provided by applicable point guideline 10.6.1.3 Effects on earthworms in field tests GLP Residue content of earthworms GLP 10.6.2 Effects on other soil non-target macro-organisms GLP Effect on organic matter breakdown GLP 10.7.1 Laboratory test to investigate impact on soil SETAC ³¹ No GLP microbial activity Further laboratory testing to investigate impact on 10.7.2 GLP soil microbial activity Glasshouse testing to investigate impact on soil GLP microbial activity Field testing to investigate impact on soil microbial GLP · activity



.

· · · · ·