

OFFICE FOR OFFICIAL PUBLICATIONS
OF THE EUROPEAN COMMUNITIES

FOURTEENTH ANNUAL MANAGEMENT REPORT 1982





FOURTEENTH ANNUAL MANAGEMENT REPORT 1982 OFFICE FOR OFFICIAL PUBLICATIONS OF THE EUROPEAN COMMUNITIES

CONTENTS

	page
ntroduction	5
I — Publications issued by the Office	7
Official Journal	9
— Publications other than the Official Journal	16
$II-Generalsalespolicyandtheresultsobtained,breakdownofsalesrevenuebyinstitution\ldots$	21
III — Activities of the internal services of the Publications Office	27
Accounts office	29
— General and technical services	39
IV — The printing market and the geographical spread of contracts with outside firms	45
V — Staff of the Office and personnel questions	49
VI — Report on the application of the current provisions relating to medium and long-term translations	57

.

INTRODUCTION

This Management Report, drawn up by the Management Committee pursuant to Article 4 of the Decision establishing the Office for Official Publications of the European Communities, provides the institutions with an account of the Office's activities over the financial year 1982.

The members of the Management Committee in the year under review were:

- Mr H. J. OPITZ, Secretary-General of the European Parliament;
- Mr N. ERSBØLL, Secretary-General of the Council;
- Mr E. NOËL, Secretary-General of the Commission and Mr J. C. MOREL, Director-General for Personnel and Administration of the Commission;
- Mr A. VAN HOUTTE, Registrar of the Court of Justice, and Mr P. E. HEIM, his successor since February.
- Mr R. LOUET, Secretary-General of the Economic and Social Committee;
- Sir Norman PRICE, Member of the Court of Auditors, who was Chairman of the Management Committee for the financial year 1982.

It was not possible for the Management Committee to hold its meeting of members until 18 January 1983. Two meetings of alternates were held, on 18 March and 21 October 1982. In addition, 16 written procedures were submitted to the Management Committee in the course of the financial year.

Four further meetings of alternates were held, as follows:

- 9 February 1982, on computerization of the budget;
- 9 June and 30 November 1982, on the draft reply to the parliamentary resolution on publication, printing and document reproduction practices;
- 22 November 1982 of the 'new publishing technologies' working group.

ì

CHAPTER I

PUBLICATIONS ISSUED BY THE OFFICE

Official Journal

Publications other than the Official Journal

OFFICIAL JOURNAL

A. INTRODUCTION

(1) The trend of previous years was repeated in 1982 and the number of pages printed showed a very uneven spread over the year (for example, the total pages printed in the months of September and December were respectively 11 900 and 28 984).

Taken together with this highly seasonal rate of production and its distinct peaks, the virtual total absence of planning and the constant fall-off in copy quality all too frequently put the Official Journal service in an intolerable position.

In order to respect the frequently very short publication deadlines it would therefore be highly desirable if all author departments showed greater discipline, if only by ensuring that manuscripts as submitted can be used directly by the printers and that the Office is given sufficient advance warning of the documents it will be called upon to publish and given time to take suitable preparatory steps.

Although Community policy evidently has its vicissitudes which no work programme will ever be able to smooth out entirely, it still remains true that recent experience has shown that greater cooperation would frequently have been all that was needed to alleviate considerably the burden on the department and consequently to shorten publication deadlines.

(2) In addition, representatives of the institutions using the Official Journal took note at the Management Committee meeting of the wish expressed by the Council in the 1982 budget procedure that a study should be undertaken of means of containing the size and cost of the Official Journal.

In May 1982 a memorandum was therefore forwarded to the budgetary authorities.

The action proposed in that memorandum has already been begun, particularly that relating to computerization of the S series of the Official Journal and customs tariff documents (see pages 11 and 12). It should also be noted that the number of Official Journal pages per language has now remained steady for three years.

- (3) To enable work to be better coordinated the section responsible for indexes and the Register has since 1 November 1982 been brought under the 'New Technology' Department (formerly the New Developments Department).
- (4) Finally, the parallel production of language versions set problems in 1982. In the absence of translations several numbers of the Official Journal failed to appear in Greek: in the main these were numbers containing parliamentary written questions and their replies. The situation had still not returned to normal by the end of the year.

B. OUTPUT OF THE OFFICIAL JOURNAL

(1) The overall picture

As far as output of the Official Journal itself is concerned, the picture may be summarized as follows:

(a) Number of pages per language

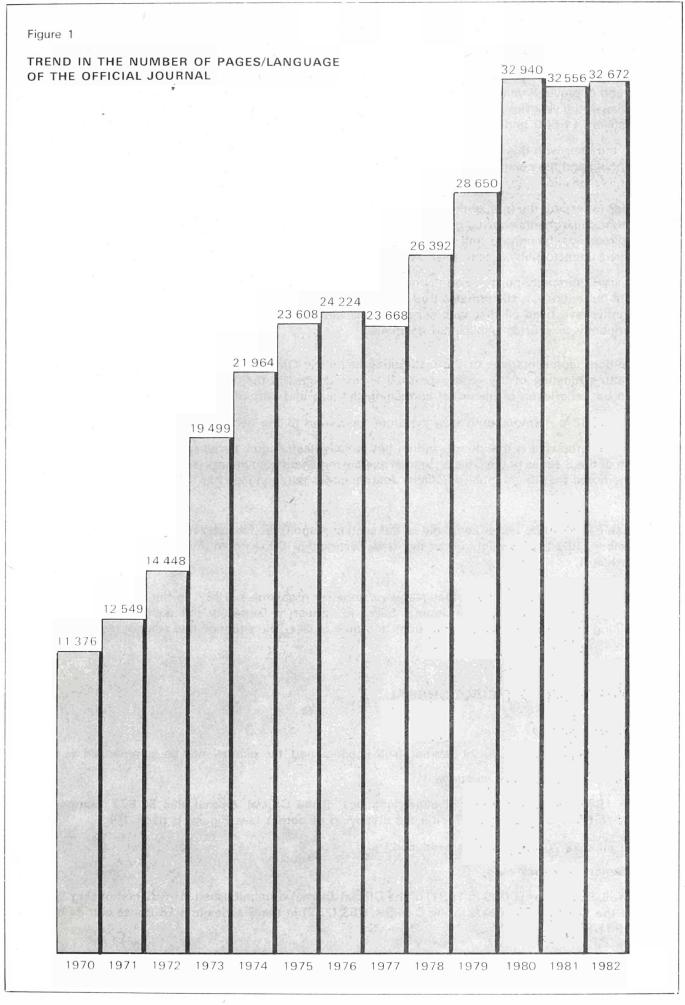
In 1982 the total number of pages/language of the Official Journal was 32 672, compared with 32 556 in 1981, thus confirming the steadying of output (see Figure 1, page 10).

In all, 228 700 pages were produced.1

(b) Number of issues

In all, 988 issues (1 009 in 1981) of the Official Journal were published in 1982 comprising 373 (383) in the L series, 344 (341) in the C series, 253 (252) in the S series and 18 issues carried over from 1981/82.

^{1 846} pages/language related to specimen notices and indexes (1 480), notices and communications relating to the European Development Fund and ECU exchange rates (285), together with notices of contracts whose publication is not obligatory pursuant to Community acts (81).



(c) S series

The 253 numbers of the S series published in 1982 totalled 7 244 pages per language (7 256 in 1981), including 5 398 pages of invitations to tender (3 048 for public works, 1 272 for supplies and 1 078 for GATT procurement contracts).¹

The breakdown by country of public works, supplies and GATT notices of invitation to tender is shown in the following table.

Table 1

Breakdown by country of invitations to tender published in 1982

		В	DK	D	GR	F	IRL	I	L	NL	UK	Total .
Public		349	48	670	24	627	87	133	11	137	962	3 048
Supplie		63	29	243	3	382	14	218	-	78	242	1 272
GATT		28	36	200	—	230	16	61	3	83	421	1 078
Total	1982	440	113	1 113	27	1 239	117	412	14	298	1 625	5 398
	1981	519	94	998	28	1 164	60	1 031	23	290	1 226	5 433

Since 1981 this series of the Official Journal has, as mentioned on page 9, been the subject of preparatory work for the installation of computer-aided editorial techniques which will lead to a significant saving in composition costs.

In addition the TED data base (Tenders Electronic Daily) on which the S supplement is available, was opened to the public at the Frankfurt Book Fair on 7 October 1982 (see page 47).

(d) Print run

Taking all languages together, in 1982 the total print run of the Official Journal exceeded 19 million copies.

(2) Indexes to the Official Journal and Register of current Community legal instruments

(a) Indexes to the Official Journal

Publication deadlines were reduced during the year in comparison with the previous year. Despite the fact that their compiling is not yet automated, the monthly indexes (Volume 1) were published regularly within about two months of publication of the last number of the Official Journal in the month concerned.

In 1981 only the first months' indexes could be published for the Greek version. In 1982, however, indexes to the last eight months of 1981 and the first six months of 1982 were published.

The monthly methodological tables (Volume 2) were published regularly one month after the publication of the last number of the Official Journal for the month concerned, including those for the Greek version.

The annual tables (Volumes 1 and 2) for 1981 were published between April and June, except for the Greek version, which appeared in August. Some 15 000 pages of monthly and annual tables (Volumes 1 and 2) were published:

Annual tables

8 110 pages

all languages

Monthly tables

6 784 pages

In order to meet the wish expressed by the Management Committee at its meeting of 18 March 1982, short-term provisions were made which led to reductions in the number of tables, and consequently in the costs of production, by use of typographical changes. In 1983 computer technology should lead to further reductions in the cost of production by the re-use of basic composed text for a large part of the methodological tables.

^{1 846} pages/language related to specimen notices and indexes (1 480), notices and communications relating to the European Development Fund and ECU exchange rates (285), together with notices of contracts whose publication is not obligatory pursuant to Community acts (81).

(b) Register of current Community legal instruments

The second edition of the Register was published in February/March 1982. Volume 1 totalled 652 pages/language; Volume 2 contained 88 pages/language.

Programming and composition of Volumes 1 and 2 of the third edition were completed by the end of October 1982. Printing took place in November and December 1982. Volume 1 contains 570 pages, Volume 2 from 128 to 131 pages according to language version. Delivery took place between December 1982 and January 1983 according to language. Work is being done to speed up even more the publication of subsequent editions.

(3) Publication of budget documents

In addition to the general budget of the European Communities published in the Official Journal by the Parliament, the Office is responsible for the Commission's first draft and for the Council's draft of the budget, as well as any estimates of income and expenditure required by institutions.

The Official Journal department takes responsibility for these documents so as to build up an uninterrupted sequence of successive amendments from the recorded text of the current year's general budget to that of the general budget being drawn up; it is thus able to publish the latter as quickly as possible after the President of the Parliament has recorded its final adoption.

(4) Publication of tariff documentation

The Office is responsible for the working documents of the Commission's Customs Union Service relating to transposition of the Common Customs Tariff and the nomenclature of goods for the external trade statistics of the Community and statistics of trade between Member States (Nimexe) in the harmonized system of codifying and designating goods.

The Office has, in cooperation with a subcontracting printer, set up a text processing system which allows both the real time monitoring of text preparation in its various stages and the establishment of a data base from which the new Common Customs Tariff and Nimexe, once transposed, can be extracted for fully automatic publication in the Official Journal.

Expenditure for this purpose in 1982 totalled 271 143.86 ECU, which may be regarded in effect as an advance payment on programming and initial data capture costs.

Table 2
Invoicing of costs of the Official Journal – 1982

Institution	Pages	Printing costs	Transport costs	Cost of Office services	Total (ECU)
European Parliament	30 808	2 426 478.35	6 122.95	374 317.00	2 806 918.30
Council	23 489	1 981 199.37	3 973.00	285 392.00	2 270 564.37
Commission	163 952	14 159 053.30 1	32 175.97 1	1 992 016.00	16 183 245.27
Court of Justice	2 542	221 582.74	543.52	30 885.00	253 011.26
Economic and Social Committee	2 951	249 966.41	489.42	35 855.00	286 310.83
Court of Auditors	4 958	468 792.40	214.02	60 240.00	529 246.42
То	tal 228 700	19 507 072.57	43 518.88	2 778 705.00	22 329 296.45

Including 336 pages in connection with the revenue and expenditure accounts of the European Foundation for the Improvement of Living and Working Conditions, Dublin, and the European Centre for the Development of Vocational Training, Berlin, totalling 28 991.56 ECU (OJ L 32/82)

C. INVOICING

Tables 2 to 5 provide a breakdown of the invoicing of the various services provided by the 'Official Journal' department to the institutions. The total cost of the Official Journal itself was 22 329 296.45 ECU (21 656 299.03 ECU in 1981), covering printing costs, transport costs and the cost of Office services. It should be noted that the cost per page shows an increase of only 4.8% over 1981. Table 3 shows the breakdown of indexes between 1981 monthly and annual tables and 1982 monthly tables. This work has been invoiced in advance; settlement will not take place until 1983. The same applies to the remainder of the indexes for July to December 1982.

Table 3 Invoicing of costs of indexes to the Official Journal

Institutions		Monthly indexes 1981 (January-December)			Annual indexes 1981		Monthly indexes 1982			Total			Grand total
institutions	Pages	Printing costs	Cost of Office services ¹	Pages	Printing costs	Cost of Office services ¹	Pages	Printing costs	Cost of Office services ²	Pages	Printing costs	Cost of Office services ²	ECU
Parliament	951	68 672.77	23 024	520	30 944.22	12 589	526	47 941.37	23 780	1 997	147 558.36	59 393	206 951.36
Council	1 184	85 497.96	28 665	648	38 561.26	15 688	223	20 324.95	10 082	2 055	144 384.17	54 435	198 819.17
Commission	6 584	475 438.00	159 399	3 602	214 348.25	87 204	1 994	181 739.70	90 149	12 180	871 525.95	336 752	1 208 277.95
Court of Justice	117	8 448.70	2 832	64	3 808.52	1 550	48	4 374.88	2 170	229	16 632.10	6 552	23 184.10
Economic and Social Committee	125	9 026.39	3 026	69	4 106.06	1 671	28	2 552.01	1 266	222	15 684.46	5 963	21 647.46
Court of Auditors	9	649.90	218	5	297.54	121	9	820.29	407	23	1 767.73	746	2 513.7
Total	8 970	647 733.72	217 164	4 908	292 065.85	118 823	2 828	257 753.20	127 854	16 7 0 6	1 197 552.77	463 841	1 661 393.7

¹ 1981 rate. ² 1982 rate.

Table 4 Invoicing of the cost of production of the Register of current Community legal instruments

Institution	Seco	ond edition	Thii	rd edition	Setting an costs (2nd and		Total	
mstitution	Pages	Cost of Office services (ECU)	Pages	Cost of Office services (ECU)	BFR	ECU	ECU	
Parliament	533	12 296	503	13 898	1 164 259	25 891	52 085	
Council	1 297	29 922	1 225	33 847	2 833 031	63 001	126 770	
Commission	2 451	56 545	2 315	63 964	5 355 592	119 098	239 607	
Court of Justice	71	1 638	67	1 851	155 234	3 452	6 941	
Economic and Social Committee	44	1 015	42	1 160	97 022	2 158	4 333	
Court of Auditors	44	1 015	42	1 160	97 022	2 158	4 333	
Total	4 440	102 431 ¹	4 194	115 880 ²	9 702 160	215 758³	434 069	

¹⁹⁸¹ rate.

Table 5 Costs incurred in the computerization of the Official Journal S series (ECU)

Institution	Analysis and programming	Data base TED ¹	Total ²
Parliament	6 006.73	_	6 006.73
Council	5 559.41	_	5 559.41
Commission	72 804.41	167 500.22	240 304.63
Court of Justice	456.94	_	456.94
Economic and Social Committee	495.02	_	495.02
Court of Auditors	418.86	_	418.86
Total	85 741.37	167 500.22	253 241.59

Tenders Electronic Daily.

¹⁹⁸² rate.
1 ECU BFR 44.9679 (February 1983 rate). ³ 1 ECU

The cost of Office services relating to this work are those of the 'New Developments' section, and are included in the total for the section shown in Table 12.

PUBLICATIONS OTHER THAN THE OFFICIAL JOURNAL

A. OUTPUT

Output of publications other than the Official Journal may be summarized as follows:

- the number of texts increased by 5.1% from 1956 in 1981 to 2056 in 1982;
- the number of proof-read pages was 147 556, compared with 155 421 in 1981, a fall of 5.1% (see Figure 2);
- the number of non-proof-read pages was 74 083, compared with 97 884 in 1981, a fall of 24.3% (see Figure 2).

This falling-off in production was the result of the general economic situation and the budgetary restrictions resulting from it. However, since the number of works published increased, it must be concluded that the author departments have made efforts to abridge their texts and thus produce less expensive publications. Fabrication work was not affected since it depends mainly on the number of publications.

B. BREAKDOWN OF OUTPUT

It should first be noted that while the number of both proof-read and non-proof-read pages declined, the extent of the decline varied widely from one institution to another (see Table 6), the sharpest being that for the European Parliament (-31%). It should be noted that in the case of the Commission fabrication of a number of publications was halted for a final revision of the texts. In all probability those publications will be brought into account in 1983.

•	prod	of-read pages	non-proof-read pages
 Parliament 		- 12 691	- 1 10 6
- Council	,	+ 4813	- 8646
Commission	-	- 2 791	— 12 357
 Court of Justice 		- 1 498	+ 32
 Economic and Social Committee 		+ 134	_ 89
Court of Auditors		+ 439	<u> </u>
	-		
	-	- 11 594	– 23 357

Interestingly also, the number of pages published is falling for every language except Greek (see Table 6).

C. BULLETIN OF THE EUROPEAN COMMUNITIES

Data processing is playing an increasing role in the processes of publication, both in its by-now conventional form and in text processing. A new experiment was carried out with success in 1982, linking author departments, the printer and the Publications Office in an integrated production sequence of text processing, on-screen preparation and proof-reading and photocomposition from the magnetic tape thus produced.

This demonstrated that significant savings in costs and time can be achieved. The experience acquired will be used in future designs of publication fabrication circuits.

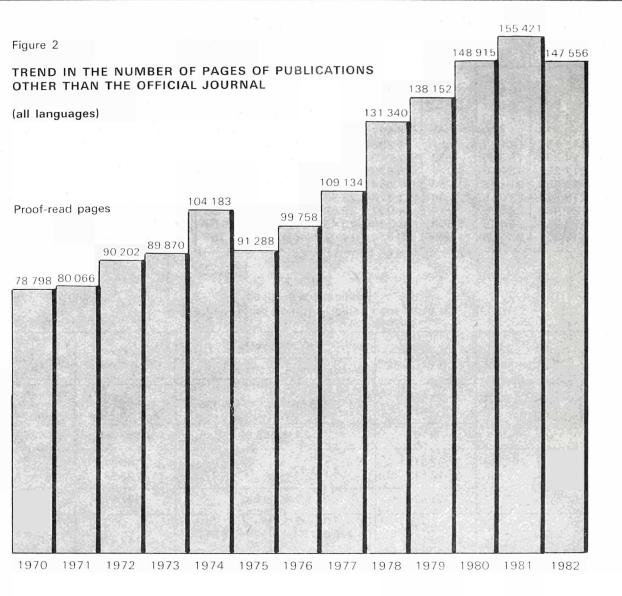
D. CATALOGUE OF PUBLICATIONS

The bibliographic data bank was used for the first time to draw up a specific catalogue, the cumulative catalogue of scientific and technical publications, 1968 to 1979.

The annual cumulative catalogue (1981) was published in March 1982. The cost of data processing and composition was 14 966.86 ECU. The catalogues were printed in the Office's own workshops.

E. COST OF PUBLICATIONS

The total cost of publications was 12 445 364.10 ECU (compared with 12 961 104.83 ECU in 1981). The breakdown is given in Table 7 on page 18. Costs incurred as a result of producing budget documents are shown in Table 8 on page 19.



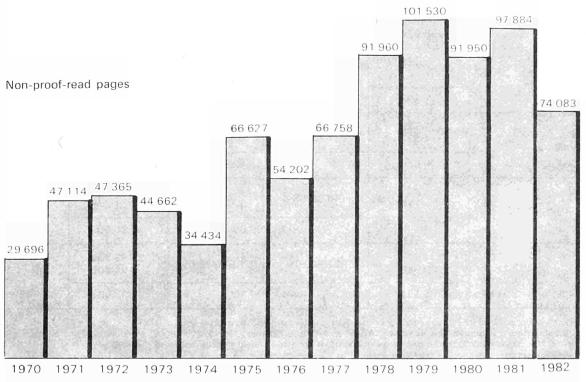


Table 6 Number of proof-read pages/language

Year	DA	DE	GR	EN	FR	IT	NL	ES	GA	PT	RU
1970		18 700		4 727	21 059	15 955	16 725	1 632			
1971		19 012		4 428	19 726	17 195	17 405	2 300			
1972	1 504	20 551		11 299	21 529	16 689	16 430	2 200	1		•
1973	4 118	18 793		11 098	18 084	16 740	17 781	1 752	1 504		
1974	10 776	21 883		18 637	20 394	14 726	15 283	1 980			
1975	12 653	14 589		19 206	15 247	13 634	13 635	1 698	2		
1976	14 689	15 850	32	17 910	16 986	16 191	16 168	1 188	ļ	48	
1977	17 232	18 098		18 629	19 072	17 069	17 086	1 384]		
1978	19 589	21 673	56	24 054	22 528	20 452	21 119	1 845		24	
1979	18 824	23 256	84	23 676	23 966	22 481	22 206	2 127	1 320	52	
1980	21 450	25 990	614	24 067	25 896	24 048	23 731	2 6 1 4		48	79
1981	22 754	24 109	6 506	27 329	25 481	23 240	23 164	1 713	1	831	
1982	19 354	23 989	14 569	20 614	24 427	21 265	20 757	2 181		263	:

Table 7 Publications invoiced a) proof-read pages - b) non-proof-read pages

			Printing	costs	Cost of	T
Institution		Pages	Outside printers	PO workshops	Office services	Total (ECU)
Parliament	a) b)	29 966 815	2 110 975.55	5 328	555 8 69 2 119	
		30 781	2 116 3	303.55	557 988	2 674 291.55
Council	a) b)	8 915 ¹ 12 514	129 591.97	167 102	165 373 32 537	
	Ī	21 429 ·	296 6	693.97	197 910	494 603.97
Commission	a) b)	60 577 ² 55 184	4 378 887.57	1 518 817	1 123 703 ¹ 143 478	
	•	115 761	5 897 704.57		1 267 181	7 164 885.57
Court of Justice	a) b)	27 299 2 627	1 014 229.98	256 086	506 397 6 830	
	İ	29 926	1 270 3	315.98	513 227	1 783 542.98
Economic and Social	a) b)	726 67	22 220.97	22 220.97 1 677		
Committee	Ť	793	23 8	23 897.97		37 538.97
Court of Auditors	a) b)	2 379 1 637	35 505.42	26 712	44 131 4 256	
		4 016	62 2	17.42	48 387	1 10 604.42
Cedefop-Berlin*	a) b)	1 811 734	144 393.64		33 594 1 909	
•	Ţ	2 545	1443	93.64	35 503³	179 896.64
	a) b)	131 673 73 578	7 835 805.10	1 975 722	2 442 534 191 303	
Total		205 251 4	9 811 5	9 811 527.10		12 445 364.10

To this total must be added 6 867 pages relating to the draft budget for 1983 (see Table 8).

Including 666 proof-read pages for the European University Institute, Florence, for which the cost of Office services is invoiced to the Commission. 6 804 pages relating to the peliminary draft budget for 1983 should also be added to this total.

The cost of Office services relating to Cedefop is invoiced to the Commission.

2 212 proof-read pages and 505 non-proof-read pages invoiced to the Publications Office should be added to this total.

European Centre for the Development of Vocational Training, Berlin.

Table 8 Invoices of costs of production of budgetary documents of the European Communities

(ECU)

Institution	Supple- mentary pro- gramming	Separately printed 1982 Estimates 1983	Budget 1982 OJ L 31/82	Preliminary draft budget 1983 ²	Draft budget 1983 ³	Cost of Office services	Total
Parliament		30 060.81	316 494.981	9 551.67		_	356 107.46
Council					377 803.52	78 336.00	456 139.52
Commission	82 984.31			522 830.24		78 336.00	684 150.55
Court of Justice		-		21 844.87		_	21 844.87
Economic and Social Committee						-	-
Court of Auditors	:			15 824.47		_	15 824.47
Total	82 984.31	30 060.81	316 494.98 ¹	570 051.25	377 803.52	156 672.00	1 534 066.87

Amount included in Table 2.
 6 804 pages in all languages.
 6 867 pages in all languages.

.

CHAPTER II

GENERAL SALES POLICY AND THE RESULTS OBTAINED, BREAKDOWN OF SALES REVENUE BY INSTITUTION

GENERAL SALES POLICY AND THE RESULTS OBTAINED, BREAKDOWN OF SALES REVENUE BY INSTITUTION

A. ORGANIZATION

During 1982 the Office continued the reorganization of its sales activities begun in 1981.

1. Sales network

The negotiations already started with a potential agent in Japan were concluded successfully and the agent has now started selling Community publications. He has made considerable efforts and the early results are promising.

As anticipated, the Office has also opened negotiations with a potential agent in the United States and with another in Australia and New Zealand. The Office hopes to conclude agreements with these agents by mid-1983.

The Office will then have a sales network covering every market whose economic importance justifies our presence.

The Office has also taken the necessary steps to replace its Swiss and Italian sales agents with more effective firms.

Finally, the Office has been concentrating on perfecting a computer-based stock management system for its agents, which will be completed during the first half of 1983; it will considerably simplify accounting procedures and allow convenient and permanent monitoring of sales and stocks.

The usual meeting between the Office and the heads of sales offices was held in Luxembourg in 1982.

2. Management

Development of the sales network, with a corresponding decentralization of promotional work, and rationalization of invoicing within the Office led to a reduction of 26.6% in the number of invoices dispatched.

3. Data banks

The Office is at present responsible for the commercial management of the following data banks:

- CRONOS (Eurostat),
- COMEXT (Eurostat),
- TED (supplement to the Official Journal).

The TED data base will be launched fully in April 1983. The system has, however, already been demonstrated (particularly at the Frankfurt Book Fair), and a certain amount of publicity has already been undertaken. The project appears already to have aroused considerable interest amongst the public, with approximately 150 spontaneous requests for information and 50 requests for trial access to the base.

B. SALES PROMOTION

The 'Sales Promotion' section continued its activities in the fields of exhibitions, mailing lists, advertisements, etc.

The policy of acquiring new mailing lists for publicity material was continued, and close collaboration with originating departments and ordering departments strengthened.

The Office again produced the monthly catalogue, the annual catalogue and the mini-catalogue, where necessary in cooperation with other departments.

C. COPYRIGHT

In 1982 the Office received 35 requests for copyright concessions, including 8 requests for translations (mainly into Japanese), 2 requests to photocopy, 18 requests for authorization of partial reproduction and 7 requests for authorization of full reproduction.

During the year the Office also entered a number of joint publication agreements, in close cooperation with the author departments concerned.

D. SALES RESULTS

1. Official Journal

Table 9 shows the trends in subscriptions to series L + C and S of the Official Journal. Series L + C showed a decrease of 5.06% over 1981. This percentage is identical to that recorded for upward and downward fluctuations over previous years.

The significant fall in sales of series S (35.18%) resulted mainly from the expiry of an agreement under which the Centre Français du Commerce Extérieur received a large number (1 600) of supplements.

It must be expected that a number of S series subscriptions will lapse over the coming months as subscriptions to the TED data base are taken up.

2. Other publications

Table 10 shows the trends in subscriptions to other publications. The most significant decrease is in those relating to agricultural statistics. It should, however, be remembered that this series has been greatly reorganized and no strict comparison can be made with previous years.

Publications relating to economic and industrial information have on the other hand shown an increase in sales, in some cases of significant proportions. These positive results must be attributed both to the economic situation and to the more dynamic approach to the market of the national sales offices.

Taken as a whole, periodicals sales have shown a slight improvement over the previous year.

3. Separate works

In 1982 the Office put 484 new titles on sale, broken down as follows:

_	Commission — DG IX		86
_ ^	Commission – SOEC		31
_	Commission — DG XIII		345
		Total	462
_	Parliament		14
_	Council		7
	Florence University Institute		1

Examination of the sales results reveals that the following publications were particularly successful:1

Commission:

 Map of the European Community 	20 200 copies
 Basic statistics of the Community 	3 526 "
 General Report 	3 013 "
 Student handbook 	2 4 9 8
 Constructing EINECS 	1 915 "
 The Community Legal Order (European perspectives) 	1 529 "

These figures are derived from invoicing statistics and can therefore be taken as no more than a guide. For most of the publications concerned, further sales — in some cases in large numbers — have been effected by Sales Offices but at 31 December 1982 had not been accounted for or, therefore, invoiced.

The Customs Union and the EEC (European perspectives)Changing Europe (European perspectives)	1 360 copies 1 066 "
Parliament: — Europe today	577 "
All institutions: — Treaties — Treaties (abridged edition)	1 029 " 1 111 "

E. SALES REVENUE

Gross sales turnover amounted to 3 141 039.92 ECU (compared with 3 080 633.93 ECU in 1981).

The net payments received totalled 2 015 240.98 ECU: the breakdown by institution was as follows:

_	Parliament	175 654.64 ECU
	Council	142 559.45 ECU
_	Commission	1 585 429.70 ECU
_	Court of Justice	80 358.40 ECU
_	Economic and Social Committee	11 587.93 ECU
_	Court of Auditors	11 604.10 ECU
_	Cedefop ¹	7 397.06 ECU
_	Dublin Foundation ²	649.70 ECU

1.000.000	Series	L + C	Series S					
Language	1981	1982	1981	1982				
DA DE EN FR IT NL GR	414 1 602 2 190 2 990 3 288 1 089 345	434 1 533 1 890 2 908 3 110 1 118 322	111 503 1189 2092 353 447 98	108 489 1 232 411 331 458 78				
Total	11 918	11 315	4 793	3 107				
	- 5.	06%	-35	.18%				

¹ European Centre for the Development of Vocational Training, Berlin.

² European Foundation for the Improvement of Living and Working Conditions, Dublin.

Table 10

Trends in subscriptions to publications other than the Official Journal

Title	1981	1982	<u>+</u> %
. PARLIAMENT			
- Debates	262	320	+ 22.14
— Working documents	190	205	+ 7.89
- VVOIKING GOODINGING	100	200	1 7.00
Total	452	525	+ 16.15
COMMISSION			
- Bulletin	2 981	2 733	- 8.32
 Economic surveys 	225	251	+ 11.56
- Iron and steel	295	288	- 2.37
 Vocational training 			
information bulletin	433	532	+ 22.86
 European Economy 	1 486	1 575	+ 5.99
 European Economy — 			
Supplement A	1 2 7 5	1 316	+ 3.22
 European Economy — 			
Supplement B	1 247	1 277	+ 2.41
 European Economy — 			
Supplement C	1 2 27	1 244	+ 1.39
- Euro-abstracts	231	255	+ 10.39
 Industrial short-term trends 	162	241	+ 48.77
 Monthly coal bulletin 	475	584	+ 22.95
Monthly hydrocarbons bulletin	458	569	+ 24.24
 Monthly electrical energy bulletin 	456	557	+ 22.15
- Quarterly iron and steel bulletin	326	331	+ 1.53
 Monthly iron and steel bulletin 	242	325	+ 34.30
 Monthly bulletin of external 			
trade statistics	412	464	+ 12.62
 Eurostatistics 	878	915	+ 4.21
 Agricultural statistics 	646	468	– 27.55
 Hourly wages 	98	131	+ 33.67
 Miscellaneous publications 	648	617	- 4.78
Total	14 201	14 673	+ 3.32
COURT OF JUSTICE			
Report of Cases before the Court	1 529	1 426	- 6.74
Grand total	16 182	16 624	+ 2.73

CHAPTER III

ACTIVITIES OF THE INTERNAL SERVICES OF THE PUBLICATIONS OFFICE

Accounts office

General and technical services



ACCOUNTS OFFICE

A. BUDGET MANAGEMENT

Total Office expenditure rose from $14\ 622\ 643.96\ ECU$ in $1981\ to\ 15\ 404\ 794.69$ in $1983\ -$ an increase of 5.35%.

The rate of utilization of the Office's budget appropriations, including amounts carried forward, was 88.63% in the case of expenditure under Title 1,1100.19% in the case of Title 2 and 92.86% of the total appropriations made available to the Office.

Expenditure under Title 1 (expenditure on staff) rose from 8 897 344.67 ECU in 1981 to 9 309 374.12 ECU — an increase of 4.74%.

Expenditure under Title 2 (operating expenditure, excluding investment expenditure) rose from 5 266 680.17 ECU in 1981 to 5 636 382.69 ECU - an increase of 7.02%.

Investment expenditure (excluding the purchase of paper and franking coupons) totalled 449 037.88 ECU in 1982, against 458 619.12 ECU in 1981.

Postal and delivery charges rose from 2 793 787.31 ECU in 1981 to 3 144 958.21 ECU in 1982 — an increase of 12.57%. These charges represented 51.68% of all expenditure under Title 2.

Table 11 shows trends in the Office's expenditure between 1981 and 1982 and gives a breakdown of expenditure at 31 December 1982.

B. OPERATING RESULTS

1. Breakdown of the Office's expenditure for 1982

Table 12 provides a breakdown by department of the Office's expenditure in 1982.

Table 13 shows the true cost of the services performed and the value of the invoices issued by the Office's various departments. It should be noted that in 1982, for the first time, the figures for *pro forma* invoicing to the institutions included the cost of fabrication of the preliminary draft and draft computerized budget documents.

The costs invoiced under these various headings were equivalent to 81.04% of the Office's budgetary resources.

2. Sales account

The trading results are shown in Tables 14 and 15.

The assets side of the balance sheet as at 31 December 1982 shows:

- the Office's financial resources, amounting to 1 271 691.44 ECU, compared with 1 453 868.28 ECU in 1981;
- a total of 718 644.55 ECU due from customers, compared with 698 412.87 ECU in 1981.

The items entered under liabilities represent:

- payments into the suspense account, totalling 17 534.97 ECU (31 925.43 ECU in 1981);
- 1 043 980.89 ECU income outstanding at 31.12.1982, compared with 757 776.33 ECU at the end of 1981;
- 848 656.70 ECU revenue payable to the institutions.

Profit and loss account:

The debit side of the profit and loss account shows that general overheads amounted to 1 002.77 ECU, representing 32% of total turnover in the year under review (25% in 1981).

The credit side of the profit and loss account shows a 2% increase in gross sales revenue in 1982 compared with the preceding year.

¹ This over-expenditure results from a transfer of 164 000 ECU from Title 1 to Title 2 to supplement item 2310 'postal and delivery charges'

3. Allocation of sales revenue

Table 16 shows the breakdown of total revenue by type of publication and the allocation of sales revenue to the institutions. Total revenue for the year amounted to 2 015 240.98 ECU, a fall of 13.6% compared with the preceding year (2 331 328.43 ECU).

The Official Journal alone represents a total of 1 046 789.99 ECU (BFR 47 441 255), compared with 1 472 147.81 ECU (BFR 60 954 869) in 1981.

Table 11

Budget expenditure of the Publications Office in 1982 Comparison with expenditure in 1981

(ECU)

				<u> </u>					(ECU
			A	PPROPRIATIONS 1	982	E	XPENDITURES 19	982	1981
Art.	Item	Heading	Initial appropriations	Transfers	Final appropriations	Expenditure at 31.12.1982	Amounts carried forward	Total expenditure	Total expenditure
	<u> </u>		1	2	3	4	5	6	7
110		Basic salaries Family atlowances	6 176 900 665 900	(-) 573 300	5 603 600 665 900	5 344 863.78		5 344 863.78	5 055 490.27
1	1102	Expatriation and foreign residence allowances Secretarial allowances	780 800		780 800	553 063.17 662 832.79		553 063.17 662 832.79	533 370.39 633 125.58
	' ' '		50 000	(+) 1000	51 000	50 52 7.56		50 527.56	49 525 .73
111	1110	Total Article 110 Auxiliary staff	7 673 600	(+) 44 300	7 101 300	6 611 287.30 84 263.53		6 611 287.30 84 263.53	6 271 511.97
1	1112	Local staff	950 000		950 000	830 220.74		830 220.74	758 026.58
		Total Article 111	990 000	(+) 44 300	1 034 300	914 484.27		914 484.27	780 298.76
113		Insurance against sickness Insurance against accidents and occupational diseases	185 300		185 300	160 289.66		160 289.66	151 547.08
		Total Article 113	41 400 226 700	<u> </u>	41 400	35 790.77		35 790.77	33 851.68
114	1140	Birth and death grants	1 900	(+) 1000	226 700	196 080.43		196 080.43	185 398.76
'''	1141	Annual leave travel expenses Fixed local travel allowances Special allowances provided for by Art. 70	62 800 900	(+) 1 000 (+) 23 000	2 900 85 800 900	2 462.67 76 170.02 807.69		2 462.67 76 170.02 807.69	
	i	of the Financial Regulation Other allowances	_		-			-	
		Total Article 114	65 600	(+) 24 000	89 600	79 440.38		79 440.38	66 608.04
115 116		Overtime Weightings	70 000 p.m.	(+) 140 000	70 000 140 000	48 204.15 125 561.71		48 204.15 125 561.71	62 189.64 119 290.71
117		Freelance proof-readers Other services	750 000 20 000	(+) 300 000	1 050 000 20 000	901 365.13 7 390.47	148 634.87 2 609.53	1 050 000.00 10 000.00	
		Total Article 117	770 000	(+) 300 000	1 070 000	908 755.60	151 244.40	1 060 000.00	
119		Appropriations to cover any adjustments to remunerations	377 700	(-) 100 000	277 700	-	-	_	_
		TOTAL CHAPTER 11	10 173 600	(-) 164 000	10 009 600	8 883 813.84	151 244.40	9 035 058.24	8 533 676.79
121	1211	Travel expenses due to officials (including their families) Installation, resettlement and	6 700		6 700	2 176.44	2 823.56	5 000.00	1 500.00
123		transfer allowances Staff removal expenses	30 000		30 000	29 958.18	41.82	30 000.00	
124	1240	Temporary daily subsistence allowances Provisional appropriations to cover any	25 000 32 000	Ì	25 000 32 000	8 393.90 18 935.76	3 300.19 6 064.24	11 694.09 25 000.00	
123	1250	adjustments to the remuneration and allowances of officials and other staff	800		800		_		-
		TOTAL CHAPTER 12	94 500		94 500	59 464.28	12 229.81	71 694.09	108 311.56
130	1301	Mission expenses, duty travel expenses and other associated expenditure	180 000		180 000	134 046.00	16 954.00	151 000.00	190 000.00
		TOTAL CHAPTER 13	180 000		180 000	134 046.00	16 954.00	151 000.00	190 000.00
140	1400	Restaurants, mess and canteens	7 500		7 500	1 619.71	4 902.38	6 522.C9	4 733.05
		TOTAL CHAPTER 14	7 500		7 500	1 619.71	4 902.38	6 522.09	4 733.05
151	1510	Language courses	25 000		25 000	3 157.33	18 142.37	21 299.70	26 834.31
		TOTAL CHAPTER 15	25 000		25 000	3 157.33	18 142.37	21 299.70	26 834.31
161 162		Social contacts between staff Other social expenditure	4 800 29 000		4 800 29 000	4 800.00 28 999.98	- 0.02	4 800.00 29 000.00	4 791.03 28 997.93
		TOTAL CHAPTER 16	33 800		33 800	33 799.98	-	33 799.98	33 788.96
		TOTAL - Title 1	10 5 1 4 4 0 0	() 164 000	10 350 400	9 115 901.14	203 472.98	9 319 374.12	8 897 344.67
200	2000 2001	Rent Deposits	1 160 000 p.m.	() 190 000 -	970 000	959 714.38 -		959 714.38	1 009 582.39
		Total Article 200	1 160 000	(-) 190 000	970 000	959 714.38		959 714.38	1 009 582.39
201 202		Insurance Water, gas, electricity and heating	10 000 180 000	(+) 50 000	10 000 230 000	3 780.14 208 072.53	667.05 21 917.66	4 447.19 229 990.19	4 445.75 201 988.79
203 204		Cleaning and maintenance Fitting-out and repartitioning of buildings	160 000 20 000	() 25 000 () 12 000	135 000 8 000	107 253.09	26 62 2.90 7 03 4.04	133 875.99	137 850.15
205 206		Security and surveillance of buildings Acquisition of immovable property	72 000	(-) 13 000	59 000	52 240.37	4 712.39	7 782.76 56 952.76	3 264.16 56 016.01
207 208		Construction of buildings Other expenditure preliminary to the		-		-	-		-
209		acquisition of real property or to the construction of buildings	30 000	=-	30 000	4 2 3 6 . 5 6	25 763.44	30 000.00	-
209		Other expenditure TOTAL CHAPTER 20	9 800	() 190,000	9 800	369.14	4 905.31	5 274.45	5 796.34
210		Operations at the Computer Centre	1 641 800	() 190 000	1 451 800	1 336 414.93	31 622.79	1 428 037.72	1 418 943.59
213		Computer operations Analysis and programming	29 000 228 000	(-) 13 000	162 000 29 000 228 000	87 643.36 6 637.00 145 222.94	15 802.39 5 863.00 81 700.42	103 445.75 12 500.00 226 923.36	112 371.00 22 499.68 199 220.53
		TOTAL CHAPTER 21	432 000	(-) 13 000	419 000	239 503.30	103 365.81	342 869.11	334 091.21
		to carry forward	1 507 200		1 427 200	1 359 140.55	54 006.70	1 413 147.25	1 292 912.44

			APE	PROPRIATIONS 19	982	EX	EXPENDITURES 1982					
Art.	Item	Heading	Initial appropriations	Transfers	Final appropriations	Expenditure at 31.12.1982	Amounts carried forward	Total expenditure	Total expenditure			
A11.	1.6.,,	Treating	1	2	3	4	5	6	7			
		Carried forward	1 507 200		1 427 200	1 359 140.55	54 006.70	1 413 147.25	1 292 912.44			
220		Office machinery — initial equipment	21 000	_	21 000	6 371.63	14 012.44	20 384.07	14 493.05			
	2200 2201 2202	 replacements 	8 500	_	8 500	-	7 905.24	7 905.24	5 917.10			
		hiremaintenance	p.m. 19 000	_	p.m. 19 000	18 869.69	98.16	18 967.85	13 005.83			
		Total Article 220	48 500	_	48 500	25 241.32	22 015.84	47 257.16	38 415.98			
221	2210 2211	Furniture — initial equipment — replacements	50 000 5 000	() 15 000 -	35 000 5 000	19 518.99	15 450.49 -	34 969.48 -	53 845.13 2 702.17			
		— hire — maintenance	p.m. 4 000	_	p.m. 4 000		_	_				
		Total Article 221	59 000	() 15 000	44 000	19 518.99	15 450.49	34 969.48	56 547.30			
222	2220 2221 2222 2223	replacementshire	115 000 17 000 52 000 78 000	() 77 000 -	38 000 17 000 52 000 78 000	10 167.57 13 526.75 42 655.46 53 233.16	23 300.83 - 2 960.37 6 957.69	33 468.40 13 526.75 45 615.83 60 190.85	61 769.27 3 019.78 46 085.85 67 070.79			
	2223			77,000			33 2 18.89	152 801.83	177 945.69			
223		Total Article 222 Transport equipment	262 000	(-) 77 000	185 000	119 582.94	33 2 10.09	152 001.83	177 343.09			
223	2230 2231 2232	initial equipment replacements	p.m. 10 000 p.m.	(-) 1 500 -	p.m. 8 500 p.m.	- 8 4 1 4 . 8 3 -		8 414.83 	5 281.09			
		— maintenance	11 000	(+) 1 500	12 500	12 093.25	367.29	12 460.54	9 135.20			
		Total Article 223	21 000		21 000	20 508.08	367.29	20 875.37	14 416.29			
225	2251	Documentation Library expenses, purchases of books Special library equipment	2 200 p.m.		2 200 p.m.	2 076.73	123.26	2 199.99	1 998.15			
	2253 2254	Subscriptions to newspapers and periodicals Subscriptions to news agencies Binding and upkeep of library books Subscriptions to on-line data services	1 100 500 10 000 -	- - - -	1 100 500 10 000 -	1 097.79 412.55 5 524.89	2.21 4 317.84 	1 100.00 412.55 9 842.73	798.04 374.41 1 946.12			
		Total Article 225	13 800		13 800	9 111.96	4 443.31	13 555.27	5 116.72			
		TOTAL CHAPTER 22	404 300	(-) 92 000	312 300	193 963.29	75 495.82	269 459.11	287 441.98			
230		Paper and office supplies	640 000	(+) 105	745 000	651 168.76	93 724.33	744 893.09	739 768.42			
231	2310	Postage on correspondence and delivery charges	2 800 000	(+) 345 000	3 145 000	3 029 721.37	115 236.84	3 144 958.21	2 793 787.31			
	2311	Telephone, telegraph, telex, television	80 000	(+) 9000	89 000	77 410.07	11 388.04	88 798.11	82 863.46			
		Total Article 231	2 880 000	(+) 354 000	3 234 000	3 107 131.44	126 624.88	3 233 756.32	2 876 650.77			
235	2351 2352 2353	Other administrative expenditure Miscellaneous insurance Uniforms and working clothes Sundry costs of internal meetings Department removals Other administrative expenditure	800 4 000 2 000 17 000 1 200	(+) 2 000 (-) 2 000	800 6 000 2 000 15 000 1 200	5 442.48 1 076.39 12 096.94 92.26	342.86 23.61 2 903.06	5 785.34 1 100.00 15 000.00 92.26	4 809.99 1 000.00 15 761.66 125.28			
		Total Article 235	25 000	-	25 000	18 708.07	3 269.53	21 977.60	21 696.93			
		TOTAL CHAPTER 23	3 545 000	(+) 459 000	4 004 000	3 777 008.77	223 618.54	4 000 627.01	3 638 116.12			
240	2401	Entertainment and representation expenses	2 000	-	2 000	699.86	_	699.86	737.02			
250		Formal meetings and meetings in general	14 000	-	14 000	11 848.17	4.54	11 852.71	17 413.64			
260		Limited consultations, studies and surveys	p.m.	-	p.m.			_				
271	2719	Publicity and promotion of publications	35 000	-	35 000	13 440.61	18 434.44	31 875.05	28 555.73			
		TOTAL - TITLE 2	6 074 100	(+) 164 000	6 238 100	5 572 87 8.43	512 542.14	6 085 420.57	5 725 299.29			
		TOTAL - TITLE 1	10 514 400	() 164 000	10 350 400	9 115 901.14	203 472.98	9 319 374.12	8 897 344 67			
		GRAND TOTAL	165 588 500	-	16 588 500	14 688 779.57	716 015.12	15 404 794.69	14 622 643.96			

Table 12
Real cost of services in 1982

				C	Costs					Administrative and	technical services					Official Journal			Sales and accounts		
		Expenditure for the	Purchases Investments	Non-	· · · · · · · · · · · · · · · · · · ·	Management Planning		Techn. and	General and technical services								1	Publications			
		financial year		chargeable	Chargeable	Dispatching	Staff	Adm. Section	Staff	New developments	Micromation	Workshops	Dispatching	General Services	Staff	Production Inv. to tender	Indexes Register		Staff	Sales	Accounts
1100	Basic salaries	5 344 863.78									. 5										
1101	Family allowances	553 063.17													1						•
1102	Expatriation and foreign residence allowances	662 832.79							ŀ			-			į						
1103	Secretarial allowances	50 527.56					-											.			
1130	Insurance against sickness	160 289.66			į		'									1					
1131	Insurance against accidents and occupational diseases	35 790.77								,	. •		·								
1140	Birth and death grants	2 462.67						ı													
1141	Annual leave travel expenses	76 170.02						1							·		!				
1144	Fixed local travel allowances	807.69			***************************************							:									
1150	Overtime	48 204.15									*	-]				
1160	Weightings	125 561.71								,											
1211	Travel expenses due to officials (including their families)	5 000.00		Ì			·						=								
1221	Installations, resettlement and transfer allowances	30 000.00					-	-													
1231	Removal expenses	11 694.09			i				-					·							
1240	Temporary daily subsistence allowances	25 000.00				!															
	Sub-total	7 132 268.06			7 132 268.06	389 294.51	96 391.28	483 270.45	72 546.13	262 457.67	93 069.64	947 310.27	232 749.81	286 838 .75	172 819.56	1 232 794.65	241 121.83	1 659 587.00	30 505.88	644 503.02	287 007.61
1301	Mission expenses	151 000.00			151 000.00	2 567.00	2 869.00	6 191.00	1 661.00	2 718.00	302.00	906.00		6 040.00	302.00	24 160.00		93 620.00		9 060.00	604.00
1110	Auxiliary staff	84 263.53			84 263.53			2 800.00					 				32 000.00	3 213.00	46 250.53		
1112	Local staff	830 220.74			830 220.74							354 213.99	310 372.64	143 284.62			22 349.49				
1171	Freelance proof-readers	1 050 000.00			1 050 000.00			-								718 298.18		331 701.82			
1172	Other services and work sent out for translation and typing	10 000.00	·		10 000.00			-		2 040.26			-	2 000.08						5 959.66	
1400	Restaurants, mess and canteens	6 522.09	-		6 522.09	6 522.09									-		•				
1510	Language courses, retraining, further training and staff information	21 299.70			21 299.70	1 420.00	815.97		2 036.17	9 343.68		4 408.04	-					3 275.84			
1610	Social contacts between staff	4 800.00		4 800.00																	
1620	Other social expenditure	29 000.00		29 000.00	,																
	TOTAL TITLE 1	9 319 374.12		33 800.00	9 285 574.12	399 803.60	100 076.25	492 261.45	76 243.30	276 559.61	93 371.64	1 306 838.30	543 122.45	438 163.45	173 121.56	1 975 252.83	295 471.32	2 091 397.66	76 756.41	659 522.68	287 611.61

S. Orton

				Cos	sts			•		Administrative and	technical services	·				Official Journal		, , , , , , , , , , , , , , , , , , ,		Sales and Accounts	Landing many
		Expenditure for the	Purchases Investments	Non-		Management Planning		Techn. and Adm.			General and te	chnical services				<u> </u>		Publications	: 		; <u>'</u>
-		financial year	HACSUMENTS	chargeable	Chargeable	Dispatching	Staff	Section	Staff	New developments	Micromation	Workshops	Dispatching	General Services	Staff	Production Inv. to tender	Indexes Register		Staff	Sales	Accounts
200 200 200 200 200 200	Insurance Water, gas, electricity and heating Cleaning and maintenance Fitting-out and repartitioning of buildings Security and surveillance of buildings	959 714.38 4 447.19 229 990.19 133 875.99 7 782.76 56 952.76														-			and the second s	The second secon	
20	real property or to the construction of buildings	30 000.00 5 274.45																			
	Sub-total Sub-total	1 428 037.72	·	222 684.83	1 205 352.89	49 261.35	11 338.53	79 369.77		11 338.55	11 338.55	293 857.14	239 360.66	29 061.38		192 755.16	28 346.35	175 568.61		62 817.63	20 939.21
210	The state of the s	103 445.75	103 445.75	i	12.500.00		W. Drag	er Erannya at					-	_						0.050.00	2.050.00
21:		12 500.00 226 923.36	226 923.36		12.500.00															6 250.00	6 250.00
220	00 Office machinery — initial equipment	20 384.07 7 905.24	20 384.07 7 905.24										-								
220	- maintenance	18 967.85 34 969.48	34 969.48		18 967.85	948.39	2 845.18		e dise				-	-	5 927.45			5 334.71	3 912.12		
22	1 - replacements													• .			1		争力 人		
222	1	33 468.40	33 468.40											,		-			-		
22:		13 526.75 45 615.83	13 526.75		45 615.83	33 519.87							-		12 095.96			;	, .		
222	3 – maintenance	60 190.85 8 414.83	8 414.83		60 190.85						and the second	36 114.51	24 076,34				-		}		
22!	- maintenance Ulibrary expenses, purchase of books	12 460.54 2 199.9 9			12 460.54 2 199.99	2 199.99							12 460.54	7							
22		1 100.00 412.55			1 100.00 412.55	1 100.00 412.55								T)							
22!	8 8 8 8 8 8 9 9 9 9 9 9 9 9 9 9 9 9 9 9	9 842.73			9 842.73										5 905.63					3 937.10	
23 23	O Postal charges	744 893.09 3 144 958.21	281 065.51 93 705.02	106 195.66)	463 827:58 2 945 057.53	1 995.00 19 991.37	399.00	3 391.50	399.00	30 041.24	24 063.44	221 456.27	154 948.80 2 816 570.89		1 197.00	6 982.50	2 394.00	9 376.50	399.00	4 788.00 108 495.27	1 996.33
23 23	Miscellaneous insurance	88 798.11			88 798.11	4 852.30	970.46	8 248.91	970.46	1 455.69	1 940.42			3 396.61	2 911.38	17 954.01	5 822.76	22 805.81	970.46	11 645.52	4 853.32
	2 Sundry costs of internal meetings	5 785.34 1 100.00			5 785.34 1 100.00	1 100.00						2 078.72	1 385.81	2 320.81							·
23!	9 Other administrative expenses	15 000.00 92.26			15 000.00 92.26	92.26							15 000.00							-	
240		699.86 11 852.71 31 875.05	er jahri sija i Historia		699.86 11 852.71 31 875.05	699.86		egadar egli duktrige e			n tigat Visit				·					11 852.71	
21	TOTAL TITLE 2	6 085 420.57	823 808.41	328 880.49	4 932 731.67	116 172.94	15 553.17	91 010.18	1 369.46	42 835.48	37 342.41	553 506.64	3 263 803.04	34 778.80	28 037.42	217 691.67	36 563.11	213 085.63	5 281.58	31 875.05 241 661.28	34 038.86
	TOTAL TITLE 1 TOTAL TITLES 1 AND 2	9 319 374.12	823 808.41	33 800.00 362 680.49	9 285 574.12		100 076.25 115 629.42	492 261.45 583 271.63	76 243.30 77 612.76	276 559.61 319 395.09	93 371.64 130 714.05	1 306 838.30 1 860 344.94	543 122.45 3 806 925.49	438 163.45 472 942.25	173 121.56 201 158.98	1 975 252.83 2 192 944.50	295 471.32 332 034.43	2 091 397.66	76 756.41 82 037.99	659 522.68 901 183.96	287 611.61 321 650.47
	DEPRECIATION	190 703.00			190 703.00						15 894.00	127 869.00	46 940.00		201 100.00	2 102 0 11.00		2001100.20		301 103.30	321 030.47
	r 📔 💮 r r r r r r r r r r r r r r r r r r	15 595 497.69	823 808.41	362 680.49	14 409 008.79	515 976.54	115 629.42	583 271.63	77 612.76	319 395.09	146 608.05	1 988 213.94	3 853 865.49	472 942.25	201 158.98	2 192 944.50	332 034.43	2 304 483.29	82 037.99	901 183.96	321 650.47
	andra (1991) i serimar a la Alba Sasa		v.		Vigoropa j	<u> </u>	128 994.13			 →					128 994.13			128 994.14 -	128 994.14		-
							244 623.55 -	61 155.89	261 080.42	•					330 153.11 -	250 916.36	→ 79 236.75		211 022 12		
									201 000.42	52 216.08	52 216.08	→ 52 216.08 →	► 52 216.09 -	→ 52 216.09					211 032.13	147 722.49	► 63 309.64
5 S								57 597.87		16 940.55	13 552.44	- 16 940.55		525 158.34		118 583.85	→ 40 657.32 -	145 688.73		81 314.64	→ 33 882.39
							-	11 169.13		11 169.13 🔫	11 169.13	- 11 169.13 4	- 11 169.14	<		42 775.40	- 13 070.26 →	- 55 845.68 J		251 305.50 [']	418 842.50
								713 194.52		399 720.85	223 545.70	2 068 539.70	3 917 250.72			2 605 220.11	464 998.76	2 635 011.84		1 381 526.59	

Table 13 Comparative analysis of true cost of services and invoices issued by the various sectors

(ECU)

Sector	Cost of services	Services invoiced	Services charged to the budget	Comparison invoices	
1. Technical and Administrative Section Workshops Dispatching Micromation New developments	713 194.52 2 068 539.70 3 917 250.72 223 545.70 399 720.85	831 936 1 975 722 3 828 907 250 848 304 640	- - - -	118 841.48 - - 27 302.30 -	92 817.70 88 343.72 - 95 080.85
2. Official Journal Budget Indexes Register	2 605 220.11 . 464 998.76	2 778 705 156 6721 2 935 377 463 841 218 311 682 152	_ _	330 156.89 217 153.24	<u>-</u> -
3. Publications4. Sales	2 635 011.84 1 381 526.59	2 633 837	- 1 381 526.59	_	1 174.84 –
Total	14 409 008.79	13 443 419	1 381 526.59	693 353.91	277 417.11

Table 14 Balance at 31 December 1982

ASSETS							LIABILITIES
H	15	982	1981	114	15	982	, 1981
Heading	BFR	ECU ¹	ECU ²	Heading	BFR	ECU 1	ECU ²
CURRENT ASSETS Clients Sundry debtors	32 569 474 2 288	718 644.55 50.48	698 412.87 40.45	SHORT-TERM LIABILITIES Prepayments and part-payments Suspense accounts Accrued liabilities (National Bank	1 44 9 143 794 697	31 975.30 17 534.97	39 656.54 31 925.43
BANKS Banque Internationale Lux. Time Deposit No 8-109/6003/250	53 399 254	1 178 253.07	1 324 456.50	of Greece, Athens - Current Account No 48025518) (DR 3 306 265)	_	48 238.61	74 793.18
Banque Internationale Lux. Current Account No 8-109/6003/200	1 070 180	23 613.49	29 710.16	INCOME OWED PAYABLE TO THE INSTITUTIONS AT 31 DECEMBER 1982	47 313 945	1 043 980.89	757 776.33
National Bank of Greece, Athens - Current Account No 48025518 - (DR 3 306 265)	_	48 238.61	74 793.18	Sub-total NET BALANCE OF SALES	49 557 785	1 141 729.77	904 151.48
Post Cheque Account Lux. Current Account No 19190-81	978 305	21 586.27	24 908.44	REVENUE PAYABLE TO THE INSTITUTIONS	38 461 716	848 656.70	1 248 170.12
Total	88 019 501	1 990 386.47	2 152 321.60	Total	88 019 501	1 990 386.47	2 152 321.60

 $^{^1}$ The conversion rates used are BFR 45.3207 and DR 68.5398 $=\,1$ ECU. 2 The conversion rates used are BFR 41.4054 and DR 61.8110 $=\,1$ ECU.

Table 15
Profit and loss account at 31 December 1982

DEBIT							CREDIT		
Headin -	1982 1981		1981		1982 1981		19	982	1981
Heading	BFR	ECU ¹	ECU ²	Heading	BFR	ECU '	ECU ²		
Rebates	44 933 353	991 453.20	774 017.88	Revenue receivable at 1.1. for					
Bank charges	2 2 1 8	48.94	38.69	the account of the institutions	31 376 032	692 311.28	613 119.62		
Insolvent debtors	489 175	10 793.63	5 080.18	Gross sales revenue	142 354 128	3 141 039.92	3 080 633.93		
Sundry expenses	_	_	33.81	Interest received	6 671 490	147 206.24	124 210.56		
Income owed payable				Miscellaneous revenue	88 228	1 946.75	5 256.03		
to the institutions				Recovery of sales costs	1 545 932	34 110.95	16 645.53		
at 31 December 1982	47 313 945	1 043 980.90	757 776.33	Exchange differences	2 035 013	44 902.51	28 409.65		
New balance of sales revenue payable to the institutions	91 332 132	2 015 240.98	2 331 328.43						
Total	184 070 823	4 061 517.65	3 868 275.32	Total	184 070 823	4 061 517.65	3 868 275.32		
Total The conversion rate used is BFR 45.32 The conversion rate used is BFR 41.40	07 = 1 ECU.	4 061 517.65	3 868 275.32	Total	184 070 823	4 061 517.65	3 868 275.3		

Table 16 Breakdown of sales revenue to 31 December 1982

		Income payable t	o the Commission	Total ne	et income
Institution	Income payable to the institutions	1.1.1982	31.12.1982 (—)	Amount in BFR	Amount in ECU ¹
PARLIAMENT — Publications — Official Journal — Treaties	1 297 993 6 515 662 147 136	_ _ _ _	_ _ _	7 960 791	175 654.64
COUNCIL — Publications — Official Journal — Treaties — Secondary Legislation in Greek	292 476 5 125 556 150 422 892 440		 	6 460 894	142 559.45
COMMISSION — Publications — Official Journal — Treaties — Secondary Legislation in Greek	36 777 073 ² 34 129 237 423 041 480 545	42 888 	_ _ _	71 852 784	1 585 429.70
COURT OF JUSTICE — Publications — Official Journal — Treaties	3 046 768 580 400 14 731	_ _ _ _	_ _ _ _	3 641 899	80 358.40
ECONOMIC AND SOCIAL COMMITTEE - Official Journal - Treaties	515 569 9 604		_ _ _	525 173	11 587.93
COURT OF AUDITORS — Official Journal — Treaties	518 297 7 609	_	_	525 906	11 604.10
CEDEFOP — Publications — Official Journal	308 151 27 089	_		335 240	7 397.06
DUBLIN FOUNDATION — Official Journal	29 445	_	_	29 445	649.70
Total	91 289 244 ³	42 888	_	91 332 132	2 015 240.98

 $^{^1}$ The conversion rate used is BFR 45.3207 = 1 ECU. 2 Including BFR 38.976 relative to the European University Institute, Florence. 3 Including BFR 47.441.255 (1.046.789.99 ECU) for the Official Journal.

GENERAL AND TECHNICAL SERVICES

A. WORKSHOPS

1. Production

Generally the output of the Office's workshops remained steady during the year under review (see Table 17). In particular output showed:

- a fall in printing (-5%) and trimming (-13%) and
- an increase in composition (18%) and photo work (5%).

The composition unit could further enhance its output if originating departments submitted manuscripts by the agreed deadlines, which was not always achieved satisfactorily.

Fabrication of a number of works had to be held up for texts to be revised. It will only be possible to take these services into account in next year's accounts.

The Office's efforts to ensure that originating departments keep to deadlines will have to be maintained.

2. Invoicing

The total value of the invoices issued for printing and reprints of publications proper, together with forms, slips, etc., for use by the various departments was 1 975 722 ECU (1 900 936 ECU in 1981), comprising 1 673 595 ECU for labour and 302 127 ECU for materials. The breakdown of this total by institution is given in Table 20, page 40.

Table 17
Theoretical capacity and actual performance in 1982

Durat sties wit	Theoretical ca	pacity in 1982	Actual performance in 1982		
Production unit -	Quantity	Value in ECU	Quantity	Value in ECU	
Composition	19 040 h ¹	553 245	14 346 h	416 896	
Photo	10 080 h	327 810	11 172 h	363 313	
Printing	19 680 h	512 658	17 365 h	452 366	
Trimming	27 680 h	594 154	20 541 h	441 020	
Total	76 480 h	1 987 867 ²	63 424 h	1 673 595	

¹ Theoretical quantity based on the number of work stations taken into account for the calculation of labour costs.
² Real cost of the sector: 2 068 539.70 ECU.

Table 18

Production unit	1981	1982	%
Composition Photo Printing Trimming	12 178 h 10 666 h 18 266 h 23 729 h	14 346 h 11 172 h 17 365 h 20 541 h	+ 17.80 + 4.74 - 4.93 - 13.44
Total	64 839 h	63 424 h	- 2.18

Comparison of hours of work invoiced

Table 19
Comparison of print runs (printing and trimming)

Year	A1	A2	А3	A 4	Total	Total expressed in A4 format
1981	13 551 288	4 119 840	6 568 968	573 816	24 813 912	138 601 416
1982	10 577 496	3 052 320	4 047 216	98 448	17 775 480	105 022 128

Table 20 Breakdown by institution of the total invoices issued by the Office

(ECU)

Institution	Composition	Photo	Printing	Trimming	Materials	Total
Parliament	1 005	475	1 490	1 335	1 023	5 328
Council	2 691	2 2 408	49 404	74 145	18 454	167 102
Commission	408 628	249 321	340 538	275 155	245 175	1 518 817 1
Court of Justice	3 347	83 052	53 460	81 787	34 4 40	256 086
Economic and Social						
Committee	71	522	600	223	261	1 677
Court of Auditors	1 154	7 535	6 874	8 375	2 774	26 712
Total	416 896	363 313	452 366	441 020	302 127	1 975 722

¹ Including 666 pages for the European University Institute, Florence.

B. DISPATCHING

Dispatching remained at practically the same level as in 1981, with a slight falling off (- 3.24%) in batch dispatching and a substantial increase (+ 47.68%) for individual orders (see Table 21).

The computerized management of mailing lists is dealt with separately on page 48.

The amount invoiced to the institutions under the heading of dispatching costs was 3 828 907 ECU (3 155 736 ECU in 1981), including 2 520 000 ECU for postage charges. Table 22, page 44, shows the breakdown of dispatching costs by institution.

C. STOCK AND STORAGE FACILITIES

See page 48.

D. MICROGRAPHIC SECTOR

The amount of duplicating work in the section is declining notably (-27.55%) as a result of the reduction in the need to reprint old editions of the Official Journal. No alternative use could be found for the resources thus released during the year under review, but for 1983 they will be used for the production of COM-final documents. Quality control and distribution work remained at approximately the same level (respectively -5.78% and -4.88% — see Table 23).

E. THE PUBLICATIONS OFFICE BUILDING

Construction of the shell of the extension to the present building has begun and is continuing without difficulty.

Table 21

Trends in the volume of dissemination operations

Dispatching operations	1981	1982	± %
Number of individual orders executed	15 500	22 891	+ 47.68
Number of copies of the Official Journal distributed on the basis of annual subscriptions Number of copies of the Official Journal distributed on the	11 188 603	10 532 249	- 5.87
basis of individual orders Other publications distributed on the basis of annual subscrip-	638 783	595 901	- 6.71
tions and individual orders 'New issues' notices and circulars	5 776 020 758 140	5 480 946 1 268 215	- 5.11 + 67.28
Number of copies of 'Secondary Legislation' in Greek distributed	125 135	_	_
Total	18 486 681	17 887 311	- 3.24
Dispatching of forms relating to the social security of migrant workers	284 000	40 530	- 85.73

Table 22
Allocation of dispatching costs

Institution -		rnal, Indexes Register	Publica	ations	Imprest account	Total	
institution -	Pages	Invoices ECU	Net sales revenue BFR	Invoices ECU	Invoices ECU	ECU	
Parliament	33 841	401 693	1 445 129	25 591	_	427 284	
Council	28 066	333 144	1 335 338	23 646		356 790	
Commission	180 898	2 147 259	38 031 698	673 472	36 225	2 856 956	
Court of Justice Economic and	2 909	34 530	3 061 499	54 213	-	88 7 43	
Social Committee	3 2 5 9	38 684	9 604	170	_	38 8 54	
Court of Auditors	5 0 6 7	60 145	7 609	135	_	60 280	
Total	254 040	3 015 455	43 890 877	777 227	36 225	3 828 907	

F. NEW DEVELOPMENTS SECTION

The effect of new technologies on the graphics industries is becoming increasingly marked. The Office has made significant progress with the projects begun in 1981 and has started investigating further projects, particularly in the field of publishing. Work in computer-based management was hindered by the Commission's decision to change its computer equipment.

With a view to improving coordination, and so as to take account of the medium-term need to maintain a uniform catalogue and index of all Community publications, in December the team responsible for the Index to the Official Journal and the Register of current Community legal instruments joined the 'New Developments' section, which was given the new title of 'New Technologies'.

New technology in the publishing field

- Video transmission of the Supplement to the Official Journal

The TED (Tenders Electronic Daily) data base was officially inaugurated on 7 October at a demonstration at the Frankfurt Book Fair, since when firms have had access from 8.30 a.m. each day to the public works and supplies contracts published that day in the Supplement.

Table 23
Breakdown of work done by the 'micromation' sector

Publication		umber of microfic opied from maste		Number o	f microfiches dis	spatched	Numbe	er of microfiches	viewed
	1981	1982	± %	1981	1982	± %	1981	1982	± %
 Officiał Journal Other publications (Debates of the European Parliament, catalogue, EINECS publications, etc.) 	511 411 55 503	384 228 26 474	- 24.87 - 52.30	915 796	871 118	- 4.88	4 916 fiches = 393 280 pages DIN A4	4 632 fiches = 370 560 pages DIN A4	- 5.78
Total	566 914	410 702	- 27.55	915 796	871 118	- 4.88	4 916	4 632	- 5.78

Table 24
Invoicing of costs of 'micromation' section

(ECU)

Institution	Work carried out by outside contractors	Work carried out in-house	Total
Parliament	9 178.62	33 107	42 285.62
Council	9 595.84	34 622	44 217.84
Commission	48 535.46	175 097	223 632.46
Court of Justice	903.96	3 2 6 6	4 169.96
Economic and		[
Social Committee	973.49	3 502	4 475.49
Court of Auditors	347.67	1 254	1 601.67
Total	69 535.04 1	250 848	320 383.04
Total of invoices received	in 1982, broken down using 1	981 OJ ratios.	

TED is certainly a world beater inasmuch as it covers all seven Community languages, but more important it is one of the few daily publications, if not the first, to appear entirely in electronic form.

Work is in hand to extend TED's coverage to public works and supplies contracts from other countries (e.g. the USA, Japan, etc.) and to include information on the complex regulations covering this field.

Computerized editorial system at the Publications Office

Drawing up the specification for the installation of an editorial system has been a complex and delicate task.

The aim of this operation was to equip the Office with a system accepting electronic manuscripts of diverse origins, enabling office staff to carry out their tasks of editing, proof-reading and layout, and offering the possibility of electronic transmission of the texts to the printers for composition and printing.

The first publication to use the editorial system will still be the Supplement to the Official Journal.

Standard format for the exchange of composed texts by telematics

The standard text exchange format is already being used with two printers and has allowed substantial savings to be achieved in the publication of the Methodological Index to the Official Journal.

Most of the texts in Series L of the Official Journal are now stored in this format.

Work is continuing on extending the format to include exchange of indexes.

Indexing.

The first step has now been made in implementing new indexing concepts for the Official Journal and other publications. The prototype French version of the multilingual thesaurus EUROVOC has now been produced.

This prototype is being considered by experts from various departments. The technical system for translation has also been devised.

A number of departments have expressed an interest in using EUROVOC to solve their own indexing and classification problems.

COM-final documents

A study was made of microfilming and hard-copy production of COM-final documents. The study resulted in guidelines for production and distribution of these documents on the basis of subscriptions from the public, the operational phase of which will begin in 1983.

Automated distribution

The Commission decided in April that in view of its general proposals for distributed data processing it should abandon use of mini computers of the type used by the Office and replace them with a more flexible range of small and medium-power computers. Since the two types of equipment are not compatible this decision had far-reaching effects on current projects which in the best of events will be held up by at least a year. The Office's efforts were directed mainly towards maintaining existing applications and improving them in order to meet the most urgent needs.

The SAGAP-1 system¹ (automated mailing lists) continues to be used at the Commission's Computer Centre for free distribution.

Since the Commission has abandoned further development of SAGAP the Office has been obliged to manage paid subscriptions on its own computer. The application has been in operation since September and enabled subscription renewals to be handled without problems.

The SAGAP-2 project (commercial management functions) has been held up as a result of the proposed change in hardware. The stock management system is operational but not all functions are available because of a shortage of computer resources.

Preparatory work on SAGAP-2 using the new hardware has led to the Commission publishing an invitation to tender for a software package offering the SAGAP-2 functions.

If the timetable proposed to the Commission by the Office is maintained, SAGAP-2 will be fully operational on the new hardware by the end of 1983.

Automated office equipment

Word processing

The Office's word-processing capacity was not increased during 1982: despite the heavy rate of use and the pressing demands of user departments it appeared more appropriate to wait for decisions relating to the editorial system and the management system, and to consider use of the system at length before publishing a further invitation to tender.

- Integrated planning

The software package for planning and monitoring the Office's publishing activities has been extended to cover the financial management of printing contracts. A first version of the software is now being used. A second version including certain features requested by users will be ready in February 1983.

Computerized presentation of estimates

The functional and organic analysis of this project has been completed. An invitation to tender has been issued for the software and the implementation of the system. The theoretical results of the functional analysis were taken into account in the renewal of printing contracts, which in turn led to feedback allowing improvements in the system's specifications.

- Production management in the Office's own workshops

This application is only partially operational — input of data relating to production and planning, and the output of various lists relating to work in progress; programmes remain to be prepared, particularly relating to the automatic production of invoices to be sent to the institutions.

Stock management (sales offices)

Because the development of SAGAP-2 was stopped, a temporary stock management system for the Office's sales offices has been implemented on the word-processing system.

¹ Système automatisé de gestion d'addresses et de publications (SAGAP).

CHAPTER IV

THE PRINTING MARKET AND THE GEOGRAPHICAL SPREAD OF CONTRACTS WITH OUTSIDE FIRMS



THE PRINTING MARKET AND THE GEOGRAPHICAL SPREAD OF CONTRACTS WITH OUTSIDE FIRMS

A major effort to seek new suppliers throughout the European Community was made during 1982, by means of an advertising campaign in the press and a series of conferences organized in each Member State with the aid of the EUROGRAPH professional organization.

312 new firms came forward and after selection 140 were entered in the computer register of suppliers, which selects automatically the firms which are technically qualified for a particular contract according to its characteristics.

At the same time a new type of invitation to tender was drawn up which can be processed by computer.

Achieving these two aims enabled the Office to publish an invitation to tender for the renewal of general contracts, in which 470 firms were invited to participate. The reply rate of 47.23% was quite remarkable in view of the scale of the operation.

As anticipated, the new general contracts will be available early in 1983.

It should be noted that the volume of work performed by the service (see Table 25) has not diminished as a result of the new development described above and that in particular 25 invitations to tender were published resulting in the conclusion of 21 new contracts, compared with 13 and 10 respectively in 1981.

In addition, 109 requests for additional payments were dealt with and credit notes totalling 17 703 ECU were obtained as a result of monitoring invoicing.

Table 25

Volume of work done by the Technical and Administrative Section

Work done	1981	1982
Estimates Invoices Invitations to tender New contracts Reports to the ACPC Order forms	516 1 296 13 10 18 680	572 1 184 25 21 12 736
		Į.

CHAPTER V

STAFF OF THE OFFICE AND PERSONNEL QUESTIONS

STAFF OF THE OFFICE AND PERSONNEL QUESTIONS

A. WORKFORCE

The Publications Office was granted four additional posts under the 1982 budget (one A6, two B3 and one B4). In addition, in accordance with the decisions taken in 1980 regarding the exchange of promotion possibilities between staff of the Commission and of the Publications Office, a number of exchanges were made good, particularly in grades A6 and BT3, with corresponding losses in grades A7 and BT4.

These raised the number of posts on the establishment plan from 284 in 1981 to 288 in 1982 (see Table 26).

At 31 December 1982, 238 officials and temporary staff were employed at the Office.

As in 1981, most vacant posts were in category B since in the absence of reserve lists the Office was not able to fill its vacancies for proof-readers. A number of difficulties delayed publication of the proof-readers' competition; the results of the two forthcoming competitions, relating respectively to categories B and C, should be available during the second half of 1983.

B. AUXILIARY STAFF

Appropriations amounting to 40 000 ECU were made available in the budget for the engagement of auxiliary staff. Although the Office had recourse to only a very small number of staff on auxiliary contract, the modest appropriations had to be supplemented during the year by a transfer which increased the total appropriations to 84 300 ECU.

C. LOCAL STAFF

The appropriations provided for the employment of local staff totalled 950 000 ECU; 56 local staff were employed.

At 31 December 1982 the Office employed 54 local staff; the procedures for filling the two vacant posts – one in offset and the other in assembly – had run up against a shortage of applicants in these specializations.

Table 27 provides an overview of the administrative procedures relating to the recruitment and promotion of the staff of the Publications Office.

D. FREELANCE PROOF-READERS

-- Budget appropriations 1982 to cover remuneration, insurance, costs of home proof-reading, travel expenses, subsistence allowances and mission expenses

750 000 ECU

Transferred appropriations

300 000 ECU

Total resources and expenditure at 31.12.1982

1 050 000 ECU

 Including insurance paid to Lloyds (employers' and employees' contributions)

523 566 BFR

The index of the cost of living in Luxembourg was applied to the remuneration of freelance proof-readers and the daily rates of payment were raised by 8% at the beginning of the year under review.

E. VOCATIONAL TRAINING

Table 28 provides a breakdown of the number of officials registered for the various training courses. An increasing number of courses and seminars relate to data processing, and this trend is likely to continue in years to come.

F. MANAGEMENT/STAFF CONSULTATIONS

On 13 April 1983 the trade union representatives met the representatives of the Office's Management Committee, the chair being taken by the Committee Chairman-in-Office, Sir Norman Price.

The Director described the main features of the year under review and outlined the short and medium-term outlook as far as the Community's publishing activities were concerned. The following matters were then discussed.

1. Effect of new printing technology at the Office

At the request of the Chairman the Director outlined broadly the computerization projects under way at the Publications Office as they affected both management and publishing. Every one of them aimed at maintaining the role played by the Office as an intermediary between author departments in the institutions and the printers and readers of the publications, by adapting that role to the demands of technological development. The most important project currently under way was the installation of an editorial system which would allow the Office to receive and process electronic 'manuscripts' and to pass them to any outside printer who agreed to bring his photocomposition equipment into line with certain specifications.

During the wide exchange of views which followed, the trade union representatives generally accepted the considerations which had led the Office to embark on this course of action. They drew attention, however, to the consequences which such innovations could have on working conditions, training needs and even on employment.

The management showed that it was well aware of the various problems and that staff questions were borne in mind in each of the projects.

In conclusion, the trade union representatives stressed the importance of good staff information.

Those present agreed that the Office should send to the staff organizations a document setting out the repercussions of new technology on the structure and operation of the Office.

2. Establishment of local staff

Referring to the management/staff consultation of the previous year, the trade union representatives referred again to their concern that the Office had obtained practically no changes of job description which would allow the establishment of local staff who had been successful in internal competitions.

The representatives of the Management Committee stressed first of all that their arguments before the Council had always been aimed at obtaining new established posts, which had allowed staff to be appointed without a corresponding loss of local staff posts. However, a gap had widened between the Office and the Commission, and the Management Committee had therefore decided to concentrate demands in the 1984 budget on upgrading of posts with a view to enhancing career prospects.

The Director recalled the particular situation which obtained with regard to night dispatching of the Official Journal. The trade union representatives took note of this and also obtained further details relating to the deployment of local staff to this task and replacing of external staff: three external staff replaced in 1982; five new local staff posts obtained and three external staff replaced in 1983; five further local staff posts requested for 1984.

3. Freelance proof-readers

Although the trade union representatives maintained their opposition to the admission of university graduates to competitions for proof-readers, they reiterated their wish to see the current competitions take place quickly.

The Director confirmed that the two competitions were under way and that the Office hoped to fill the vacant posts as soon as the list of successful candidates became available. The Director also confirmed that the Office hoped after the competition to implement the code of good conduct previously envisaged. The Office would in fact always need to have freelances on whom they could call when the normal workload was exceeded, and it would remain essential that the Office was able to cope with the priorities set by the institutions.

The code of good conduct provided for the gradual dispensing with freelance proof-readers who had not been successful in the competition, who would then take their place in a rota system. The Director confirmed his desire that the staff representatives should participate in the selection of candidates in this category.

4. Buildings

The trade union representatives asked to be sent the file of plans for the extension to the Euroffice building, which had already been transmitted to the Staff Committee on 28 September 1982.

Table 26
Establishment plan 1982

Category + grades	Number of permanent posts	
A1 A2 A3 A4 A5 A6 A7 A8	- 1 1 2 2 2 6 3	
Total	15	
B1 B2 B3 B4 B5	20 39 49 ² 23 ³ 21	
Total	152	
C1 C2 C3 C4 C5	14 32 31 20 7	
Total	104	
D1 D2 D3 D4	6 5 4 2	
Grand total	288	

¹ The post of Director of the Office for Official Publications of the European Communities is held by an official in grade A1 on a personal basis.

² Including three posts for senior technical assistants.

³ Including one secretarial assistant post and one technical assistant post.

Table 27 Administrative procedures

	Officials	Number
	Probationers appointed following open competition internal competition	6 2
b)	Transfers — to the Office — to the Commission	3 5
c)	Promotions — within career	24
d)	 to another career to another category following a competition Transfers 	12 —
e)	to the Officeto another institutionDepartures	1 1
e	 secondment (extension) invalidity leave on personal grounds retirement resignation 	2 5 1 1 2
	Temporary staff	
a) b) c)	Recruitment Renewal of contract Establishment	1 1 1
	Auxiliary staff	
a) b) c) d)	Recruitment Renewal of contract Establishment Departure	1 4 1 2
	Local staff	
a) b) c) d)	Recruitment Promotion at the same employment level to a different employment level Establishment Leave on personal grounds	12 5 1 2
e)	Resignation	2

Table 28

Number of staff registered for courses and vocational training

Type of activity	Duration	Number registered
. Language courses		
- Community languages 1982/1983	3 hrs/week	68
- Community languages Jan-June 1983	3 hrs/week	2
- Spanish course	3 hrs/week	6
Portuguese course	3 hrs/week	1
Seminars and courses of general interest		
 Seminar for newly-appointed officials 	4 days	16
 Course: 'Persuasive speaking', Luxembourg 	3 days	1
 Course: 'Précis writing', Luxembourg 	3 days	3
 Course: 'Minute writing', Luxembourg 	3 days	2
 Firefighting refresher course, Luxembourg 	1 day	1
 Seminar: 'Introduction to data processing', Luxembourg 	1 day	2
 Course for secretaries, Luxembourg 	2 days	2
Seminars and technical courses		
 Seminar: 'Electronic Composition — Where now?' London 	1 day	1
Seminar: 'Techniques et méthodes d'impression', Paris	5 days	4
 Seminar: 'La photocomposition; de la machine intégrée 	ļ	į
au système informatique', Paris	, 5 days	2
 Seminar: 'Update 82 — a review of pre-press 		
and electronic imaging trends', London	2 days	1
 'Sixth International Online Information meeting', London 	4 days	1
 Seminar: 'Update — word processing for printers and 		
publishers', Leatherhead	2 days	2
 Seminar: 'Software maintenance methodologies', Berlin 	3 days	1
 Course: 'Word processing — particular applications', Bruxelles 	3 days	2
 Seminar: 'Electronic Law 82', Brighton 	4 days	1
 Conference: 'La réforme du Droit Constitutionnel 		
Belge', Bruxelles	1 day	2
 Seminar: 'Introduction to teleinformatics', Luxembourg 	2 days	1
 Course: 'Use and interpretation of data and 	,	
tabulated material', Luxembourg	12 days	5
- Symposium: 'EURIPA 82', London	2 days	1
 Seminar: 'Videotex and the press', Luxembourg 	1 day	2
 Seminar: 'James Martin journée de synthèse', Paris 	1 day	2
 Seminar: 'Bildschirmtext für Daten- und Textkommunikation', Düsseldorf 	3 days	1
Seminar: 'Local networks', Paris	3 days	i
 Seminar: 'Méthodes et langages de spécification', Paris 	2 days	i
Course: 'New word-processing technologies', Wuppertal	3 days	1 1
Course: 'Word processing', Luxembourg	3 days	18
Special study leave		
 Examinations: Labour applications of Social Sciences, University of Metz 	5.5 days	1
 Visit to graphic arts equipment exhibition, Düsseldorf 	2 days	8
Miscellaneous		
Visit to graphic arts equipment exhibition, Düsseldorf	5 days	15
Total		178 1

CHAPTER VI

REPORT ON THE APPLICATION OF THE CURRENT PROVISIONS RELATING TO MEDIUM AND LONG-TERM TRANSLATIONS



REPORT ON THE APPLICATION OF THE CURRENT PROVISIONS RELATING TO MEDIUM AND LONG-TERM TRANSLATIONS

Table 29 shows the translation work done in 1981 on behalf of the Office and institutions under the agreement between the Commission of the European Communities and the Office for Official Publications of the European Communities concerning the attachment to the Office of the Medium and Long-Term Translation Service.

A. WORK DONE FOR THE EUROPEAN PARLIAMENT

(a) Reports of proceedings

In 1982 the MLTTS was responsible for a portion of the translation (1 day of debates) for each part-session of the European Parliament.

The translation of these proceedings by the MLTTS represented approximately 500 standard typed pages for each part-session. The total for 1982 includes the figures for December 1981; those for December of the year under review will be included in the returns for 1983.

The workload in the various target languages varies with the number of speeches in the other languages. When a language is little used in the debates, almost the entire proceedings will need to be translated into that language.

The deadlines for this translation work vary between 15 and 20 days. The delays in the translation of the proceedings into Greek were considerably less than those during 1981.

In 1982 the MLTTS translated 31 523 pages, compared with 40 009 in 1981- a decrease of almost 21.21%. The decrease is explained partly by the Parliament's new working procedure, which has resulted in a reduction in speaking time, and consequently in the length of the verbatim report of proceedings; partly also by the fact that the MLTTS was not required to translate the report of one day of the special part-session held.

(b) Indexes of names

The number of pages translated fell from 4 272 in 1981 to 725. The indexes consist of brief extracts of the speeches made by Members of the European Parliament in the course of debates, and are arranged in the alphabetical order of the Members' names.

B. WORK DONE FOR THE COUNCIL

The 29th Review of the Council's work ran to 425 pages, which were translated into all the official languages — i.e. a total of 2 550 pages. The reduction in this figure is the result of more succinct drafting of the Review.

C. WORK DONE FOR THE PUBLICATIONS OFFICE

(a) Invitations to tender

Table 29 shows the number of pages of invitations to tender for public works and supply contracts, including type B notices published pursuant to the Agreement on government procurement concluded under GATT.

In 1982 translations of invitations to tender for public works contracts accounted for 32.46% of the total number of pages translated under the agreement concerning the MLTTS (compared with 33% in 1981). These translations arrived at the rate of 16 documents of 1.3 pages per day, representing 21 pages for translation into six target languages, i.e. a total of 126 pages/day. The time allowed for translation of invitations to tender is 2 working days. There have been considerable changes in the workload in comparison with 1981. The fall is attributable to the increasing degree of comformity in the drafting of notices: in the past those from France, Greece and Italy were considerably longer.

It should be noted that although the number of texts translated from Greek remains modest (22), the task of translation from that language has been fraught with problems, particularly in the realm of technical terminology; the number of translators able to translate Greek originals remains very limited.

It is worth pointing out that the three types of notices of invitation to tender accounted for 49.78% of the overall volume of work done by the MLTTS for the Publications Office, compared with 46.40% in 1981. The total number of pages decreased, however, from 44 732 in 1981 to 37 421 in 1982.

(b) Other translation work

Under the 'miscellaneous' heading (2 952 pages in 1982) are included the invitations to tender for printing work issued by the Publications Office (108 pages). The remainder consists of various documents relating to the Office's activities in respect of which the Office requested a translation.

D. GENERAL OBSERVATIONS

Deadlines for translation work were generally met and some translations were even delivered with time to spare.

There has been some improvement in meeting the deadlines for translations into Greek. The improvement has been more the result of greater familiarity with the work amongst translators than of any increase in the number of Greek translators, who still remain below complement.


The problem was compounded by the fact that the Greek section still has no translators with a sound knowledge of Danish or Dutch. Texts in these two languages can only be translated indirectly into Greek, via an English, French or German translation.

No insuperable problems were encountered in cooperation between the Office and the institutions, and the situation can in fact be regarded as excellent. The organization of half-yearly meetings of the heads of the various departments concerned, under the chairmanship of the Director of the Publications Office, greatly facilitated the solution of certain practical problems that came to light, e.g. with regard to the transmission of documents sent out by the Office, the Parliament or other institutions.

Despite the shortage of typists, the typing of fair copies of the various texts destined for printing has not given cause for complaint. But the execution of this work must be speeded up by the more generalized introduction of memory typewriters and word-processing equipment not only in the typing pools but also amongst the translators. The latter will have to get used to these new tools of the trade, which will involve a major change in their working methods.

Table 29
List of work done by the MLTTS (number of pages)

Work done		1980	1981	1982
Parliament				
 Reports of proceedings of Parliament's debates 		25 815	40 009	31 523
 Indexes of names 		3 406	4 272	725
- Europe today		978	1 138	_
 Miscellaneous 			_	
Council				
- Review of the Council's work		3 315	4 742	2 550
Economic and Social Committee				
 Rules of procedure 		150	_	_
Publications Office				
 Notices of invitation to tender for public works contracts 		25 716	31 835	24 403
 Notices of invitation to tender for public supply contracts Notices of invitation to tender published pursuant to the 		6 550	6 375	7 356
Agreement on government procurement under GATT		_	6 522	5 662
Annual Management Report		315	146	295
- Miscellaneous		1 186	1 367	2 657
, 	Total	67 431	96 406	75 171





Catalogue number: FY-37-83-247-EN-C